Information and Advice on World Stockmarkets from Securities Research Company's . .

International Investor

Issue No. 133

www.stockmarket.co.nz

January 8, 2007

Inside International Investor

EXERCISE Scottish Oriental Small Coy warrants .. 3

International, United States, United Kingdom, Europe and Germany

Founder: James R Cornell (B.Com.)

World Stockmarket Forecasts

Stockmarket	One-Year Forecast	Fundamental Indicators	Technical Indicators	Monetary Indicators	Economic Indicators	<u>Historical</u> 3 mths	Performanc 6 mths	<u>e (in US\$)_</u> 12 mths	Share Index
Australia	68%	Bullish	Bullish	Neutral	Bullish	+12.5%	+15.0%	+21.6%	5,549.80
Austria	49%	Bearish	Bullish	Neutral	Bearish	+12.3%	+19.3%	+25.4%	4,421.55
Belgium	60%	Bearish	Bullish	Neutral	Neutral	+10.6%	+21.2%	+28.6%	4,381.56
Canada	48%	Neutral	Neutral	Neutral	Neutral	+2.3%	+2.4%	+6.5%	12,477.97
Canada Denmark	53%	Bearish	Bullish	Neutral	Bearish	+12.6%	+22.3%	+21.1%	442.57
Finland	53%	Bearish	Bullish	Bullish	Bearish	+9.9%	+13.2%	+19.3%	9,405.60
France	69%	Bullish	Bullish	Neutral	Bearish	+9.1%	+15.8%	+23.4%	3,927.67
Germany		Bearish	Bullish	Neutral	Bearish	+11.8%	+19.3%	+27.4%	6,593.09
Ireland		Bearish	Bullish	Neutral	Bearish	+17.7%	+27.6%	+34.8%	9,432.84
Italy	61%	Neutral	Bullish	Neutral	Bearish	+11.0%	+17.7%	+24.7%	31,936.00
Japan		Bearish	Bullish	Neutral	Neutral	+4.2%	+8.1%	+0.4%	17,091.59
Netherlands	52%	Bearish	Bullish	Neutral	Bearish	+4.9%	+15.3%	+18.5%	494.05
New Zealand		Neutral	Bullish	Bearish	Bullish	+15.2%	+21.4%	+18.1%	2,665.63
Norway		Bearish	Bullish	Neutral	Neutral	+22.4%	+8.0%	+30.2%	360.56
Spain		Neutral	Bullish	Neutral	Bearish	+13.8%	+28.9%	+43.4%	1,578.37
Sweden		Neutral	Bullish	Bullish	Bearish	+15.4%	+27.8%	+33.6%	372.71
Switzerland		Bearish	Bullish	Neutral	Bearish	+6.4%	+15.7%	+18.2%	8,900.17
Un. Kingdom _		Bullish	Bullish	Bearish	Neutral	+6.9%	+10.1%	+18.1%	6,220.10
USA		Bearish	Bullish	Neutral	Bearish	+4.5%	+11.4%	+9.7%	1,409.71
Argentina	56%	Bearish	Bullish	Bullish	Bearish	+28.1%	+21.5%	+46.7%	7,224.73
Brazil	60%	Bearish	Bullish	Bullish	Bearish	+12.2%	+22.7%	+26.5%	42,245.16
Czech Rep.		Neutral	Bullish	Neutral	Bearish	+17.1%	+23.7%	+18.5%	1,599.90
Chile	56%	Bearish	Bullish	Bearish	Bullish	+14.6%	+26.8%	+26.9%	12,469.05
China	48%	Bearish	Bullish	Bearish	Bearish	+25.4%	+45.1%		133.46
Greece	60%	Bearish	Bullish	Neutral	Neutral	+18.2%	+29.7%	+29.5%	4,560.14
Egypt	44%	Bearish	Bullish	Bearish	Bearish	+10.3%	+44.6%	+4.9%	2,425.18
Egypt Hong Kong	62%	Bearish	Bullish	Bullish	Neutral	+12.8%	+22.4%	+31.1%	20,211.28
Hungary	54%	Bearish	Bullish	Neutral	Bearish	+21.2%	+21.2%	+16.4%	24,116.85
India	36%	Bearish	Bullish	Bearish	Bearish	+15.2%	+36.4%	+43.9%	13,860.52
Indonesia	76%	Bearish	Bullish	Bullish	Neutral	+20.8%	+40.2%	+59.0%	1,832.55
Israel	50%	Bearish	Bullish	Bullish	Bearish	+9.1%	+18.8%	+25.5%	946.01
Korea	55%	Bearish	Bullish	Bullish	Neutral	+4.1%	+11.3%	+3.7%	1,385.76
Malaysia	57%	Neutral	Bullish	Bearish	Neutral	+21.1%	+25.5%	+31.3%	1,120.40
Mexico	70%	Bullish	Bullish	Bullish	Bearish	+18.3%	+37.5%	+35.0%	26,135.60
Mexico Philippines	82%	Neutral	Bullish	Bullish	Bullish	+19.8%	+44.4%	+51.1%	2,996.39
Poland	78%	Bullish	Bullish	Bullish	Bearish	+15.1%	+24.6%	+37.3%	49,560.26
Portugal	57%	Bearish	Bullish	Neutral	Bearish	+11.8%	+21.9%	+40.9%	3,502.92
Russia		Bearish	Bullish	Bullish	Neutral	+16.2%	+17.4%	+62.6%	22,030.61
Singapore		Bullish	Bullish	Bullish	Neutral	+18.3%	+28.5%	+33.5%	3,029.04
Sth Africa		Bullish	Bullish	Neutral	Bearish	+16.7%	+7.4%	+10.9%	24,261.06
Taiwan		Bullish	Bullish	Bearish	Bearish	+13.7%	+17.2%	+15.6%	7,835.57
Thailand		Bullish	Bearish	Neutral	Neutral	-5.6%	-2.1%	-6.8%	628.19
Turkey		Bullish	Neutral	Bullish	Bearish	+9.2%	+17.8%	-15.2%	38,435.15
Venezuela		Bullish	Bullish	Bullish	Bearish	+39.0%		+118.3%	59,413.31
One Vear Forecasts									

One Year Forecasts predict the probability that a stock-market will rise over the next year. Investors should seek to invest in markets with forecasts of 60-100%, while avoiding markets with forecasts of 0-40%. Bullish = Favourable. Bearish = Unfavourable.

Recommended International Investment Funds

Our "Recommended International Investment Portfolio" grew in value during 2006 - but only by +12.7% (all figures in NZ dollar terms). Over the last three years the portfolio has grown 79%.

We increased our exposure to the Japanese stockmarket in January 2006 - just in time for that market to peak and suffer a correction over the last year! Our three Japanese funds fell 26-38% in value for the year.

All of our other funds appreciated in value, dragging the overall portfolio return into positive territory.

Fund Reports

Private Equity Investor plc has announced its future plans now that it is in a strong financial position. At present the company holds cash and realisable shares

worth around US\$58 million and future funding commitments totalling US\$30 million, leaving it with around US\$28 million in net cash.

Future commitments include US\$17 million to existing venture capital partnerships, plus US\$13 million to new partnerships. Of the US\$28 million net cash, Private Equity Investor will seek to re-invest \$20 million in new venture capital partnerships and is looking to return the remaining US\$8 million (US\$0.16 per share or about 9 pence) to shareholders. That is not a large payout, but the existing portfolio is fairly mature and further significant cash realisations can be expected.

Private Equity Investor will also set up a fund of funds advisory company to advise itself - and other investors - on venture capital partnerships. Private

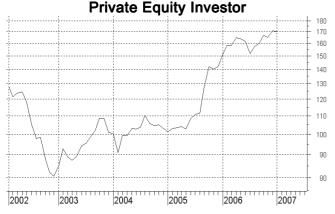
Current Advice Investment Fund	EPIC Code	Initial Re Date			Prem/ Disc to Net Assets	<u>Recent</u> Bid-Offer or Last Sale	rice NZ Cents	Gain or Loss %
Europe								
BUY Fidelity European Value	s plc FEV	13/05/03	463.5p	1291.1	-4%	1226.0p	3430.3	+166
BUY JFM Fleming Euro Fled	geling IT plc JFF	15/01/02	226.5p	765.8	-10%	728.0p	2036.9	+166
United Kingdom			-					
BUY Aberforth Smaller Cos T	rt plc ASL	15/07/03	375.5p	1042.0	-11%	744.5p	2083.1	+100
BUY Invesco English & Int'l T	rust IEI	10/01/06	273.5p	700.6	-9%	328.5p	919.1	+31
Asian Regional								
BUY Aberdeen Asian Sm Co	WARRANTSAASW	09/09/03	75.3p	209.1		213.5p	597.4	+186
HOLD Gartmore Pacific Growt	h Fund *	29/10/85	41.4p	105.4		280.43p	784.6	+645
HOLD HSBC Asian Fund	*	10/11/98	34.4p	106.3		65.43p	183.1	+72
HOLD HSBC Greater China Fu		07/04/98	159.4p	481.6		231.1p	646.6	+34
HOLD Henderson Asia Pac Ca	•	08/08/00	342.2p	1122.6		430.7p	1205.1	+7
BUY Scot Oriental Sm Cos V	ARRANTS SSTW	11/11/03	78.0p	211.5		169.75p	475.0	+125
Japan								
HOLD Baillie Gifford Shin Nipp	•	11/01/94	156.0p	440.3	-6%	196.25p	549.1	+25
HOLD Fidelity Japan Values pl		10/01/06	126.0p	322.7	-6%	75.0p	209.8	-35
HOLD Invesco Japan Discover	y Trust IJD	13/07/99	95.5p	284.0	-7%	93.75p	262.3	-8
Korea								
HOLD Baring Korea Trust	*	12/04/94	81.1p	209.4		172.7-182.9p	497.5	+138
Interational								
BUY Aberdeen Emerging Ma		13/08/91	61.7p	184.0		256.9p	718.8	+291
BUY Herald Investment Trus		12/10/04	310.8p	820.1	-12%	388.0p	1085.6	+32
BUY Private Equity Investor p		11/12/01	122.5p	420.2	+1%	169.25p	473.6	+13
* United Kingdom based Unit Tr	ust							

The average Gains/Losses of all current investments from initial recommendation is +116.9%. This is equal to an average annual rate of +16.4%, based upon the length of time each position has been held. The average annual rate of gain of ALL recommendations (both the 17 current and 45 closed out) is +13.6%.

Other Shares and Warrants

Alternative investments in the UK listed investment trust shares and warrants recommended above include Aberdeen Asian Smaller Companies shares at 321 pence (trading at a 2% premium to net asset value) and Scottish Oriental Smaller Companies shares at 272¹/₄ pence (a 7% *discount* to net assets).

Equity Investor will invest $\pounds 1.0$ million for a 63% stake (reducing to a minimum of at least 51% as the management team is built up) to establish a US based company called **Campton Group Inc** in partnership with Allen Latta, formerly the head of business development for a similar fund of funds advisory business, VenCap International plc. This new business will seek to raise new capital from outside investors for investment in new venture capital partnerships.

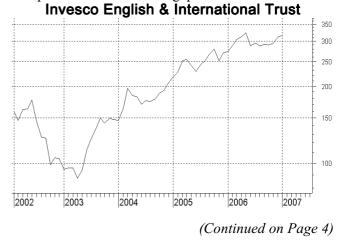


Invesco English & International Trust plc suffered a decline in net asset value of 9.2% for the six months to 30 September and the share price fell 7.8%. This compared with a 1.8% decline in the share index. The under-performance in that period resulted from the use of leverage and the poor performance of smaller shares listed on the AIM market where the fund invests.

The re-purchase of debt lowered its net asset value 4.3%, but the re-purchase of ordinary shares at a discount boosted net asset value of the remaining shares by a similar amount.

Given the low level of income received, the company will not pay an interim dividend but distribute all of its annual income in one final dividend each year.

The company believes it "is well positioned in the cheaper, smaller stocks" with "less exposure to the more fully valued parts of the UK small companies market". With the "economic outlook remaining relatively benign" it expects to "benefit as the gap in valuations narrows".



Fund Recommendation Exercise Scottish Oriental Smaller Companies plc warrants

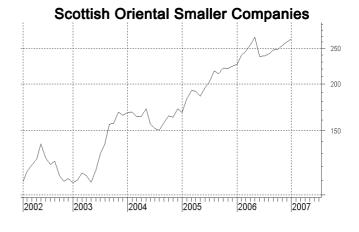
As advised last month, we recommend that investors *exercise* their **Scottish Oriental Smaller Companies** warrants to buy ordinary shares at 100 pence.

If your shares are held in a nominee account with your stockbroker (e.g. with *FasTrade*) then you simply need to (1) instruct your broker to exercise the warrants and (2) have sufficient cash in your brokerage account to pay the exercise price.

If you have <u>no</u> spare cash, then the exercise can be funded by selling about 40% of the warrants on-market and this will provide sufficient cash to exercise the remaining 60% of the warrants.

Warrants which are not sold on-market or exercised will be dealt with by a trustee for the warrantholders. The trustee will borrow money to exercise the warrants, sell the resulting shares on-market, repay the debt and other expenses and distribute the surplus cash to the original investors - probably in late February or early March.

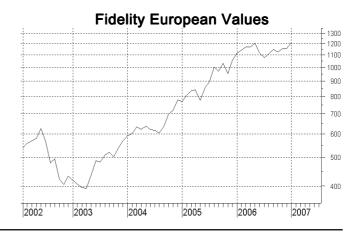
As the shares trade around 272 pence - far above the 100 pence exercise price of the warrants - the warrants are valuable securities.



Recommended Funds

(Continued from Page 3) **Fidelity European Values plc** has re-financed its loans. The company has borrowed Euro 65.0 million for five years at a fixed interest rate of 4.38% and arranged a Euro 25.0 million revolving credit facility. It has used these loans to repay two fixed loans totalling Euro 90.0 million that matured last month.

Fidelity European Values has also been actively re-purchasing its own shares on-market over the last month. In nine transactions the company re-purchased a total of 379,669 shares.



Investment Fund Survey

Current Advice	Investment Fund	Risk Rating	Superi- ority Rating	Market Correla- tion	Perfo 36 mth	orma 12 mth	3	Current Advice	Investment Fund	Risk Rating	Superi- ority Rating	Market Correla- tion	Perf 36 mth	<u>orma</u> 12 mth	nce 3 mth
									Investec Global Free Enter.	High	+6%	0.89	75	23	2
	INTERN Australian ba			то					JMP Global Financials JPM Global	Medium Medium	+1% -2%	0.80 0.87		26 12	4 -0
	AMP FLI International	Medium		0.51	20	-	2		Jupiter Ecology	Very High	+5%	0.68	82	49	7
	Advance Int'l Share MB	Medium	-4% -3%	0.51	29 37	5 16	2 5		L & G (Barclays) Worldwide	Medium	+1%	0.95	46	19	1
	Advance International	Medium	-3 % -4%	0.74	29	11	4		L & G Global Growth	Low	-1%	0.76	38	16	2
	Allianz Global	Low	-5%	0.51	14	5	-2		L & G Worldwide	Low Low	+1% -2%	0.70 0.81	49 32	23 13	3 -0
	Allianz Global Analysts	Low	-4%	0.51	14	5	-2		Lazard International Equity Lincoln Global	Medium	-2% -3%	0.81	32 33	13	-0 1
	BT Global	Low	-2%	0.71	39	17	1		M & G Global Leaders	High	+5%	0.88	76	24	3
	BT International	Medium	-3%	0.76	35	18	1		M & G International Gth	High	+3%	0.75	65	21	2
	Challenger Global Shares Commonwealth Int'l Share	Very Low	-5% -5%	0.33 0.86	13 35	5 17	-2 3		MLC Global Equity	Medium	-3%	0.86		12	-1
	Gold Sachs International	Medium Medium	-5% -2%	0.86	35 34	13	3 2		MSDW Global Brands	Very Low	+1%	0.59		17	-2
	Invesco Global Matrix	High	-2 %	0.73	34	18	6		MSDW Global Value	Low	-3%	0.86	00	14 19	1
Avoid	MLC Aust - Platinum Gbl	Very High	-10%	0.54	12	-3	1		Martin Currie Global Merrill Global Titans	Medium Medium	-3% -3%	0.92 0.92	36	13	3 1
	MLC MKey Global Share	Medium	-2%	0.84	36	13	3		NFU Mutual Global Growth	Medium	-3%	0.92		20	2
	NAFM Inv Trt - Global	Low	-2%	0.77	39	17	2		NatWest International Growth	Medium	-3%	0.87		12	-1
	Perpetual Fid. Intern'l	Low	-2%	0.60	35	14	-0		New Star Global Equity Ret A	Medium	-2%	0.86	26	23	4
	Perpetual ICSav - Int'l Platinum International	Low Low	-2% -5%	0.72 0.43	34 11	14 -2	-0 -1	Buy	New Star Global Financial	Very High	+12%	0.89		36	5
					11	-2	-1		Newton Falcon	Medium	+3%	0.79		20	-2
	New Zealand e								Newton International	High	-2%	0.93	43	14	1
Avoid	AMP International Share	High	-8%	0.65	33	1	4		Norwich International Index Norwich World Leaders	Low High	-0% -2%	0.87 0.85	39	15 22	0 2
	AMP Passive Int'l Share	Medium	-3%	0.72	36	13	3		Old Mutual Global Equity	Medium	+0%	0.00		24	3
	ANZ World Equity Trust ASB World Shares	Low Medium	-3% -2%	0.57 0.75	34 41	10 14	2 5		Old Mutual Worldwide	Medium	-3%	0.87	40	18	2
	ING International Share	Very Low	+3%	0.75	52	14	2		Prudential Global Growth	Medium	-5%	0.87	31	18	1
	NZ Guardian Global	Very High	-6%	0.70	36	11	5		Prudential Int'l Growth	Medium	-5%	0.84	28	17	0
	Thoroughbred Int'l Equ.	Medium	-4%	0.75	32	14	2		Rathbone Global Companies	Very High	+3%	0.72	85	21	2
	Tower Global Equity	Medium	-2%	0.68	45	20	4		SWIP Global	Medium	-3% -4%	0.84		19	3
	Tower Tortis Intern'l	Medium	-4%	0.74	29	11	3		SWIP Global SRI Scot Mutual International	Low Low	-4% -0%	0.81 0.90	42	11 16	1 -0
	UNITED KINGDOM	BASED U	nit Tr	USTS					Scot Wid. Global Growth	Medium	-0% -4%	0.85	42	12	-0
	AXA Framlington Financial	Medium	+1%	0.80	53	18	1		Scot Wid. Global Select Gth	Low	-3%	0.66		18	3
	AXA Global Growth	Medium	+1%	0.89	51	17	2		Scot Wid. Int Equity Tracker	High	-1%	0.15		17	1
	Abbey Nat'l International	Medium	+0%	0.80	50	22	1		Singer & Freidlander Global	Medium	-2%	0.90	39	14	0
	Aberdeen Ethical World Aberdeen World Equity	Low Medium	+1% +2%	0.81 0.88	63	20 21	0 0		UBS UK & International	Medium	+1%	0.92		23	3
	Allcurches Int'l Growth	Medium	+2%	0.86	63 50	29	5		AUSTRALIAN LISTED	INVEST	MENT I	RUSTS			
	Allianz Dres Global Equity	Medium	-3%	0.94	42	16	2		Platinum Capital	Very Low	-6%	0.13	5	17	-4
	Artemis Global Growth	Very High	+2%	0.85	89	23	10		Templeton Global	Medium	-1%	0.35	46	19	13
	BG International	Medium	+3%	0.75	60	18	-0		New Zealand Liste	D INVES	[MENT	TRUST	S		
	Bank Ireland British & Oversea	Low	-6%	0.74	22	14	2		World Index Fund	Low	-4%	0.58	24	9	-1
	Baring Global Growth CS Worldwide Growth	High	-4% -3%	0.88 0.92	32 35	11 16	3 0		UNITED KINGDOM BASED	ISTED I	VEST		RUST	s	
	Cavendish Worldwide	Medium High	-3% +1%	0.92	30 52	22	1		Alliance Trust	Medium	-3%	0.75	41	18	0
	F & C Global Growth	Medium	-2%	0.88	36	14	1		Anglo & Overseas Trust	Very Low	+1%	0.37	46	27	4
	Fidelity International	Medium	+1%	0.95	51	18	1		Bankers Investment	High	+0%	0.82	53	25	4
	Fidelity Managed Int'l	Medium	-3%	0.89	36	13	-1	Buy	Blue Planet W/wide Fin.	Very High	+33%	0.37		133	33
	First State Global Growth	Medium	-4%	0.86	29	12	1	Buy	Brit Empire Securities	Very High	+9%	0.68	107	9	-3
	First State Global Opps	Very High	-1%	0.74	63	7	2	_	Brunner Invest. Trust	Very High	+0%	0.90	62	24	4
	Gartmore Global Focus Halifax International Growth	Medium Medium	+0% -0%	0.83 0.95	60	20 17	5 1	Buy	Caledonia	Very High	+10% -1%	0.59	125 45	21 15	-0 8
	Henderson Global Care Growth	High	-0%	0.95		19	2		Capital Gearing Trust EP Global Opportunities	Low High	-1% +5%	0.31 0.74	45	21	0 1
	Henderson Ind of the Future	High	-2%	0.85		19	1		Edinburgh Investment	High	-0%	0.74	53	29	4
	Henderson Independent Port.	High	-1%	0.73	45	15	3		Edinburgh Worldwide	Very High	+1%	0.58	80	14	3
	Henderson International	Medium	-2%	0.88	38	13	1		Electric & General	High	+2%	0.82		22	2
	Insight Global Equity	Medium	-0%	0.94		18	2		Establishment IT	High	-0%	0.40	40	24	2
	Invesco Perp Int'l Equity	Medium	-1%	0.90	52	24	3		Foreign & Colonial	High	-2%	0.84	55	21	5
	Invesco Perp International Invesco Perp World Growth	Low Medium	-1% +2%	0.85 0.92	37 64	17 27	-1 4		Gartmore Global JPMF Overseas	Medium Medium	+5% +2%	0.65 0.80	71 58	26 12	4 0
Buy	Investec Global Energy	Very High	+2%	0.92	04	21	4	Buy	Jupiter Global Green	High	+2%	0.80	оо 117	43	4
Duy	In second Global Energy	very riight	.,,0	0.41			-	Buy	Jupiter Primadona	Very High	+9%	0.58	125	5 2	9

	add y 0, 20071	Cumani	Markat	Deef			
Currer	nt Investment Fund	Risk	Superi- ority	Market Correla-	<u>Perf</u> 36	<u>12</u>	3
Advice		Rating	Rating	tion	mth	mth	mth
/ 10/10		. toting	rtating			interi	····
	Law Debenture Corp.	High	+2%	0.74	61	33	6
	Majedie Investment	Very High	+2%	0.55	76	34	10
	Martin Currie Portfolio	Medium	+1%	0.80	56	24	4
	Mid Wynd Invest Trust	High	+2%	0.65	59	14	2
	Monks Investment	Very High	+1%	0.84	65	13	1
	Murray International	Medium	+3%	0.63	63	20	1
Buy	New Star	Medium	+12%	0.24	96	21	-3
	Pantheon International	High	+6%	0.31	74	19	-3
	Personal Assets Trust	Low	-3%	0.64	27	18	-0
	RIT Capital Partners	High	+6%	0.53	84	17	1
Buy	SVM Global	Very High	+10%	0.53		31	5
	Scottish American Inv.	Medium	+2%	0.64	66	22	1
	Scottish Invest. Trust	Medium	+2%	0.85	68	20	2
	Scottish Mortgage & Trt	Very High	+4%	0.90	75	21	4
	Secs Trust of Scotland	Low	+3%	0.49	57	33	7
	Witan Investment Coy	Medium	-1%	0.83	54	20	3
Buy	World Trust Fund	High	+8%	0.63	110	15	1
Ú Ν	ITED KINGDOM BASED INV		Блісто	- SPI	т С	логт	A1

UNITED KINGDOM BASED INVESTMENT TRUSTS - SPLIT CAPITAL Asset Management Very Low +30% 0.00 101 142 3

Buy

Buy

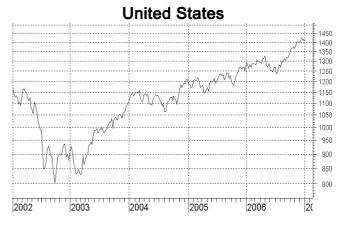
INTERNATIONAL SMALLER COS

INTERNATIONAL OMALLER 000									
UNITED KINGDOM BASED UNIT TRUSTS									
Invesco Perp Global Small Cos	Medium	-3%	0.87	73	29	5			
UNITED KINGDOM BASED	LISTED IN	VESTME	ent T	RUST	S				
F & C Global Small Cos	High	+3%	0.91	130	29	8			

UNITED STATES

							Buy
AUSTRALIAN B	ased Unit	TRUS	ГS				
BT American Growth	Very High	+1%	0.67	23	7	-1	
Perpetual Fid. America	Very Low	-1%	0.22	10	5	-2	
UNITED KINGDOM	1 BASED UN	NT TRI	USTS				
AXA American	Very High	+1%	0.79	31	13	1	
AXA Framlington American Gth	Very High	-2%	0.78	16	4	0	
Aberdeen American Growth	Medium	+0%	0.76		10	-2	Buy
Aegon American	High	-3%	0.86	11	7	-1	Buy
Allianz Dres North American	High	-2%	0.80	12	2	-3	
BG American Baring American Gth	Medium	+2% -0%	0.62 0.80	23 18	1 5	-5 -1	
CF Canlife North American	Very High Medium	-0% -1%	0.80	10	9 9	-1 -2	
CIS US Growth	High	-1%	0.72	19	10	-2	
CS MM North America	High	+1%	0.73	22	.0	-0	
CS United States	Low	-0%	0.51		8	-2	
F & C North American 1	High	-2%	0.85	17	10	-1	
Fidelity American	Very High	+2%	0.77	25	7	-1	
GAM North America	Medium	+1%	0.65	20	2	-4	
HSBC American Growth	Medium	-1%	0.80	19	9	0	
HSBC American Index	High	+1% -1%	0.80	19	10 9	-1 -2	
Halifax North American Henderson North American	High Very High	-1% +1%	0.82 0.88		9 11	-2 -1	
Inscape US Equities	High	+1%	0.89	27	11	-2	
Insight US Equity	High	-2%	0.88	16	9	-2	Buy
Invesco Perp US Aggressive	Very High	-5%	0.70	7	6	-1	
Invesco Perp US Equity	Very High	-5%	0.80	5	7	-2	
Investec American	High	+2%	0.84	31	17	1	
JPM United States Growth	Very High	+2%	0.86	34	13	-1	_
Jupiter North America	Medium	+2%	0.64	25	11	0	Buy
L & G (Barclays) America	High	-1%	0.80	21	10	-1	
L & G North American L & G US Index	Medium	-1% +0%	0.65 0.90	19 22	11 11	-0 -2	
L & G US Index Legg Mason US Equity	High Very High	-3%	0.90	22	2	-2 2	
Lincoln North American	High	-3%	0.86	19	2	-2	
Liv Victoria US Growth	Very High	-1%	0.84	15	7	-2	
MSDW UK Equity	High	+9%	0.50		30	1	
Martin Currie North American	Very High	+2%	0.51	29	10	-2	
New Star American Portfolio	Very High	+2%	0.87	26	11	1	
New Star North America Ret A	Very High	+0%	0.87	22	17	0	_
Newton American	High	+1%	0.86	25	10	-2	Buy
Old Mutual North American	Very High	+4%	0.72	41	20	1	
Prudential North American Royal London North American	High Medium	-1% -2%	0.78 0.86	18 15	14 6	-1 -3	Buy
S & W American	High	+3%	0.80	30	9	-3	Duy
SG American Growth	Very High	-1%	0.75	16	5	-2	
SWIP North American	High	-0%	0.81		7	-2	
Scot Mutual North American	High	+0%	0.85	23	11	-1	
Scot Wid. American	High	-2%	0.81	13	6	-2	
Scot Wid. American Sel Gth	High	-1%	0.83		6	-2	
Sing & Fried Amer Growth	Very High	-2%	0.78		1	-4	
Skandia American	Very High	-3%	0.77		3	-2	
Skandia US Equity Blend Stan Life America	Very High High	-2% +1%	0.76 0.79	21	5 11	-1 -1	Buy
Threadneedle American Gth	Medium	+1%	0.79	28	11	-1	Duy
Tilney American Growth	Very High	-4%	0.57	20	-8	-7	
UBS US Equity	Medium	+3%	0.81		10	-1	
UNITED KINGDOM BASED				סוופד			
					5 -4	e	
American Opportunity Edinburgh US Tracker	Very Low High	+3% +0%	0.14 0.80	25 21	-4 13	-6 -2	
JPMF American	Very High	+0%	0.60	24	13	-2 -1	
		. /0	0.00			'	

					Pag	e 5
Current Advice	Investment Fund	Risk Rating	Superi- ority Rating	Market Correla- tion	orma 12 mth	nce 3 mth



UNITED STATES SMALLER COS

UNITED KINGDOM BASED UNIT TRUSTS									
	F & C US Smaller Coys	Low	+1%	0.71	27	6	-3		
	Fidelity American Spec Sits	Medium	-6%	0.84	9	-0	-4		
	Gartmore US Smaller Coys	Very High	+2%	0.85		16	2		
Avoid	Invesco Perp US Smaller Coys	Medium	-9%	0.67	1	4	-3		
	JPM US Smaller Companies	Very High	+0%	0.91		11	2		
Buy	Old Mutual UK Select Small Cos	Very Low	+22%	0.35		55	13		
	SWIP North American Small Cos	Medium	+0%	0.78		0	-4		
	Schroder US Smaller Coys	Medium	+4%	0.84	51	18	1		
	Scot Wid. American Small Cos	Medium	+1%	0.77		0	-4		
	Threadneedle Amer Small Cos	Medium	-0%	0.84	29	8	2		
	UNITED KINGDOM BASED L	ISTED IN	VESTM	ent Tr	RUST	S			
	F & C US Smaller Coys	Medium	+3%	0.61	34	6	-2		
	JPMF US Discovery	Medium	+3%	0.50	40	9	3		
Buy	Nth Atlantic Smaller	Very Low	+14%	0.23	84	24	8		
Buy	Renaissance U.S.	Very Low	+14%	0.10	63	16	-1		

UNITED KINGDOM

	<u></u>						
	UNITED KINGDOM	BASED U		JSTS			
	AXA Ethical B	Medium	+6%	0.41	76	45	9
	AXA Framlington UK Growth	Medium	+2%	0.78	46	23	1
	AXA UK Equity Income	Low	+1%	0.56	46	29	4
	AXA UK Growth	Medium	+3%	0.68	57	33	4
	AXA UK Opportunities	Very High	+3%	0.68	61	38	7
	AXA UK Tracker	Medium	+1%	0.89	47	24	1
	Abbey Nat'l N & P UK Growth	Medium	+0%	0.71	49	24	3
	Abbey Nat'l Stockmarket 100	Medium	+3%	0.94	53	26	2
	Abbey Nat'l UK Growth	High	+0%	0.76	49	26	3
uy	Aberdeen UK Growth	High	+15%	0.41	103	46	3
	Aegon UK Equity Growth	High	+4%	0.87	67	32	5
	Allianz Dres UK Growth	Medium	+3%	0.78	54	26	3
	Allianz Dres UK Index	Medium	+0%	0.90	48	25	3
	Artemis UK Growth	Medium	+6%	0.40	66	27	7
uy	Artemis UK Special Sits	Medium	+7%	0.57	76	31	6
	BG British 350	Medium	+2%	0.79	45	23	1
	Baring UK Growth	Medium	+2%	0.80	53	25	2
	CIS UK FTSE-4-GOOD Tracker	Medium	+0%	0.89	44	25	2
	CIS UK Growth	Medium	+1%	0.86	53	28	5
	CS Core UK Equity	Medium	+2%	0.75		29	4
	CS MM UK Growth	Medium	+5%	0.79	64	28	3
	Cazenove UK Growth & Income	Medium	+0%	0.69	45	24	3
	Direct Line FTSE 100 Tracker	Medium	+1%	0.94	52	25	1
	Direct Line FTSE-4-GOOD Track.	Low	+1%	0.92	48	24	1
	F & C Blue	Very Low	-0%	0.34	24	18	-1
uy	F & C FTSE 100 Tracker	Medium	+7%	0.53	66	25	2
	F & C FTSE All Share	Medium	+1%	0.90	47	24	1
	F & C UK Equity 1	Medium	+2%	0.88	52	24	2
uy	Fidelity Special Situations	Medium	+8%	0.63	83	28	5
	Fidelity UK Aggressive	Medium	+5%	0.68	73	27	5
	Fidelity UK Growth	Medium	-0%	0.73	44	18	1
	First State British Opps	High	+3%	0.61	62	32	8
	GAM UK Diversified	Medium	+5%	0.66	61	27	4
	Gartmore UK Focus	High	+2%	0.78	62	32	7
	Gartmore UK Growth	High	+2%	0.85	59	26	4
	Gartmore UK Index	Medium	+5%	0.49	62	36	3
	Gartmore UK Tracker	Medium	+1%	0.94	50	25	1
	HSBC FTSE 100 Index	Medium	+0%	0.92	42	23	1 9
uy	HSBC FTSE 250 Index HSBC FTSE All Share Index	High Medium	+8% +0%	0.52 0.90	92 47	39 24	9 2
	HSBC UK Gth & Inc	Medium	+0%	0.90	47 40	24 18	2
	Halifax Special Situations	Medium	+1% -1%	0.72	40	10	4
	Halifax UK All-Share Index	Medium	-1% +1%	0.78		25	4
	Henderson UK Capital Growth	Medium	+1%		79	37	11
	Hill Samuel Capital	Medium	+0%	0.46 0.66	47	21	2
	Inscape UK Equities	Medium	+0%	0.89	65	28	4
	Insight UK Discretionary	Medium	+3%	0.89	51	20 22	4
	Insight UK Dynamic Managed	Medium	+1%	0.70	69	22	4
	Insight UK Equity	Medium	+0%	0.64	46	29 25	4
	guity	modum	.070	0.04	-10	20	-7

Page 6

1	rage	0		Superi-	Market	Porf	orma	inco		
	Current Advice	Investment Fund	Risk Rating	ority Rating	Correla- tion	36 mth	12 mth	3 mth	Current Advice	Inv
E	Buy	Invesco Perp UK Aggressive	Medium	+10%	0.55	93	33	6	_	JPMF
		Invesco Perp UK Equity Invesco Perp UK Growth	Low Medium	+5% +4%	0.64 0.68	65 66	29 27	2 5	Buy	JPMF Life O
		Invesco Perp UK Key Trends	Low	+2%	0.40	53	20	3		Londo
	_	Investec UK Blue Chip	High	+2%	0.88	59	26	3	Buy	Lowla
	Buy Buy	JPM UK Dynamic Jupiter Environmental	Medium Very Low	+11% +9%	0.72 0.31	96 83	40 44	7 8		Merch Murra
	Buy	Jupiter UK Growth	High	+10%	0.31	96	44	5		Perpe
		Jupiter UK Special Situations	High	+3%	0.62	53	33	4	Buy	SVM
		Jupiter Undervalued Assets	Low	+6%	0.72	68	33	5		Schro
		L & G (A & L) Capital Growth L & G (A & L) UK 100 Index	Medium Medium	+3% +1%	0.84 0.89	56 50	27 25	2 1		Schro Shires
		L & G (Barclays) 500	Medium	+4%	0.71	65	31	6		Temp
		L & G UK Index	Medium	+2%	0.72	54	25	2	Buy	UK Se
		Lincoln Growth Liv Victoria Growth	Medium Very High	+0% +0%	0.80 0.53	46	26 25	4 3	Buy	Value
		M & G Index Tracker	Low	+2%	0.16	51	5	3	UNI	
E	Buy	M & G Recovery	Medium	+7%	0.61	71	31	4	Buy Avoid	Blue (Dana
		M & G UK Growth MLC UK Equity	High Medium	+4% +2%	0.73 0.80	66	30 28	3 5	Buy	Ecofir
		MSDW UK Index Linked	Very Low	+0%	0.02		17	-3	Buy	Equity
		Martin Currie UK Growth	High	+4%	0.84	57	26	0	Buy Buy	Framl Invest
E	Buy	McHattie Warrant Alert Merrill Growth Portfolio	Very High Medium	+7% -1%	0.76 0.83		33 22	11 2	Buy	JPMF
		Merrill UK	High	-1%	0.35		8	4	Buy	JPMF
E	Buy	Merrill UK Dynamic	High	+7%	0.72		29	4	Buy	M & G M & G
		NFU Mutual UK Growth	Low Medium	+1%	0.76		24 27	2 3	Buy Buy	M&G
		NatWest Growth New Star Hidden value	Medium	+1% +1%	0.81 0.43		27	3 8		M & G
		New Star Select Opportunities	Medium	-5%	0.44		13	1	_	Merril
		New Star UK Alpha	Medium	+6%	0.61		33	5	Buy	Rights Schro
		New Star UK Growth Newton Growth	Medium Medium	+5% +2%	0.56 0.76		28 28	5 6		000
		Newton UK Oportunities	Low	+3%	0.65		28	5		
		Norwich Blue Chip Tracking	Medium	-0%	0.90	41	22	0		UN
		Norwich UK Equity Norwich UK Ethical	Medium Medium	+1% +3%	0.72 0.54		28 36	4 9		
		Norwich UK Growth	Medium	+2%	0.59	45	21	4	Buy	AXA F
		Norwich UK Index	Medium	+1%	0.88	48	24	2	Duy	Abbey
		Old Mutual Equity Income	Medium Medium	+2% +8%	0.77 0.52		28 36	5 8	_	Aberd
	Buy	Old Mutual Ethical Old Mutual UK Equity	Medium	+0% +1%	0.52		30 25	3	Buy	Aberfo Allian:
		Old Mutual UK Select Equity	High	+1%	0.87		26	5	Buy Avoid	Artem
		Old Mutual UK Select Large Cap	High	-1%	0.86	~ ~	20	3		Artem
		Prudential UK Growth Prudential UK Index	Medium High	-1% -1%	0.79 0.44	34 41	21 8	2 2	Buy	BG BI
		Rathbone Capital	High	-1%	0.67	39	13	-4	Avoid	Baring CF Ca
		Rathbone Spec Situations	Very High	-1%	0.42	34	4	1	Buy	CS Sr
		Royal London UK Equity Royal London UK Growth	Medium Medium	+2% +2%	0.92 0.91	58 57	27 29	3 4		CS U
		SG UK 350	Medium	+3%	0.78	57	26	2	Avoid	Caver Caver
		SG UK Growth	Medium	+2%	0.58	48	23	4	Buy	Cazer
		SG UK Special Opps	Medium	+1% +4%	0.54 0.71		32 35	7 8		F & C
Е	Buy	SVM UK 100 Select SVM UK Opportunities	High High	+4 %	0.71		50	11	Buy	F&C
	Buy	SWIP Financial	Very High	+8%	0.64		39	11		First S Gartm
		SWIP UK Opportunities	High	+6%	0.70	440	33	6		HSBC
5	Buy	Schroder UK Mid 250 Scot Mutual Growth	Medium Low	+11% +1%	0.44 0.76	110 43	43 19	10 0		Halifa
		Scot Mutual Opportunity	Medium	+2%	0.74	52	21	1		Hende
		Scot Mutual UK All Share Index	Medium	+5%	0.91	63	29	3		Inves
E	Buy	Scot Mutual UK Equity Scot Wid. UK All Share Track	Very Low Medium	+24% -5%	0.01 0.23	137	98 3	3 3	Buy	Inves
		Scot Wid. UK Growth	Medium	-3% +3%	0.25	61	30	6	Buy Buy	Invest JPM l
		Scot Wid. UK Index	Very Low	-3%	0.01	16	11	-4	Duy	Jupite
		Scot Wid. UK Tracker Sing & Fried UK Growth Retail	Medium Medium	+1% +1%	0.86 0.70		24 24	2 3		L&G
		Skandia Equity	Medium	-1%	0.70		24	4	Buy	Legg M & G
		Skandia UK Equity Blend	Low	+2%	0.59		22	4	Buy	Marlb
		Solus UK Special Situations	High	+2%	0.69	54	27	3		Marlb
		St James's UK & Gen Prog. Stan Life UK Equity Gth	Low High	+1% +5%	0.68 0.83	50 75	28 30	4 5	Duri	Norwi
E	Buy	Stan Life UK Opportnities	Low	+13%	0.40	10	50	13	Buy	Old M Premi
		TU British	Medium	-1%	0.81		19	3	Buy	Prude
		Tilney UK Equity UBS UK Select	Medium Medium	+0% +1%	0.71 0.75	46	28 30	4 7	Buy	Rathb
		UNITED KINGDOM BASED						'		S&W SGU
				4% +4%				F		Schro
E	Buy	3i Group Advance UK	High High	+4%	0.35 0.68	68 87	30 30	5 6		Scot V
	Buy	Albany	Medium	+11%	0.47	100	54	10	Buy	Stan L
_		Aurora Invest Trust	Very High	+0%	0.41	44	25	5		Threa UBS I
E	Buy	British American IT British Assets	Low Medium	+7% -3%	0.15 0.61	72 42	28 19	6 5		Unico
		British Portfolio Trt	High	-3% +1%	0.83	42 53	26	3		UNI
A	Avoid	City Merchants High Yld	Very Low	-7%	0.06	2	16	0		Aberfo
		City of London Edinburgh LIK Tracker	Medium	+3% +0%	0.37	57 48	29 27	4		Active
		Edinburgh UK Tracker F & C Capital & Income	Medium High	+0% +3%	0.89 0.61	48 66	27 29	2 5	Duni	Chelv
E	Buy	Falcon Investment Trust	Medium	+12%	0.42	121	45	11	Buy	Dune Eagle
_		Fidelity Special Values	High	+6%	0.57	79	26	4	Buy	Edinb
	Buy Buy	Finsbury Growth Gartmore Growth Opps	Low Very Low	+10% +12%	0.40 0.22	108 83	29 31	5 5	Buy	Framl
-	Juy	Glasgow Income Trust	Medium	+12%	0.22	68 68	37	5		Gartrr Gartrr
	Buy	Hansa Trust	Very High	+24%	0.27	212	42	6	Buy	Hende
E	Buy	Independent Invest Trt	Very High	+12%	0.32	106	58	17	Buy	Hende
		Invesco Income Growth	Medium	+4%	0.36	59	34	6		Inves

Current Advice	Investment Fund	Risk Rating	Superi- ority Rating	Market Correla- tion		orma 12 mth	nce 3 mth
	JPMF Claverhouse	Very High	+2%	0.87		28	4
Buy	JPMF Mid Cap	Very High	+15%	0.48	141	53	12
	Life Offices Opport.	Very Low	+5%	0.13	49	30	3
	London & St Lawrence	Low	+2%	0.50	51	25	5
Buy	Lowland Investment Co	Very High	+7%	0.55	98	35	12
	Merchants Trust	Very High	+2%	0.72	62	30	2
	Murray Income Trust	Medium	+3%	0.45	65	27	4
	Perpetual Income & Gth	Low	+6%	0.32	63	21	2
Buy	SVM UK Active	Very High	+8%	0.52		44	11
	Schroder Income & Grwth	Low	+1%	0.55	46	24	1
	Schroder UK Growth	High	+2%	0.67	48	31	3
	Shires Income	Low	+1%	0.14	44	20	3
	Temple Bar Inv. Trust	Low	+2%	0.56	56	19	2
Buy	UK Select	High	+8%	0.49		31	8
Buy	Value & Income Trust	Low	+8%	0.28	84	34	9
UNIT	TED KINGDOM BASED INVES	гмент Т	RUSTS	- Spl	іт С	APIT	AL
Buy	Blue Chip Value & Inc	Very High	+22%	0.33	229	101	29
Avoid	Danae - Capital	Very Low	-22%	0.00	-48	10	-3
Buy	Ecofin Water & Power(c)	Very Low	+72%	0.04	1050	114	25
Buy	Equity Partnership	Very Low	+9%	0.08	69	26	0
Buy	Framlington I & C - Cap	Very High	+26%	0.36	201	46	12
Buy	Investec High Income	High	+21%	0.32	187	45	14
Buy	JPMF Income & Capital	Very High	+12%	0.58	121	41	10
Buy	JPMF Income & Gth (cap)	Very High	+16%	0.46	149	38	5
Buy	M & G Equity Trust -Cap	Very High	+8%	0.33	114	38	15
Buy	M & G High Income - Cap	Very High	+26%	0.23	248	87	22
Buy	M & G Income	Medium	+8%	0.29	87	33	13
	M & G Recovery	Medium	+2%	0.25	49	20	17
	Merrill FTSE100 G&I (c)	Very Low	+1%	0.27	29	17	-2
Buy	Rights & Issues	Very Low	+13%	0.13	97	38	9
•	Schroder Split Invest.	Very High	+4%	0.50	65	33	7

International Investor

UNITED KINGDOM SMALLER COS

				_/ \ \		_				
	UNITED KINGDOM BASED UNIT TRUSTS									
Buy	AXA Framlington UK Small Coys	Medium	+8%	0.71	103	29	4			
Duy	Abbey Nat'l Smaller Cos	High	+2%	0.81	76	34	9			
	Aberdeen UK Emerging	Medium	+1%	0.72	61	40	9			
Buy	Aberforth UK Small Coys	Medium	+10%	0.85	111	39	10			
Buy	Allianz Dres UK Mid-Cap	Medium	+8%	0.80	109	43	9			
Avoid	Artemis New Enterprises	High	-10%	0.81	24	18	8			
7.00.0	Artemis UK Smaller Coys	High	+5%	0.69	81	29	8			
Buy	BG British Smaller Coys	High	+11%	0.67	136	48	11			
	Baring UK Small Coys	Medium	+2%	0.84	72	36	9			
Avoid	CF Canlife UK Small Coys	High	-12%	0.48		13	2			
Buy	CS Smaller Companies	Medium	+7%	0.87	96	45	11			
-	CS UK Mid 250	Medium	+5%	0.75	93	33	7			
Avoid	Cavendish AIM	Medium	-12%	0.57		5	-1			
	Cavendish Opportunities	Medium	+0%	0.75	57	22	0			
Buy	Cazenove UK Smaller Coys	High	+7%	0.82	98	50	12			
	F & C AIM Growth	Low	-2%	0.43	41	21	1			
Buy	F & C UK Smaller Companies	Medium	+8%	0.90	107	41	12			
	First State British Small Cos	Medium	+0%	0.48	60	19	3			
	Gartmore UK & Irish Small Cos	High	-0%	0.80	66	30	7			
	HSBC UK Smaller Companies	Medium	+0%	0.72	65	34	13			
	Halifax Smaller Companies	Medium	-2%	0.92		30	5			
	Henderson UK Small Coys	Medium	+6%	0.90	100	43	10			
	Insight UK Small Cap	Medium	+4%	0.87	80	34	8			
	Invesco Perp UK Small Coys	High	+0%	0.80	71	23	5			
Buy	Invesco Perp UK Small Cos Equ.	Medium	+8%	0.92	109	40	9			
Buy	Investec UK Smaller Cos	Medium	+10%	0.83	109	44	11			
Buy	JPM UK Smaller Companies	High	+8%	0.90	118	49	12			
	Jupiter UK Small Cos	High	+2%	0.71	85	42	7			
	L & G UK Small Coys	Medium	+6%	0.76	90	41	9			
Dung	Legg Mason US Smaller Coys	High	-5%	0.41	115	11	-0 7			
Buy	M & G Smaller Companies	Medium	+10%	0.84	115	39				
Buy	Marlborough Special Situations	Medium Low	+8% +6%	0.79 0.48	107	37 39	10 6			
	Marlborough UK Micro Cap Gth Norwich UK Smaller Cos	Medium	+0%	0.48	68	39	9			
Buy	Old Mutual UK Select Mid Cap	Medium	+11%	0.91	00	35 47	10			
Duy	Premier UK Smaller Coys	Low	-2%	0.81	50	13	10			
Buy	Prudential Smaller Companies	Medium	+8%	0.41	103	38	6			
Buy	Rathbone Smaller Coys	Medium	+8%	0.83	92	37	8			
Duy	S & W Smaller Securities	Very High	-3%	0.52	56	16	3			
	SG UK Smaller Companies	Medium	+1%	0.81	00	33	8			
	Schroder UK Smaller Coys	Medium	+4%	0.89	82	42	12			
	Scot Wid. UK Smaller Coys	Medium	+5%	0.87		40	9			
Buy	Stan Life UK Smaller Cos	High	+12%	0.86	132	58	14			
	Threadneedle UK Smaller Cos	High	+6%	0.88	94	44	10			
	UBS UK Smaller Companies	High	+6%	0.64		37	7			
	Unicorn UK Smaller Coys	Medium	-5%	0.63		36	7			
	UNITED KINGDOM BASED	LISTED IN	VESTM	έντ Τ	RUST	s				
	Aberforth Smaller Coys	High	+2%	0.66	87	24	5			
	Active Capital Trust	Very High	-5%	0.58	41	18	1			
	Chelverton Growth Trust	Medium	-0%	0.15	36	-3	-4			
Buy	Dunedin Smaller Coys IT	Medium	+12%	0.56	126	42	7			
	Eaglet Investment Trust	Very High	-5%	0.51	40	56	6			
Buy	Edinburgh Smaller Coys	Very High	+14%	0.64	149	56	9			
Buy	Framlington Innovation	High	+7%	0.62	108	38	6			
	Gartmore Fledgling Indx	High	+2%	0.51	82	28	9			
	Gartmore Small Coys	Medium	+1%	0.54	75	24	4			
Buy	Henderson Smaller Cos	Very High	+10%	0.80	141	51	10			
Buy	Henderson Strata Inv	High	+7%	0.53	108	52	10			
	Invesco England	Very High	+6%	0.52	120	28	6			

January 8, 2007.





Page 8

Current	Investment Fund	Risk	Superi- ority	Market Correla-	<u>Perf</u> 36	<u>orma</u> 12	ance 3	Curre	nt
Advice		Rating	Rating	tion	mth	mth	mth	Advic	
	M & G European	High	+2%	0.87	67	29	3		
	M & G European Index Tracker	Medium	+5%	0.77	74	31	3		
	MSDW Europe (ex-UK)	Medium	-1%	0.86		27	2		
	Martin Currie European	High	+3%	0.82	71	36	7	Buy	В
	Merrill Continental Euro	High	+4%	0.85 0.86		31 34	3 5	Buy	H
Buy	Merrill European Dynamic Neptune Russia & Gtr Russia	Very High Very High	+6% +22%	0.86		34 73	5 16	Buy	Ir
Buy	New Star European Growth	Medium	+8%	0.07		40	5	Buy	Ir
Duy	New Star European Leaders	Medium	+3%	0.86		24	1	Buy	J
	New Star European Portfolio	High	+5%	0.76	82	26	6	Buy	J
	Newton Continental European	Medium	+3%	0.86	64	30	2	Buy	S
	Newton Pan-European	Medium	+2%	0.90	55	27	2	Buy	S
	Old Mutual European Equity	High	+2%	0.89		34	7	Buy	Т
Buy	Premier European Growth	Medium	+9%	0.64	97	31	3		ι
	Prudential Euro Index	Medium	-1%	0.65	49	14	3	Buy	F
	Prudential European	Medium	+1%	0.76	57	29	2	Buy	J
	Royal London European Gth	Medium	+3%	0.35	61	28 25	2 2	Buy	Т
Buy	S & W European SG European	Medium Medium	-0% +11%	0.87 0.19	48 111	25 28	-3		
Buy	SVM Continental European	High	+8%	0.19		20 38	-3	:	
Duy	SWIP European	Medium	+5%	0.79		30	5		
	SWIP Pan Euro Equity	Medium	+5%	0.80		28	3	1	4
	SWIP Pan European SRI	Medium	+4%	0.84		28	4		<u> </u>
	Schroder European	Low	+5%	0.87	69	29	1		1
	Scot Mutual European	Medium	+2%	0.86	61	30	2		l)
	Scot Wid. Euro Select Gth	Medium	+6%	0.72		33	8		
	Scot Wid. Euroland	Medium	+6%	0.81	73	31	4		
	Scot Wid. European Growth	Medium	+5%	0.81	75	30	5		
	Sing & Fried European Growth	High	+6%	0.82		34	6		
	Skandia European Equity Blend	High	+2%	0.84	~~~	28	4		
	St James's Gtr Euro Prog.	Low High	+3% +6%	0.81 0.81	62 83	33 38	4 6		
	Stan Life Euro Equity Gth Stan Life European Eq Ind Trk	Medium	+0%	0.81	03	30 30	6 4		
	TU European	Medium	+2%	0.84		25	1		
	Threadneedle Euro Growth	High	+2%	0.87	66	31	5		
	Threadneedle Euro Sel Growth	Medium	+2%	0.85	61	30	4		
	Threadneedle Pan Euro Gth	Medium	+1%	0.89	52	28	2		
	Tilney European Growth	Medium	+6%	0.74	80	37	4	200	
	UBS European Equity	High	+2%	0.88		24	1	200	2
	UNITED KINGDOM BASED					S			
_	Artemis Alpha	Very High	+4%	0.25	82	12	2		
Buy	Baring Emerging Europe	Very High	+14%	0.38	184	35	13		
Buy	Blue Planet Euro Fin.	Very High	+21%	0.47	4.40	69	17		
Buy	Blue Planet Gth & Inc	Very High	+10%	0.35 0.79	143 72	68 23	25 5		В
Buy	Charter Pan European Eastern European	Very High Very High	+2% +13%	0.79	217	23 31	5 13		
Buy Buy	European Assets	High	+12%	0.52	106	49	13		
Duy	Gartmore European	Very High	+6%	0.90	102	37	4		
Buy	Gartmore Irish Small	High	+18%	0.34	162	55	16		
Buy	Henderson Eurotrust	High	+9%	0.59	106	37	5		
Buy	Invesco Perp European	Very Low	+9%	0.33	76	23	1		
Buy	JPMF Russia	Very High	+23%	0.30	224	60	11	- h/	1.
Buy	Jupiter European Opps	Medium	+13%	0.45	116	34	5	V	. v
	Merrill Greater Europe	High	+5%	0.81		31	3		łı
Buy	SR Europe	High	+14%	0.29	122	33	4		Y
	TED KINGDOM BASED INV				лт С				
Buy	Premier Euro Utilities	Very High	+12%	0.49		70	10		
								·	

			International Investor					
urrent dvice	Investment Fund	Risk Rating	Superi- ority Rating	Market Correla- tion		12	nce 3 mth	





Next Issue:

The next issue of *International Investor* will be emailed in five weeks time on <u>Monday February 12, 2007</u>. The print version will be delivered later that week, depending upon printing and postal delivery times.

INTERNATIONAL INVESTOR is published 12 times per year by Securities Research Company Limited, P.O. Box 34-162, Auckland. Subscribe online at <u>www.stockmarket.co.nz</u> or <u>www.australia-stockmarket.com</u> or email james@stockmarket.co.nz. Readers are advised that they should not assume that every recommendation made in the future will be profitable or equal the performance of recommendations made in the past. The entire contents are copyright. Reproduction in whole or part is strictly forbidden.