International Investor

Issue No. 157 www.stockmarket.co.nz January 12, 2009

Inside International Investor

International Investments Declined in 2008, but Low Valuations Favourable for Future Returns 2

Founder: James R Cornell (B.Com.)

World Stockmarket Forecasts

Stockmarket		Fundamental		Monetary	Economic		Performance		Share
	Forecast	Indicators	Indicators	Indicators	Indicators	3 mths	6 mths	12 mths	Index
Australia	65%	Bullish	Bearish	Bullish	Bullish	+1.0%	-47.0%	-51.9%	3,680.40
Austria	51%	Bullish	Bearish	Bullish	Bullish	-9.5%	-56.6%	-59.8%	1,815.25
Belgium	56%	Bullish	Bearish	Bullish	Bullish	-7.2%	-43.4%	-55.2%	1,973.95
Canada		Bullish	Bearish	Bullish	Bullish	-1.0%	-43.8%	-42.8%	9,085.18
Denmark	50%	Neutral	Bearish	Bearish	Bullish	-3.9%	-41.8%	-41.6%	271.86
Finland	67%	Bullish	Bearish	Bullish	Bullish	-3.1%	-42.2%	-51.3%	5,630.54
France		Bullish	Bearish	Bullish	Bullish	+3.2%	-32.2%	-43.6%	2,316.49
Germany		Bullish	Bearish	Bullish	Bullish	+5.0%	-34.1%	-43.4%	4,783.89
Ireland		Bullish	Bearish	Bullish	Bullish	-6.6%	-48.4%	-63.2%	2,686.14
Italy	62%	Bullish	Bearish	Bullish	Bullish	+1.3%	-37.7%	-48.9%	15,680.00
Japan		Neutral	Bearish	Bullish	Bullish	+16.9%	-20.4%	-24.1%	8,836.80
Netherlands	56%	Bullish	Bearish	Bullish	Bullish	+2.9%	-42.4%	-49.6%	266.18
New Zealand_		Bullish	Bearish	Bullish	Bullish	-8.4%	-39.2%	-54.5%	1,378.60
Norway		Bullish	Bearish	Bullish	Bullish	-11.8%	-60.4%	-57.9%	210.38
Spain		Bullish	Bearish	Bullish	Bullish	+2.7%	-31.1%	-41.6%	996.34
Sweden	72%	Bullish	Bearish	Bullish	Bullish	-2.8%	-39.3%	-47.0%	212.28
Switzerland	63%	Neutral	Bearish	Bullish	Bullish	+8.9%	-24.9%	-31.0%	5,697.24
Un. Kingdom_	67%	Bullish	Bearish	Bullish	Bullish	+1.4%	-35.2%	-44.2%	4,448.54
USA	73%	Bullish	Bearish	Bullish	Bullish	-1.0%	-28.2%	-36.4%	890.35
Argentina	51%	Neutral	Bearish	Bullish	Bullish	-10.6%	-48.8%	-50.6%	4,292.60
Brazil	43%	Bearish	Bearish	Neutral	Neutral	+17.8%	-51.6%	-48.4%	41,582.94
Czech Rep	56%	Bullish	Bearish	Bullish	Bullish	-7.9%	-54.5%	-52.9%	876.70
Chile		Neutral	Bearish	Bearish	Bullish	+13.7%	-30.5%	-31.6%	11,849.70
China	72%	Neutral	Bearish	Bullish	Bullish	+7.2%	-46.0%	-65.7%	118.66
Greece	61%	Bullish	Bearish	Bullish	Bullish	-20.4%	-51.2%	-64.4%	1,892.29
Egypt	43%	Bullish	Bearish	Neutral	Neutral	-18.3%	-55.0%	-53.1%	4,634.36
Hong Kong	61%	Bullish	Bearish	Bullish	Bullish	-2.8%	-34.8%	-46.2%	14,377.44
Hungary	43%	Neutral	Bearish	Neutral	Bullish	-18.8%	-56.4%	-58.1%	12,538.80
India	49%	Neutral	Bearish	Bullish	Bullish	-9.4%	-37.8%	-63.1%	9,406.47
Indonesia	48%	Bullish	Bearish	Bearish	Bullish	-13.1%	-48.6%	-57.1%	1,416.67
Israel	54%	Neutral	Bearish	Bullish	Neutral	-22.2%	-43.6%	-46.8%	594.88
Korea Malaysia	61%	Neutral	Bearish	Bullish	Bullish	-8.7%	-44.8%	-54.5%	1,180.96
Malaysia	72%	Bullish	Neutral	Bullish	Bullish	-4.2%	-28.3%	-45.0%	919.07
Mexico	42%	Neutral	Bearish	Bearish	Bullish	+4.8%	-40.6%	-39.3%	21,741.29
Philippines	68%	Bullish	Bearish	Bullish	Neutral	-4.0%	-21.2%	-51.3%	1,984.88
Poland	54%	Bullish	Bearish	Bullish	Bullish	-20.3%	-51.2%	-55.4%	27,680.04
Portugal		Neutral	Bearish	Bullish	Bullish	+4.5%	-35.3%	-48.2%	2,158.91
Russia		Bearish	Bearish	Bullish	Bullish	-27.6%	-75.3%	-74.7%	987.74
Singapore		Bullish	Bearish	Bullish	Bullish	-7.4%	-43.7%	-47.2%	1,806.02
Sth Africa		Bullish	Bearish	Bullish	Bullish	+3.4%	-36.7%	-43.4%	22,220.76
Taiwan		Bullish	Bearish	Bullish	Bullish	-14.6%	-43.4%	-45.4%	4,477.38
Thailand		Bullish	Bearish	Neutral	Bullish	+1.6%	-38.9%	-51.0%	459.06
Turkey		Bullish	Bearish	Bullish	Bullish	-14.7%	-40.8%	-62.4%	26,470.08
Venezuela	59%	Bullish	Bearish	Neutral	Bullish	-2.2%	-7.6%	-8.4%	35,187.85

One Year Forecasts predict the probability that a stock-market will rise over the next year. Investors should seek to invest in markets with forecasts of 60-100%, while avoiding markets with forecasts of 0-40%. Bullish = Favourable. Bearish = Unfavourable.

Page 2 International Investor

World Stockmarket Outlook

Portfolio Performance over 2008

Our portfolio of *Recommended Investment Funds* fell 29.3% in value (in NZ dollar terms) over the last twelve months. The NZ dollar has fallen 24.7% against the US dollar over the last year, partially offsetting the significant decline in world share prices over the period.

In NZ dollar terms, our portfolio rose 12.7% in 2006 but fell 6.7% during 2007, so our three year return is currently a *loss* of 25.7%.

Current Outlook

The great - but widely ignored - stockmarket rally of 1932-37 (the third largest rally in history, up 372%, but with the highest annual rate of appreciation of 36% per annum) occurred over five years, starting in the second year of the decade long Great Depression.

While economic growth is important at driving corporate profitability and stockmarket returns *over the very long term*, it is not the most important factor determining stockmarket returns over periods of up to 5 or 10 years.

Stockmarket returns are, by definition, the *end* value of one's investments (plus income received) divided by the *starting* value of those investments. The easiest way to increase this ratio is lower the denominator - the *starting value* of the investments. The 1929-1932 stockmarket crash did an excellent job of lowering share valuations, so that share prices then boomed from 1932 to 1937 despite the continued economic contraction and severe business conditions under which companies sought to survive!

The recent decline in world shares prices since mid 2007, and especially during September/November 2008, has again produced a period of historically low share valuations.

In today's market, those current low valuations may again prove to be the most important factor determining *future* stockmarket returns. Therefore we are remaining fully invested in the recommended funds.

Recommended International Investment Funds

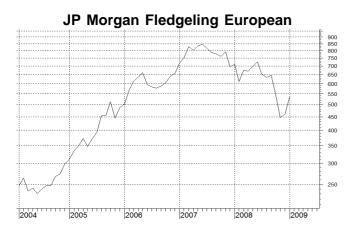
Share Buy-Backs

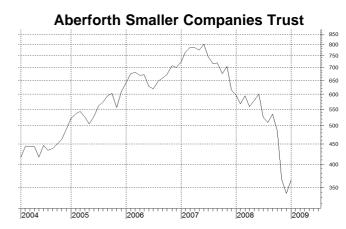
Fidelity European Values plc bought back a further 470,300 shares in five transactions over the last month, returning £4.9 million to investors.

JP Morgan European Fledgeling Investment Trust plc repurchased 121,000 shares on-market at 524.7 pence per share.

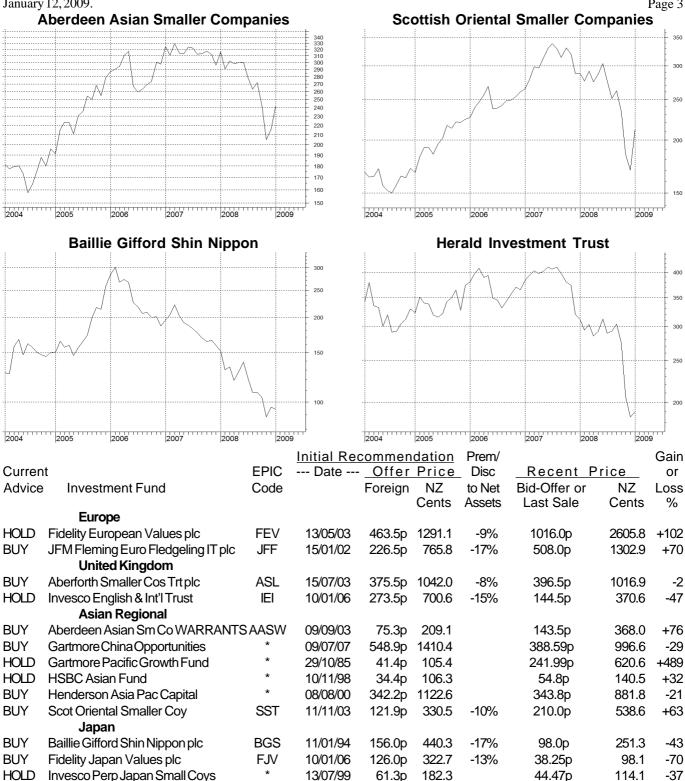
Invesco English & International Trust plc bought back 36,000 shares on-market at 117 pence.

Private Equity Investor plc acquired 7,769,733 shares at 225.2295 pence via its off-market tender offer. This reduces the issued capital to 34,953,675 shares.









The average Gains/Losses of all current investments from initial recommendation is +49.0%. This is equal to an average annual rate of +5.7%, based upon the length of time each position has been held. The average annual rate of gain of ALL recommendations (both the 17 current and 46 closed out) is +9.3%.

12/04/94

13/08/91

12/10/04

11/12/01

HRI

PEQ

209.4

184.0

820.1

420.2

-23%

-40%

81.1p

61.7p

310.8p

122.5p

126.2-133.8p

250.96p

193.5p

134.5p

333.4

643.7

496.3

345.0

+59

+250

-39

-18

Korea

Baring Korea Trust

* United Kingdom based Unit Trust

International

Herald Investment Trust

Private Equity Investorplc

Aberdeen Emerging Markets

HOLD

HOLD

HOLD

BUY

Other Shares and Warrants

Alternative investments in the UK listed investment trust warrants recommended above include Aberdeen Asian Smaller Companies shares at 242 pence (trading at an 11% discount to net asset value).

Page 4 International Investor

Investment Fund Survey

Current Advice	Investment Fund	Risk Rating	Superi- ority Rating	Market Correla- tion	Perfo 36 mth	orma 12 mth	ance 3 mth	Current Advice	Investment Fund	Risk Rating	Superi- ority Rating	Market Correla- tion	Perfo 36 mth	orma 12 mth	ance 3 mth
	<u>INTERN</u>	ATION	<u>IAL</u>						ScotWid.IntEquityTracker ScotWid.StockmarketGth	Medium Medium	+3% -0%	0.59 0.98	-9	-24 -28	-13 -19
	Australian bas	ED LINIT	Tpus	TS					ScotWid. StrategicGth	Low	-1%	0.97		-23	-16
	AMP FLIInternational	High	-6%	0.91	-32	-28	-17		Singer & Freidlander Global	Medium	+0%	0.90	-14	-27	-15
	AdvanceInt'IShareMB	Very High	-2%	0.95	-25	-34	-19		Solus MM International	Medium	-1%	0.96		-25	-13
	Advance International	Medium	-4%	0.92	-21	-26	-13		Threadneedle Global Select UBS Global Optimal	Medium Medium	+1% -3%	0.96 0.95		-21 -23	-9 -15
	BTInternational	Medium	-4%	0.94	-19	-22	-12							-23	-15
	Commonwealth Int'l Share	High	+0%	0.86	-11	-24	-13		Australian Lister						
	Gold Sachs International	Medium	+1%	0.92	-9	-25	-9 24	Avoid	Platinum Capital	High	-11%	0.56	-38	-24	-6 -16
Avoid	Invesco Global Matrix MLC Aust - Platinum Gbl	Very High Medium	-5% -8%	0.85 0.69	-47 -31	-48 -23	-31 -2	Avoid	Templeton Global	VeryHigh	-9% T	0.82	-37	-32	-16
	MLCMKeyGlobalShare	High	-2%	0.96	-22	-29	-16		New Zealand Liste						
Buy	NAFM Inv Trt - Global	Low	+7%	0.75	21	7	-1		WorldIndexFund	Medium	-4%	0.86	-21	-25	-15
	Perpetual Fid. Intern'l	Low	-2%	0.90	-4	-9	-8		United Kingdom based	LISTED IN	IVESTM	ENT I R	UST	3	
	Perpetual ICSav-Int'l	VeryLow	-1%	0.52	-5	-10	-8 4		Absolute Return Trust	Medium	+1%	0.61		-36	-35
	Platinum International	Low	-5% - T	0.67	-13	-6	4		Alliance Trust	Medium	-3%	0.91	-16	-23	-10
	N EW Z EALAND BA	-	_					Avoid	Anglo & Overseas Trust Bankers Investment	Medium Medium	-7% +2%	0.82 0.90	-17 -7	-19 -22	-13 -15
	AMP International Share	Very High	+0%	0.90	-33	-37	-25 -11		Blue Planet W/wide Fin.	VeryHigh	+2%	0.90	-54	-69	-44
	AMP Passive Int'l Share ASB World Shares	Medium High	-2% +0%	0.86 0.92	-12 -17	-20 -26	-11 -19		Brit Empire Securities	Medium	-1%	0.71	-23	-21	-21
	ING International Share	Medium	-2%	0.89	-16	-21	-12		Brunner Invest. Trust	VeryHigh	+4%	0.97	-20	-37	-27
	NZGuardian Global	Very High	-5%	0.82	-38	-34	-27		Caledonia	Medium	-1%	0.57	-24 -0	-30	-28 -6
	Thoroughbred Int'l Equ.	Medium	-1%	0.95	-11	-21	-12		Capital Gearing Trust EPGlobal Opportunities	VeryLow Medium	-2% -2%	0.47 0.79	-0 -15	-0 -16	-о -11
	United Kingdom b	BASED U 1	NIT TR	USTS					Edinburgh Investment	Low	-5%	0.82	-17	-29	-13
Avoid	AXA Framlington Financial	High	-10%	0.89	-39	-37	-23	Buy	Edinburgh Worldwide	VeryHigh	+7%	0.94	-32	-42	-31
	AXAGlobalGrowth	Medium	+1%	0.98	-12	-24	-13		Electric & General	Medium	+0%	0.93	-10	-24	-12
	Aberdeen Ethical World	Medium Medium	+4% +4%	0.96 0.96	-5 -2	-22 -20	-15 -13		EstablishmentIT	Medium	-5%	0.69 0.94	-23 -9	-33 -28	-17 -17
	Aberdeen World Equity Aegon Global Equity	Very High	+4%	0.96	-2	-20 -42	-13 -26		Foreign & Colonial Gartmore Global	Medium Medium	+2% +6%	0.94	-9 1	-28 -21	-17 -15
	Artemis Global Growth	Very High	+6%	0.97	-12	-37	-24	Avoid	IIMIA Invest Trust	High	-11%	0.82	•	-48	-35
	BG International	High	+4%	0.95	-7	-24	-17		JPMFOverseas	High	+1%	0.96	-24	-31	-18
	Bank Ireland British & Oversea	Medium	-5%	0.95	-18	-17	-10		Jupiter Global Green	High	+3%	0.76	-16	-42	-35
	Baring Global Growth Blackrock Overseas	Medium Medium	+2% +3%	0.97 0.93	-10	-22 -24	-11 -11		Jupiter Primadona	Medium	+5% -3%	0.78 0.81	0 -20	-41 -36	-19 -25
	CF Canlife International Gth	Medium	+3%	0.93		-24	-8	Avoid	Law Debenture Corp. Majedie Investment	High Medium	-3% -9%	0.61	-20 -47	-55	-25 -41
	CSMMInternational Growth	Medium	+0%	0.93		-26	-12	71000	Martin Currie Portfolio	High	+4%	0.96	-10	-32	-24
	Cavendish Worldwide	Medium	+1%	0.97	-12	-28	-16		MidWynd InvestTrust	High	+2%	0.89	-22	-29	-27
	Cazenove MM Global	Medium	+1%	0.97		-17	-10	Buy	Monks Investment	VeryHigh	+9%	0.94	-17	-37	-28
	Cler Med International F & C Global Growth	Medium High	+2% +1%	0.98 0.96	-15	-25 -28	-14 -18	Buy Avoid	MurrayInternational NewStar	Medium Medium	+7% -12%	0.79 0.43	7 -52	-10 -53	-12 -44
	Fidelity International	Medium	-0%	0.98	-13	-26 -27	-13	Avoid	Pantheon International	Very High	-12%	0.45	-69	-53 -72	-70
	First State Global Opps	Medium	+3%	0.92	-10	-21	-9		Personal Assets Trust	VeryLow	-3%	0.79	-2	-8	-10
	Gartmore Global Focus	Medium	+3%	0.90	-5	-27	-12		RIT Capital Partners	VeryLow	+5%	0.48	1	-13	-24
	HSBC Global Fund of Funds	Medium	-0%	0.94	_	-21	-10		RufferInvestmentCoy	VeryLow	+5%	0.49		17	2
	Halifax International Growth Henderson Global Care Growth	Medium Medium	+0% +4%	0.98 0.94	-9 -0	-25 -21	-13 -13		SVM Global Scottish American Inv.	Medium High	+2% -6%	0.58 0.88	-28 -40	-47 -47	-36 -34
	Henderson Ind of the Future	Medium	+4%	0.94	0	-21	-14		Scottish Invest, Trust	Medium	+2%	0.96	-40 -7	-25	-13
	Henderson International	Medium	+4%	0.95	-4	-26	-14	Buy	Scottish Mortgage & Trt	Very High	+9%	0.97	-24	-46	-32
	Insight Global Equity	Medium	+0%	0.98	-7	-24	-13	Avoid	Secs Trust of Scotland	Medium	-7%	0.83	-28	-35	-17
	Invesco Perp Int'l Equity Invesco Perp International	Medium	-1%	0.98 0.95	-13 -7	-28 -15	-14 -9		WitanInvestmentCoy	Medium	-1% -	0.95	-15	-27	-16
	Invesco Perp World Growth	Low Medium	-2% +1%	0.98	-7 -9	-15	-9 -13	Uni	ITED K INGDOM BASED I NVE	STMENT I	RUSTS	- Spli	T CA	PITA	٩L
	InvestecGlobal(exUK)	Medium	+2%	0.94	·	-27	-11	Buy	AssetManagement	VeryHigh	+29%	0.35	204	20	24
Buy	Investec Global Energy	Very High	+16%	0.76	-2	-26	-24								
	InvestecGlobal Equity	Medium	+2%	0.96	40	-27	-10		INTERNATIONA	<u>L SM/</u>	<u> ALLE</u>	<u>:R C</u>	<u>os</u>		
Avoid	JMP Global Financials JPM Global	Very High Medium	-9% -2%	0.92 0.96	-42 -17	-46 -24	-31 -14		UNITED KINGDOM	DAGED II	Іміт Тр	пете			
Buy	Jupiter Ecology	High	+8%	0.93	9	-30	-14		Invesco Perp Global Small Cos	Medium	+2%	0.88	-9	-29	47
	Jupiter Financial Opps	VeryLow	-6%	0.29		-1	11		McIlroy & Wood Smaller Coys	Medium	+2%	0.81	-9	-29	-17 -23
	L&G (Barclays) Worldwide	Medium	+0%	0.99	-13	-24	-14		UNITED KINGDOM BASED				пет		_0
	L&G Global 100 Index	Low	-0%	0.90	40	-16	-7								22
	L&GGlobalGrowth L&GWorldwide	Medium Medium	-1% +1%	0.95 0.96	-10 -11	-24 -26	-11 -15	Avoid	F & C Global Small Cos OryxInt'I Growth	High Medium	+3% -13%	0.79 0.72	-19	-24 -62	-23 -44
	Lincoln Global	Medium	-3%	0.97	-16	-24	-13		- 7		.0,0				• •
	M&GGlobalLeaders	High	+4%	0.97	-14	-32	-20		UNITED	STA	TFS				
	MLC Global Equity	Medium	-2%	0.98	-20	-27	-18								
	MSDW Global Brands Martin Currie Global	VeryLow Medium	+1% +2%	0.84 0.96	9 -9	-6 -28	-2 -16		A USTRALIAN BA	SED U NIT	r Trus	TS			
	NFUMutualGlobalGrowth	VeryLow	+2% -2%	0.96	-9 -8	-28 -22	-10		BTAmerican Growth	Medium	+2%	0.79	-12	-18	-15
	NatWestInternationalGrowth	Medium	-0%	0.94	-11	-23	-12		UNITED KINGDOM	BASED U	NIT TR	USTS			
	Neptune Global Equity	High	+10%	0.92		-39	-22		AXAAmerican	High	+3%	0.85	-9	-18	-12
	New Star Active Portfolio	High	+0%	0.94		-34	-17		AXA Framlington American Gth	Medium	+1%	0.84	-12	-19	-13
	New Star Global Equity Ret A New Star Global Financial	Medium	-8%	0.89	-23 -14	-25 -42	-12 -10		Aberdeen American Growth	Medium	+2%	0.87	-6	-13	-12
	New Star Global Strategic Cap	Medium High	-0% -7%	0.83 0.88	-14	-42 -49	-19 -34		Aegon American	High	-1%	0.85	-27	-31	-21
, .void	New Star Tactical Portfolio	Medium	-2%	0.81		-42	-22		BG American CF Canlife North American	Medium Medium	+3% +1%	0.72 0.84	-16 -9	-19 -14	-17 -11
	Newton Global Opportunities	High	+4%	0.92		-33	-15		CISUS Growth	High	+1% -1%	0.93	-9 -21	-14 -21	-11 -17
	Newton International	High	+2%	0.97	-13	-28	-15		F&C North American 1	Medium	+0%	0.86	-13	-17	-11
	Norwich International Index	Medium Medium	+1%	0.90	-8 -21	-20 -36	-12 -24		Fidelity American	Medium	+1%	0.89	-12	-16	-8
	Norwich World Leaders Old Mutual Global Equity	Medium High	-2% +2%	0.87 0.96	-21 -13	-36 -26	-24 -16		FrankTempUS Equity	Medium	+1%	0.89		-16	-11
	Prudential Global Growth	Medium	-4%	0.97	-19	-28	-15		GAMNorth America Gartmore US Growth	Low Medium	-1% +4%	0.78 0.81	-8	5 -17	-6 -8
	PrudentialInt'lGrowth	Medium	-4%	0.95	-16	-24	-11		Gartmore US Opportunities	High	+1%	0.88		-23	-o -11
	Rathbone Global Companies	High	+5%	0.79	-18	-40	-29		HSBC American Growth	High	-0%	0.89	-20	-22	-16
	SJP International SWIP Global	Medium Medium	+3% -0%	0.97 0.96	-11	-20 -24	-11 -15		HSBC American Index	Medium	-0%	0.70	-15	-18	-12
	SWIPGlobal SRI	Medium	-0% -3%	0.96	-11 -22	-24 -31	-15 -18		Henderson North American	Medium	+2%	0.88	-13 -26	-19 -20	-13 -12
	Scot Wid. Global Growth	Medium	-3%	0.96	-16	-21	-14		InvescoPerpUSEquity InvestecAmerican	Medium High	-6% +2%	0.85 0.89	-26 -15	-20 -23	-12 -14
	Scot Wid. Global Select Gth	Medium	+0%	0.95	-9		-14			y.ı	⊤∠ /0	0.09	13	20	

January 12, 2009. Page 5

Current Advice	Investment Fund	Risk Rating	Superi- ority Rating	Market Correla- tion	Per 36 mth	forma 12 mth	nce 3 mth	Current Advice	Investment Fund	Risk Rating	Superi- ority Rating	Market Correla- tion	Per 36 mth	forma 12 mth	3
	JPMUnited States Growth	Medium	+1%	0.86	-12	-16	-10		Blackrock Growth Portfolio	Medium	+2%	0.72	-14	-31	-18
	Jupiter North America L&G North American	Low Medium	+3% +1%	0.65 0.91	-4 -9		-14 -11		BlackrockUK BlackrockUKDynamic	Medium Medium	-2% +3%	0.57 0.63	-33 -17	-38 -37	-25 -26
	L&GUSIndex	Medium	-0%	0.95	-14	-18	-11		CF Canlife Growth	Medium	+1%	0.93	-17	-29	-16
Avoid	Legg Mason US Equity Lincoln North American	Very High Medium	-12% +0%	0.87 0.88	-51 -15	-43 -15	-22 -13		CISUKFTSE-4-GOODTracker CISUKGrowth	Medium High	+0% +1%	0.94 0.92	-18 -16	-31 -32	-18 -19
	LivVictoriaUSGrowth	High	-1%	0.91	-20	-22	-15		CSAlphaGrowth	High	-3%	0.86		-33	-21
	M&G North American Value MSDW UK Equity	Very High High	-5% +6%	0.89 0.83	-4	-30 -28	-16 -17		CS MM UK Growth Cazenove UK Growth & Income	Low Medium	-1% -2%	0.75 0.77	-21 -31	-31 -41	-20 -30
Buy	Martin Currie North American	High	+7%	0.75	-9	-22	-18		Cazenove UK Opportunities	Medium	+1%	0.80	-	-34	-24
Buy	Neptune US Opportunities New Star American Portfolio	Low Medium	+8% -3%	0.59 0.78	-27	-14 -33	-1 -17		Cler Med FTSE 100 Dimension UK Value	Medium High	+1% -6%	0.96 0.74		-31 -44	-18 -26
	Newton American	High	+4% +4%	0.81 0.80	-12 -14	-23 -23	-18 -18		F&CBlue F&CFTSE100Tracker	VeryLow	-1% +4%	0.74 0.95	2 -14	-11 -30	-11 -18
	Old Mutual North American Prudential North American	High High	-2%	0.80	-14	-23 -20	-10		F&CFTSE All Share	Medium Medium	+4%	0.95	-14	-34	-21
	SGAmerican Growth SJP North American	High VeryHigh	+3% -2%	0.83 0.82	-16	-19 -23	-14 -15	Avoid	F&C Progressive Growth F&C Special Situations	VeryLow High	-9% -1%	0.29 0.78		-32 -42	-25 -29
	SWIP North American	Medium	-2%	0.77	-16	-18	-10		F&CUK Equity 1	Medium	-0%	0.90	-22	-34	-20
	ScotWid. American ScotWid. American Sel Gth	Medium Medium	+1% +2%	0.90 0.77	-11 -7		-11 -11		F&CUK Opportunities Fidelity Growth & Income	High Medium	-2% -3%	0.76 0.91		-44 -32	-29 -15
	Sing&FriedAmerGrowth	Medium	+1%	0.85	-15	-20	-12		Fidelity Special Situations	Medium	+3%	0.82	-9	-26	-17
	Skandia American Skandia US Equity Blend	High High	+1% -1%	0.87 0.85	-21 -25	-25 -22	-17 -14		Fidelity UK Aggressive Fidelity UK Growth	Medium High	+3% +1%	0.87 0.84	-9 -24	-26 -32	
	Stan Life America	High	+1%	0.83	-18 -8	-24	-14	A	FrankTemGrowth	High	+2%	0.86		-25 -42	-11 -25
	Threadneedle American Gth Threadneedle American Select	Medium Medium	+2% +1%	0.87 0.85	-0	-19 -20	-10 -7	Avoid	FrankTempUKEquity GAMUKDiversified	Very High Medium	-7% -0%	0.79 0.82	-22	-32	
	UBSUSEquity	High	-0%	0.93	-22		-17		Gartmore UK Focus Gartmore UK Growth	VeryHigh High	-5% -1%	0.81 0.86	-43 -32	-51 -40	-34 -27
	UNITED KINGDOM BASED L Edinburgh USTracker						0		Gartmore UK Index	High	+5%	0.88	-9	-31	-19
	JPMF American	Medium Medium	+0% +1%	0.92 0.89	-10 1	-16 -6	-8 -3		Gartmore UK Tracker HSBCFTSE 100 Index	Medium Medium	+1% +1%	0.95 0.95	-15 -15	-31 -30	-18 -18
	LINITED OTATE	0.04	A I	-D -O-	~~				HSBCFTSE250Index	High	-0%	0.78	-27	-40	-26
	UNITED STATES				<u> </u>	!			HSBC FTSE All Share Index HSBC Growth Fund of Funds	Medium Low	-0% +1%	0.95 0.78	-22	-34 -23	-21 -14
	United Kingdom								HSBCUKFreestyle HSBCUKGth&Inc	Medium Medium	+1% -2%	0.86 0.92	-27	-34 -33	-19 -18
	F & C US Smaller Coys Fidelity American Spec Sits	High Low	-1% -6%	0.88 0.62	-15 -20		-15 -10		Halifax Special Situations	High	-0%	0.92	-28	-37	-23
	Gartmore US Smaller Coys	High	-3%	0.89	-27	-26	-22		Halifax UK All-Share Index Halifax UK Equity Income	High Medium	+1% +0%	0.94 0.95	-19	-32 -28	-19 -16
Buy	JPMUS Smaller Companies Legg Mason US Smaller Coys	High Medium	-3% +17%	0.71 0.78	-17 -8	-25 -13	-16 -19		HalifaxUKFTSE100Index	High	+3%	0.90		-31	-18
	SWIP North American Small Cos Schroder US Small & Mid Cap	Low Low	-1% +4%	0.64 0.81	-8		-11 -10		HalifaxUKGrowth Henderson Mainstream UK	Medium Medium	+0% +1%	0.94 0.91		-32 -33	
	Schroder US Smaller Coys	Medium	+5%	0.82	5	-12	-15		Henderson UK Equity	Medium	-2%	0.91	20	-36 -36	-21 -23
	ScotWid. American Small Cos Threadneedle Amer Small Cos	Low Medium	-1% -2%	0.66 0.79	-9 -11		-11 -10		Insight UK Discretionary Insight UK Dynamic Managed	High High	-1% +2%	0.89 0.83	-28 -21	-33	
	UNITED KINGDOM BASED L								Invesco Perp UK Aggressive Invesco Perp UK Growth	Medium Medium	+0% -2%	0.72 0.88	-12 -22	-25 -32	-8 -14
	F&CUS Smaller Coys	Very High	-1%	0.84	-16		-14		InvestecUKAlpha	High	+4%	0.83		-34	-20
Avoid Avoid	JPMFUS Discovery Renaissance U.S.	Very High Very Low	-9% -13%	0.88 0.42	-40 -36	-33 -40	-30 -28		Investec UKBlue Chip JPM UKActive 350	Medium High	+2% -2%	0.90 0.93	-17	-30 -34	-17 -21
	11 %								JPMUK Dynamic JPM UK Strategic Value	Medium High	+5% +0%	0.89 0.87	-13	-34 -35	-20 -21
1.1	United			4		iE-			JupiterEnvironmental	Medium	-1%	0.71	-23	-41	-30
				ļ		·	600 550		Jupiter Growth & Income Jupiter UK Growth	Medium Medium	+2% +0%	0.72 0.66	-28	-32 -45	-22 -29
-			~~\\\ \\\	į			500 450		Jupiter UK Special Situations	Low	+2%	0.67 0.64	-10 -28	-29 -40	
-				M N/2		1	400 350	Avoid	Jupiter Undervalued Assets L&G (Barclays) 500	Medium Medium	-3% -8%	0.75	-28 -43	-40 -47	-27 -32
	mary my	<i>A</i>					300 250		L&G (Barclays) Mkt Tracker L&G Growth	High High	+0% +6%	0.92 0.88		-33 -31	-20 -19
	~~~~~~~~~~~~~~~~~~~~~~~~~~~~~~~~~~~~~~			<u> </u>		1	200		L&GUK100Index	Medium	+0%	0.95		-30	-17
M	W W			ļ			100		L&GUKIndex LazardUKAlpha	Medium High	+1% -1%	0.88 0.89	-21	-34 -35	-20 -20
film	V	1		1		- 1 E .	050 000		Legg Mason UK Equity Lincoln Growth	Medium High	-3% +1%	0.92 0.91	-17	-31 -32	-17 -19
					1		950		Lincoln Opportunties	High	-1%	0.75		-37	-27
				<b> </b>		Mi E	900		Liv Victoria Growth M&G Growth Portfolio	Very High Medium	+4% +1%	0.85 0.77	-19	-35 -30	-21 -17
11						1 1	850	Disc	M&GIndexTracker	Medium	-2%	0.76	-30 -3	-31 -29	-19
				<u></u>		IT	800	Buy	M&G Recovery M&G UK Growth	Medium Medium	+7% +5%	0.84 0.91	-3 -3	-25	-15
2003	2005  2006	2007		2008	777	20			M & G UK Growth Portfolio MLC UK Equity	Medium High	-0% -1%	0.76 0.88	-28	-32 -39	
	UNITED	KING	DOM	1					MSDWUKIndexLinked	VeryLow	+1%	0.04	16	1	-7
	United Kingdom			•					Marlborough UK Equity Income Marlborough UK Leading Cos	High High	+3% +4%	0.86 0.80		-33 -27	-18 -14
	AXA Ethical B	High	-5%	0.76	-29	-39	-22		Martin Currie UK Equity Inc Martin Currie UK Growth	High High	-6% -1%	0.85 0.90	-23	-40 -30	-24 -20
	AXA Framlington UK Growth AXA UK Equity Income	High Modium	+4% -1%	0.86	-16 -16	-32 -29	-22 -15		McHattie Warrant Alert	Low	-4%	0.44	-32	-43	-28
	AXAUKGrowth	Medium High	+1%	0.94 0.91	-25	-38	-22		NFU Mutual UK Growth NatWest Equity Income	Low Medium	-1% -1%	0.85 0.90	-22	-33 -26	
	AXAUKOpportunities AXAUKTracker	High Medium	+1% +1%	0.87 0.96	-22 -21	-36 -32	-21 -20		Nat/West Growth	Medium	+3%	0.90	-9	-27	-15
A	AberdeenUKGrowth	High	+4%	0.91	-13	-36	-20		NatWest UK Specialist Equity Neptune UK Equity	Medium Medium	+1% +4%	0.80 0.82		-35 -22	-22 -14
Avoid	Aberdeen UK Mid-Cap Aberdeen UK Opportunities	Medium Medium	-11% -3%	0.74 0.84	-77	-43 -35	-25 -21	Avoid Avoid	NewStarHiddenvalue NewStarSelectOpportunities	High Medium	-7% -15%	0.66 0.67	-45 -54	-56 -49	-38
Buy	Aegon UK Equity Growth	Medium	+7%	0.88	-6 -27	-30	-18		New Star UK Alpha	Very High	+3%	0.80	-25	-40	-29
	Allianz Dres UK Growth Allianz Dres UK Index	High Medium	+0% +1%	0.88 0.94	-27 -17	-38 -32	-26 -19	Avoid Avoid	New Star UK Growth New Star UK Strategic Cap	Very High Medium	-9% -11%	0.78 0.52	-46	-47 -52	-30 -39
	Allianz UK Equity Income Allianz UK High Alpha	High High	-4% -1%	0.90 0.86		-36 -43	-19 -28		NewtonGrowth	Low	+3%	0.87	-2	-23	-17
		High	-3%	0.85		-42	-22		Newton UK Oportunities	Medium	+5%	0.91	0	-23	
	Artemis Capital	0			c-				Norwich Blue Chip Tracking	Medium	-0%	0.74	-20	-32	
	ArtemisUKGrowth ArtemisUKSpecialSits	Medium Medium	-3% +2%	0.80 0.90	-25 -11	-33	-21 -17		Norwich UK Equity	Medium	+1%	0.68	-12	-29	
	ArtemisUKGrowth	Medium	-3%	0.80		-33 -29 -32	-21								-27 -27

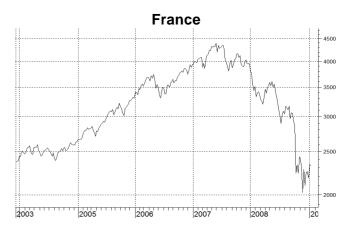
Page 6 International Investor

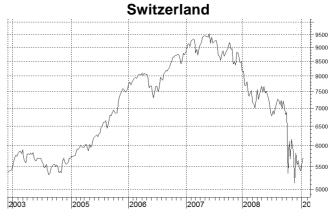
Current Advice	Investment Fund	Risk Rating	Superi- ority Rating	Market Correla- tion	Perf 36 mth	orma 12 mth	ance 3 mth	Current Advice	Investment Fund	Risk Rating	Superi- ority Rating	Market Correla- tion	36	ormance 12 3 mth mth
	Norwich UK Inc & Gth	Medium	-1%	0.59		-28	-18		Artemis New Enterprises	Low	+6%	0.82	-14	-26 -20
	Norwich UK Index	Medium Medium	-1% -3%	0.71 0.90	-21 -27	-33 -36	-19 -20	Buy Buy	Artemis UK Smaller Coys BG British Smaller Coys	High	+7% +9%	0.87 0.90	-39 -15	-50 -37 -29 -25
	Old Mutual Equity Income Old Mutual Ethical	High	-5%	0.80	-32	-37	-20 -21	Buy	Baring UK Small Coys	Low Medium	+7%	0.90	-22	-33 -26
	Old Mutual UK Select Equity	Medium	-3%	0.89	-28	-36	-20	D	CF Canlife UK Small Coys	Medium	-2%	0.84	-50	-41 -29
Buy	Pru Equity Income Pru Growth	Medium High	-3% +8%	0.87 0.84		-30 -25	-15 -17	Buy Buy	CS Smaller Companies CS UK Mid 250	Medium Low	+9% +7%	0.93 0.82	-19 -17	-38 -29 -31 -19
- ,	PrudentialUKGrowth	High	-1%	0.94	-22	-34	-19	,	CavendishAIM	Low	-3%	0.66	-47	-50 -36
Avoid	Prudential UK Index Rathbone Spec Situations	Medium High	-0% -21%	0.85 0.61	-25 -62	-30 -52	-18 -32	Buy	Cavendish Opportunities Cazenove UK Smaller Coys	Medium Medium	+1% +9%	0.83 0.81	-50 -25	-52 -42 -43 -36
717010	Royal London UK Equity	Medium	+3%	0.95	-13	-32	-19	20,	Dimensional UKSmaller Coys	Medium	+6%	0.89		-37 -26
	RoyalLondonUKGrowth SGUK350	High VeryHigh	+3% +1%	0.91 0.72	-18 -32	-35 -43	-23 -17	Buy Buy	F&CUK Mid-Cap F&CUK Smaller Companies	Medium Medium	+7% +8%	0.87 0.92	-28	-36 -26 -41 -33
	SGUKGrowth	High	-5%	0.85	-31	-39	-19	Day	Gartmore UK & Irish Small Cos	Medium	+1%	0.87	-41	-46 -38
Avoid	SG UK Special Opps SJP Equity Income	High Medium	-7% +1%	0.63 0.86	-38	-46 -27	-25 -18		HSBC UK Smaller Companies Halifax Smaller Companies	Medium Low	-1% +4%	0.93 0.90	-45 -29	-45 -31 -37 -27
	SJPRecovery	Medium	-3%	0.84		-23	-14	Buy	Henderson UKSmall Coys	High	+7%	0.93	-31	-43 -31
	SJPTracker SJPUK High Income	Medium Low	+2% +5%	0.94 0.88		-32 -19	-19 -10		Insight UK Small Cap Invesco Perp UK Small Coys	Low Medium	+4% -1%	0.90 0.84	-29 -48	-37 -27 -52 -37
Buy	SVMUK100 Select	Medium	+8%	0.81	-3	-28	-17	Buy	Invesco Perp UKSmall Cos Equ.	Medium	+10%	0.94	-16	-34 -25
	SVMUKAlpha	Medium	+3%	0.84	44	-33	-13	Buy	Investec UK Smaller Cos	Medium	+11%	0.84	-20	-36 -32 -46 -36
	SVMUKOpportunities SWIPFinancial	Very High Very High	-2% +0%	0.76 0.84	-44 -31	-56 -45	-35 -29	Buy	JPMUKSmallerCompanies JupiterUKSmallCos	Medium Low	+7% +3%	0.92 0.61	-34 -40	-46 -36 -50 -40
	SWIPUK Opportunities	Medium	+6%	0.78	-12	-30	-25	Buy	L&GUKSmall Coys	Medium	+8%	0.94	-26	-34 -29
	Schroder UK Alpha Plus Schroder UK Mid 250	High Very High	+4% -1%	0.86 0.76	-29	-37 -42	-26 -26	Buy	Lazard UK Smaller Companies Liontrust Intellectual Capital	High VeryLow	+7% -4%	0.95 0.15		-44 -33 -29 -21
	SchroderUKSelectGrowth	High	-4%	0.88		-42	-26	Buy	M&G Smaller Companies	Medium	+10%	0.88	-28	-43 -33
	Scot Wid. UK All Share Track Scot Wid. UK Growth	Medium Medium	-2% +2%	0.68 0.82	-32 -19	-32 -32	-21 -21	Buy	Marlborough Special Situations Marlborough UK Micro Cap Gth	Low Low	+8% +4%	0.82 0.74	-18 -20	-40 -29 -39 -29
	ScotWid.UKTracker	Medium	+1%	0.90	-16	-31	-20	_	Norwich UK Smaller Cos	Medium	+4%	0.93	-33	-39 -30
Avoid	Skandia UK Equity Blend Solus UK Flagship	High Medium	-7% +4%	0.86 0.92	-39	-43 -29	-26 -18	Buy Buy	Old Mutual UK Select Mid Cap Old Mutual UK Select Small Cos	Low Medium	+9% +12%	0.78 0.84	-11 -8	-36 -20 -36 -25
	Solus UK Special Situations	High	+1%	0.89	-26	-40	-28	Buy	Prudential Smaller Companies	Medium	+8%	0.93	-30	-43 -33
	Stan Life UK Equity Gth Stan Life UK Opportnities	High High	+5% +5%	0.83 0.63	-15 -18	-33 -34	-24 -27		Rathbone Smaller Coys SG UK Smaller Companies	Low Medium	+2% +2%	0.82 0.84	-32 -39	-40 -30 -42 -28
	TU British	High	-1%	0.90	-30	-39	-24	Buy	SWIPUKSmallerCompanies	Medium	+8%	0.92		-44 -32
Buy	Threadneedle UK Accel. Threadneedle UK Growth & Inc	High Medium	+9% +0%	0.89 0.94		-30 -31	-18 -17		Schroder UK Smaller Coys Scot Wid. UK Smaller Coys	Low High	+3% +4%	0.88 0.95	-33 -39	-43 -32 -46 -32
	Threadneedle UKOverseas Earn.	Medium	+0%	0.94		-30	-17	Buy	Stan Life UK Smaller Cos	Medium	+18%	0.80	-8	-35 -30
	Threadneedle UK Select Tilney Growth Portfolio	Medium Medium	+3% +1%	0.91 0.91		-32 -27	-18 -16	Buy Buy	Threadneedle UK Mid 250 Threadneedle UK Smaller Cos	Medium Medium	+11% +8%	0.83 0.94	-25	-32 -23 -38 -29
	TilneyIncome & Growth	Low	-1%	0.89		-24	-14	,	UBSUKSmallerCompanies	Medium	+3%	0.81	-43	-54 -41
	UNITED KINGDOM BASED L								Unicom UK Smaller Coys UNITED KINGDOM BASED	Low	+0%	0.75 ENT <b>T</b> E	-32 -32	-38 -27 2
Avoid Avoid	3iGroup AdvanceUK	Low VeryLow	-11% -7%	0.14 0.38	-67 -42	-73 -47	-67 -38		Aberforth Smaller Coys	Medium	+2%	0.91	-43	ر -40 -30
	Albany	Medium	+0%	0.69	-20	-33	-23	Avoid	Active Capital Trust	Very High	-9%	0.72	-77	-77 -63
Avoid Avoid	Aurora Invest Trust British American IT	VeryHigh VeryLow	-13% -13%	0.59 0.25	-56 -47	-51 -41	-38 -33	Buy Avoid	Blackrock Smaller Coys Chelverton Growth Trust	VeryHigh VeryLow	+18% -19%	0.88 0.04	-34 -54	-44 -41 -59 -25
	British Assets	High	-3%	0.85	-31	-33	-19		Dunedin Smaller Coys IT	High	+5%	0.81	-38	-36 -30
Avoid	British Portfolio Trt City Merchants High Yld	High Low	-3% -13%	0.81 0.51	-36 -44	-44 -41	-31 -32	Buy	Eaglet Investment Trust Framlington Innovation	VeryLow VeryHigh	-4% +7%	0.49 0.80	-35 -50	-41 -22 -53 -47
	Cityof London	Low	-2% -6%	0.72 0.75	-15	-25 -37	-14 -21		Gartmore Fledgling Indx	Medium	-3%	0.87 0.55	-50 -48	-45 -36 -47 -38
	Dunedin Income Growth Edinburgh UK Tracker	High High	+0%	0.75	-20	-31	-21 -18	Avoid	Gartmore Small Coys Henderson Opportunities	Low Medium	-3% -13%	0.53	-40	-47 -36 -62 -53
	F&C Capital & Income F&C UK Select Trust	High	+1% -4%	0.78 0.60	-22	-32 -46	-20 -31	Buy	Henderson Smaller Cos Invesco England	Very High Very High	+14% +5%	0.84 0.84	-46 -54	-52 -45 -61 -47
	Fidelity Special Values	High High	+2%	0.76	-11	-23	-10	Buy	InvescoPerpUKSmaller	VeryHigh	+14%	0.90	-26	-39 -30
Avoid Avoid	Finsbury Growth Gartmore Growth Opps	Medium VeryLow	-7% -12%	0.79 0.00	-32 -24	-34 -30	-16 -26	Buy Buy	JPMF Smaller Cos Montanaro UK Small Coys	Very High Medium	+13% +7%	0.86 0.78	-40 -37	-48 -39 -40 -37
Avoid	GlasgowIncomeTrust	Very High	-16%	0.51	-61	-58	-44	Duy	Osprey Small Cos Income	Medium	-3%	0.75	-47	-50 -39
Avoid	Hansa Trust Henderson High Income	High Medium	+2% -13%	0.38 0.65	-31	-40 -36	-39 -20	Buy Buy	SVM UK Emerging Fund Schroder UK Mid & Small	VeryLow VeryHigh	+22% +14%	0.21 0.81	-7 -17	-55 -55 -31 -23
Avoid	IndependentInvestTrt	Medium	-9%	0.43	-52	-50	-39	Avoid	Shires Smaller Coys	Medium	-19%	0.46	-77	-70 -54
	InvescoIncome Growth JPMF Claverhouse	Medium Verv High	-2% -0%	0.73 0.86	-19 -30	-33 -38	-20 -22	Avoid	Std Life UK Small Coys Third Advance Value	VeryLow VeryLow	+3% -23%	0.40 0.01		-23 -29 -33 -10
	JPMF Mid Cap	VeryHigh	-3%	0.73	-43	-48	-34	Avoid	Tillanavarice value	VeryLow	-23/0	0.01		-55 -10
Avoid	London & StLawrence Lowland Investment Co	VeryLow VeryHigh	-5% -8%	0.57 0.67	-18 -49	-25 -54	-18 -39		United	Kingde	om			
	Manchester & London	Medium	-1%	0.50		-30	-26	<u> </u>				ł		7000
	Merchants Trust Murray Income Trust	High Medium	-4% -4%	0.81 0.65	-32 -26	-37 -31	-23 -21				M.A.			6500
Avoid	Principal Capital	VeryLow	-63%	0.01		-80	-67		As.	WW	M.A.	1		
	SVMUK Active SchroderIncome & Grwth	Medium VeryLow	-1% -5%	0.59 0.62	-22 -18	-37 -20	-23 -9	11	Z 10 A	M		W/ 1		6000
	SchroderUKGrowth	Very High	+0%	0.79	-35	-49	-36		, 'V'			ļ¥	A	5500
Avoid	Shires Income Standard Life Eq Inc	Medium Medium	-16% -2%	0.57 0.75	-54	-47 -26	-33 -14		NV			1	- N	
Avoid	Strategic Equity Cap. Value & Income Trust	Low	<b>-40%</b>	0.11	-42	-79 -41	-72 -27		J.M.					5000
Avoid Avoid	Welsh Industrial	High VeryLow	-9% -28%	0.55 0.11	-42	-41 -55	-27 -39		. , N					
	TED KINGDOM BASED INVES	, _		_	тС			\n\	VV			<u> </u>	N	4500
Buy	Ecofin Water & Power(c)	Very High	+35%	0.32	70	-40	-24						LAW	
Avoid Avoid	Equity Partnership M & G Equity Trust -Cap	VeryLow VeryHigh	-15% -27%	0.07 0.67	-52 -86	-63 -84	-54 -60							4000
Avoid	Rights & Issues	VeryLow	-15%	0.25	-44	-61	-37						1	
	UNITED KINGDO	M SM	ΙΔΙΙ	FR (	20	S		2003	2005 2006	2007	1111111	2008	ттт	20
	United Kingdom				,,,,	<u>_</u>			FII	ROPE				
	AXA Framlington UKSmall Coys	BASED U Medium	NII IR +0%	0.91	-46	-50	-36		Australian BA		г Тоне	TQ		
	Aberdeen UK Emerging	Low	-1%	0.88	-37	-39	-29		BTEurope Growth	Medium	+2%	0.88	-6	-27 -17
Buy	Aberforth UK Small Coys Allianz Dres UK Mid-Cap	Medium Medium	+6% +9%	0.97 0.89	-28 -21	-36 -38	-26 -26		Platinum Europe	Medium	-4%	0.71	-19	-21 -17

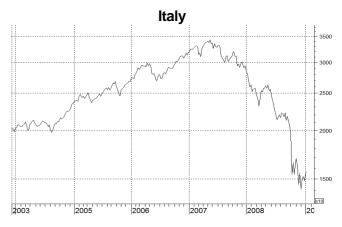
January 12, 2009. Page 7

Current Investment Fund Risk ority Correla- 36 12 3 Advice Rating Rating tion mth mth

	New Zealand ba	SED <b>U</b> NI	T TRUS	TS			
	Tower Spotlight Europe	Very High	+1%	0.70	-17	-27	-22
	United Kingdom e	BASED $U$	NIT <b>T</b> RU	STS			
	AXAEuropeanGrowth	High	+3%	0.93	-7	-29	-12
	AXA Framlington European	High	+5%	0.87	3	-24	-10
	Aberdeen European Opps Aegon European	High Very High	+3% +3%	0.89 0.89	-13	-28 -38	-14 -17
	Artemis European Growth	Very High	+2%	0.90	-20	-41	-19
	BGEurope	Medium	+3%	0.91	-2	-25	-16
Buy	Baring European Croudh	High	+8%	0.84	11	-24	-10
Buy	Baring European Growth Blackrock Cont'l Europe	Very High Medium	+7% +6%	0.93 0.76	1 12	-30 -19	-15 -7
Buy	Blackrock European Dynamic	Medium	+8%	0.75	11	-22	-8
	CFCanlife European	High	+2%	0.87	_	-31	-17
Buy	CISEuropean CSEuro Frontiers	Medium VeryHigh	-0% +11%	0.93 0.66	-8 -31	-26 -58	-13 -41
Duy	CSEuropean	Very High	+1%	0.89	-12	-33	-14
	Cazenove European Portfolio	Medium	+6%	0.91	24	-13	-6
	F&CEuropean1	High	+3%	0.92	-2	-27	-14
	Fidelity European Fidelity European Opps	Medium High	+5% +6%	0.91 0.91	3 -2	-22 -32	-12 -17
	Frank Temp Europe	High	+5%	0.89	-	-25	-12
	Gartmore European Focus	High	+2%	0.92	-8	-28	-13
	Gartmore European Sel Opps	Medium	+6%	0.94	15	-20	-5
	HSBCEuropean Growth HSBCEurotrack 100	High High	+2% +3%	0.93 0.94	-6 -2	-28 -27	-9 -12
	HalifaxEuropean	High	+2%	0.94	_	-27	-12
	Invesco Perp European Equity	Medium	+5%	0.89	9	-20	-7
	InvestecEuropean	High	+3%	0.89	-8	-32	-13
Buy	InvestecPanEuropean JPMEuropean Dynamic	High High	+1% +8%	0.90 0.87	-11 15	-33 -28	-15 -11
Buy	JPM New Europe	Very High	+17%	0.63	-26	-61	-46
Buy	Jupiter Emerging European	Very High	+10%	0.59	-31	-60	-45
	Jupiter European	High	+6%	0.71	1	-25	-17
	L&GEuroIndex L&GEuropean	High High	+3% +2%	0.94 0.88	-3 -5	-28 -24	-12 -10
	LazardEuropeanGrowth	High	+4%	0.91	3	-23	-11
	LeggMason Cont European	High	+0%	0.92	-10	-28	-14
D	Lincoln European	High	+3% +7%	0.91 0.93	-3 13	-26 -23	-12 -11
Buy	Liv Victoria European M&G European	High High	+4%	0.93	-2	-23	-13
	M&GEuropean Index Tracker	High	+6%	0.94	4	-26	-12
_	Martin Currie European	High	+6%	0.93	-2	-30	-14
Buy Buy	Neptune European Opps	High VeryHigh	+11% +17%	0.86 0.55	-11	-22 -58	-13 -39
Buy	Neptune Russia & Gtr Russia New Star European Growth	High	+7%	0.90	4	-23	-13
,	New Star European Leaders	High	+4%	0.91	-4	-27	-11
	New Star European Portfolio	Medium	+2%	0.86	-3	-25	-11
	Newton Continental European Newton Pan-European	Medium Medium	+4% +5%	0.87 0.88	10 6	-20 -21	-9 -12
	Norwich European Equity	Medium	+4%	0.89	·	-20	-8
	Old Mutual European Equity	High	+4%	0.88	-2	-25	-11
	Premier European Growth	Very High	+6%	0.77	-21	-40	-24
	Prudential Euro Index Prudential European	Medium High	+0% +5%	0.92 0.92	-13 6	-27 -22	-14 -7
	RoyalLondonEuropeanGth	Medium	+3%	0.74	3	-23	-8
	SVMContinentalEuropean	High	+6%	0.89	2	-32	-15
	SWIPEuropean	High High	+6%	0.87 0.81	3 -6	-29 -28	-19 -19
	SWIPPanEuroEquity SWIPPanEuropeanSRI	High	+2% +3%	0.85	-6 -5	-26 -27	
	SchroderEuropean	High	+2%	0.91	-8	-28	-12
_	Schroder European Alpha	Medium	+5%	0.91	_	-22	-12
Buy Buy	ScotWid. Euro Select Gth ScotWid. Euroland	High High	+7% +7%	0.85 0.85	3 3	-30 -29	-19 -19
Buy	ScotWid.European Growth	High	+7%	0.87	3	-29	-17
	Sing&FriedEuropeanGrowth	Medium	+3%	0.93	2	-27	-9
	Skandia European Equity Blend	High	+2%	0.92	-8	-29	-14
Buy	Stan Life Euro Equity Gth TU European	High High	+11% +0%	0.74 0.94	23 -14	-18 -30	-6 -16
	Threadneedle Euro Growth	Medium	+3%	0.92	7	-22	-8
	Threadneedle Euro Sel Growth	Medium	+1%	0.93	1	-25	-7
	Threadneedle Pan Euro Gth	Medium	+2%	0.96 0.87	7 -9	-22	-10 -12
	UBSEuropean Equity UNITED KINGDOM BASED L	High	+2%			-28	-12
	3iInfrastructure		+1%	0.06	(051	-22	-31
	Artemis Alpha	VeryLow Low	-4%	0.33	-28	-22	-29
Buy	Baring Emerging Europe	Very High	+16%	0.60	-24	-55	-38
	Blackrock Greater Euro.	Medium	+1%	0.89	-3	-29	-12
Buy	Blue Planet Euro Fin. Charter Pan European	VeryHigh VeryHigh	-3% +8%	0.24 0.82	-55 -3	-65 -27	-45 -18
Juy	Close European Accel.	Very High	-2%	0.29	-5	-72	-65
Buy	Eastern European	Very High	+9%	0.67	-51	-68	-49
	European Assets	Very High	+1%	0.82	-34	-47	-31
Buy	F & C Eurotrust plc Gartmore European	High High	-6% +8%	0.86 0.90	18	-43 -19	-23 -3
-7	Gartmore Irish Small	Very High	-3%	0.70	-32	-43	-29
Α	Henderson Eurotrust	Medium	+6%	0.74	11	-10	-7
Avoid Buy	Invesco Perp European JPMF Russia	Low Very High	-11% +26%	0.53 0.52	-37 -40	-40 -73	-34 -58
Buy	Jupiter European Opps	Very High	+20%	0.82	-20	-73 -44	-32
•	SREurope	Medium	+2%	0.64	-16	-38	-21









Page 8 International Investor

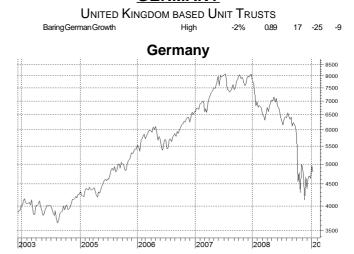
			Superi-	Market	Per	forma	nce					Superi-	Market	Perf	ormar	nce
Current Inv	estment Fund	Risk	ority	Correla-	36	12	3	Current	Investment	Fund	Risk	ority	Correla-	36	12	3
Advice		Rating	Rating	tion	mth	mth	mth	Advice			Rating	Rating	tion	mth	mth	mth

#### **EUROPE SMALLER COS**

#### UNITED KINGDOM BASED UNIT TRUSTS

	Aberdeen European Small Coys	Very High	+3%	0.81		-38	-18
	BG Euro Small Coys	Medium	-1%	0.77	-11	-30	-19
Buy	Henderson European Small Cos	Very High	+9%	0.83	-13	-42	-30
Buy	Insight European Small Cap	Very High	+7%	0.87	-1	-36	-22
	Invesco Perp Euro Smaller Cos	VeryHigh	+4%	0.77	-31	-54	-33
Buy	JPMEuropean Smaller Coys	Very High	+7%	0.84	-8	-37	-20
Buy	Jupiter Euro Spec Sits	Medium	+7%	0.80	13	-23	-13
	Lazard European Smaller Coys	Very High	+1%	0.86		-37	-22
Buy	SWIP Pan-Euro Small Companies	Very High	+8%	0.82	-1	-33	-24
	Schroder Euro Small Coys	High	+3%	0.84	-4	-30	-17
Buy	Threadneedle Euro Small Cos	High	+10%	0.83	14	-25	-15
	UNITED KINGDOM BASED L	ISTED IN	VESTME	ENT T	RUST	S	
	FidelityEuro V.	High	+5%	0.87	-8	-26	-15
Buy	JPMF Euro Fledgling	Very High	+11%	0.70	6	-26	-7
Buy	TREuropean	Very High	+7%	0.83	-21	-44	-21

#### GERMANY



### Next Issue:

The next issue of *International Investor* will be emailed in four weeks time on <u>Monday February 9, 2009</u>. The print version will be delivered later that week, depending upon printing and postal delivery times.