Information and Advice on World Stockmarkets from Securities Research Company's . . .

International Investor

Issue No. 244

www.stockmarket.co.nz

April 11, 2016

Inside International Investor

World Stockmarket Forecasts

Stockmarket	One-Year Forecast	Fundamental Indicators	Technical Indicators	Monetary Indicators	Economic Indicators	Historical 3 mths	l Performance 6 mths	<u>e (in US\$)_</u> 12 mths	Share Index
Australia	54%	Bullish	Bearish	Bullish	Neutral	+7.6%	-3.4%	-18.2%	4,902.57
Austria		Neutral	Neutral	Bullish	Neutral	+5.3%	-4.8%	-8.1%	2,241.17
Belgium	59%	Bullish	Bearish	Bullish	Neutral	+0.1%	-2.2%	-7.7%	3,354.06
Canada	65%	Bullish	Neutral	Bullish	Neutral	+17.5%	-4.3%	-15.7%	13,396.73
Canada Denmark	71%	Bullish	Bullish	Bullish	Neutral	+3.3%	+2.7%	+3.1%	956.91
Finland	60%	Bullish	Bearish	Bullish	Neutral	-0.8%	-2.8%	-9.6%	7,831.37
France	56%	Bullish	Bearish	Bullish	Bearish	+3.8%	-6.8%	-10.5%	3,353.89
Germany	54%	Bullish	Bearish	Bullish	Neutral	+1.9%	-4.4%	-16.4%	9,622.26
Ireland	55%	Bearish	Neutral	Bullish	Bearish	-1.7%	+1.2%	+6.8%	6,189.25
Italy	48%	Bullish	Bearish	Bullish	Bearish	-7.5%	-19.3%	-19.3%	19,165.63
Japan	48%	Bullish	Bearish	Bullish	Neutral	-3.0%	-4.5%	-11.6%	15,821.52
Netherlands		Neutral	Neutral	Bullish	Bearish	+10.2%	-1.4%	-8.0%	434.16
New Zealand		Bullish	Bullish	Bullish	Bearish	+8.2%	+11.9%	-6.7%	1,647.40
Norway		Bullish	Neutral	Neutral	Bullish	+10.0%	-9.3%	-14.1%	615.58
Spain	45%	Bullish	Bearish	Bullish	Bearish	-1.7%	-18.2%	-23.4%	848.93
Sweden		Bullish	Neutral	Bullish	Bearish	+8.1%	-3.4%	-6.8%	778.48
Switzerland	59%	Bullish	Bearish	Bullish	Bullish	-1.2%	-9.1%	-15.2%	7,817.55
Un. Kingdom	57%	Bullish	Bearish	Bullish	Neutral	+2.1%	-10.8%	-15.5%	6,204.41
USA		Bullish	Bullish	Neutral	Bullish	+6.5%	+1.6%	-2.6%	2,047.60
Argentina	50%	Neutral	Bearish	Neutral	Bullish	+3.2%	-28.5%	-36.1%	12,221.87
Brazil	81%	Bullish	Bullish	Bullish	Bullish	+38.8%	+6.7%	-20.5%	50,292.93
Czech Rep.		Bullish	Bearish	Bullish	Bearish	+1.7%	-7.8%	-7.1%	899.33
Chile	65%	Neutral	Bullish	Bullish	Bullish	+16.4%	+2.0%	-11.0%	19,256.07
China	46%	Bullish	Bearish	Bearish	Bullish	-8.0%	-11.4%	-31.6%	2,984.96
Greece	38%	Bearish	Bearish	Bullish	Bearish	-0.0%	-16.8%	-22.2%	561.61
Egypt	49%	Bearish	Neutral	Bearish	Neutral	-4.7%	-12.0%	-27.7%	7,478.74
Hong Kong	55%	Bullish	Bearish	Neutral	Bullish	-0.3%	-9.4%	-25.4%	20,370.40
Hungary	65%	Neutral	Bullish	Bullish	Bearish	+17.0%	+20.9%	+28.0%	26,513.45
India	46%	Bullish	Bearish	Neutral	Neutral	-69.1%	-72.4%	-75.2%	7,668.10
India Indonesia	78%	Bullish	Bullish	Bullish	Bullish	+12.5%	+9.2%	-13.1%	4,846.70
Israel	54%	Bullish	Bearish	Bullish	Neutral	+1.2%	-4.3%	-8.5%	1,250.49
Korea	60%	Bullish	Neutral	Bullish	Bearish	+7.8%	-2.7%	-10.3%	1,972.05
Malaysia	66%	Bullish	Bullish	Bullish	Neutral	+17.3%	+6.4%	-12.7%	1,718.40
Mexico	37%	Bearish	Neutral	Bearish	Bearish	+12.4%	-6.5%	-14.4%	44,859.49
Philippines	61%	Neutral	Bullish	Bullish	Bearish	+13.0%	+0.6%	-13.7%	7,247.20
Poland		Bullish	Neutral	Bullish	Bearish	+15.3%	-9.3%	-13.0%	47,556.03
Portugal	63%	Bullish	Neutral	Bullish	Neutral	+2.3%	-5.2%	-7.7%	2,394.73
Russia	78%	Bullish	Bullish	Bullish	Bullish	+19.7%	-0.0%	-9.5%	1,877.27
Singapore		Bullish	Bullish	Neutral	Bullish	+9.2%	-3.2%	-18.0%	2,808.32
Sth Africa		Bullish	Neutral	Bearish	Bullish	+16.4%	-14.0%	-22.9%	51,424.48
Taiwan	75%	Bullish	Neutral	Bullish	Bullish	+11.6%	+0.7%	-14.4%	8,541.50
Thailand		Bullish	Neutral	Bullish	Neutral	+14.0%	-1.8%	-18.0%	1,369.64
Turkey		Bullish	Bullish	Neutral	Neutral	+23.9%	+6.5%	-7.9%	82,502.11
Venezuela	58%	Bearish	Bullish	Bullish	Bullish	-33.5%	-17.2%	+75.9%	15,201.83
One Year Forecasts	predict the pro	bability that a sto	ck-market will	rise over the ne	xt vear. Investo	rs should seek t	o invest in mar	kets with forec	asts of 60-100%.

One Year Forecasts predict the probability that a stock-market will rise over the next year. Investors should seek to invest in markets with forecasts of 60-100%, while avoiding markets with forecasts of 0-40%. Bullish = Favourable. Bearish = Unfavourable.

(Continued on Page 3)

Market Value

1/4/2016

Recommended International Investment Funds

Share Repurchases

Fidelity European Values plc has repurchased 163,717 shares on-market for £265,417 in three transactions over the last four weeks.

Aberdeen Asian Smaller Companies plc made eight on-market trades to repurchase 127,000 shares for £981,249. Scottish Oriental Smaller Companies Trust plc made two trades, repurchasing 56,000 shares and returning £424,760 to investors.

Fidelity Japanese Values plc repurchased 40,000 shares for £34,039.

Herald Investment Trust plc has made four on-market trades, acquiring 385,075 shares for £2,635,326.

Final Results

Baillie Gifford Shin Nippon plc lifted net asset value 25.4% over the year to 31 January 2016, significantly outperforming its benchmark index which rose 10.9%. The share price appreciated 39.6%.

The trust focuses upon long term investment in small, innovative companies with disruptive technologies. Portfolio turnover "remains low at 15%", indicating an average holding period of over 6½ years.

Fidelity Japanese Values plc lifted its net assets 24.6% over the financial year

New Zealand's "Fair Dividend Rate" Tax

For New Zealand resident taxpayers, all international investments are subject to this tax, which assesses an "income" equal to 5% of the capital value of the investments held at the start of each tax year. Actual income distributions are <u>not</u> taxable.

Investors can also calculate their *Fair Dividend Rate* tax "income" using the *Comparative Value* method - which calculates the total return (Income plus/minus capital gains/losses). This will give a *lower* tax liability if the total return (in NZ dollar terms) is less than 5% and no tax liability if the return is negative over the year.

International stockmarkets have been mixed over the last year *and* the British Pound appreciated 3.9% against the NZ dollar.

Investors must choose only one method for all of their *Fair Dividend Rate* investments (i.e. international investments and smaller Australian company shares). So a service like *Sharesight* is useful to make these complicated calculations.

To calculate the potential "income" for the coming tax year (i.e. to 31 March 2017) for the payment of provisional tax, NZ investors can use the following table to calculate the market value of their international investments. The Fair Dividend Rate "income" will be 5% of the market value of the investment value.

Fund

Fidelity European Values JPM Fleming European Small Coys Aberforth Smaller Companies Aberdeen Asian Smaller Companies HSBC Asian Fund Henderson Asia Pacific Capital Scottish Oriental Smaller Coys Henderson China Opportunities Stewart Investors Indian Sub-Cont. Baillie Gifford Shin Nippon Fidelity Japan Values Invesco Perp Japan Smaller Coys Baring Korea Aberdeen Emerging Markets Herald Investment Trust Private Equity Investor	$ \begin{array}{c} $
Clean Units:	
HSBC Asian Fund Henderson Asia Pacific Capital Henderson China Opportunities Stewart Investors Indian Sub-Cont. Invesco Perp Japan Smaller Coys Baring Korea Aberdeen Emerging Markets	£1.004 £7.947 £1.178 £1.6679 £2.4326 £2.801 £5.7591

These prices can be converted from Pounds Sterling to NZ dollars at the exchange rate of 0.4855.

We believe the Aberdeen Asian Smaller Companies Trust 2019 convertible notes are <u>not</u> subject to the FDR tax, although the interest paid is taxable.

Page 2

Recommended International Invesrment Funds

(Continued from Page 2)

to 31 December 2015. The trust's benchmark index was up 19.4%. The share price rose 20.5%. The Fund Manager believes "the Japanese market continues to offer exciting opportunities, with the shift from

deflation to inflation and contraction to growth". This could put "Japan on the cusp of a sustained recovery". Also that "The world's third biggest economy may be on the verge of returning to economic relevance for capital

markets. This is not factored into share prices and not reflected in investors' portfolios. Japan has an improving fundamental story, micro-level reforms are progressing and valuations are reasonable".

Fidelity Japanese Values Subscription shares

The final exercise/expiry date is 29 April 2016 and the exercise price 86¹/₂ pence. The shares currently trade at 85³/₄ pence - so any further capital appreciation this month *could* create some value in the subscription shares.

Investors, however, need take no action.

If there is value, the company will appoint a trustee to exercise any subscription shares (not exercised by shareholders), buy the ordinary shares at 86¹/₂ pence and then sell the ordinary shares on-market. The net proceeds (if any) will be distributed to the subscription share holders.

Current Advice Investment Fund	EPIC Code	Initial Red Date		dation Price NZ Cents	Prem/ Disc to Net Assets	<u>Recent</u> Bid-Offer or Last Sale	Price NZ Cents	Gain or Loss %
Europe								
BUY Fidelity European Values plc	FEV	13/05/03	46.4p	129.1	-11%	163.2p	338.8	+162
BUY JPM European Smaller Cos	JESC	15/01/02	45.3p	153.2	-10%	280.5p	582.3	+280
United Kingdom								
BUY Aberforth Smaller Cos Trt plc	ASL	15/07/03	375.5p	1042.0	-13%	1025.0p	2127.9	+104
BUY Aberdeen Asian Small Coys	AAS	09/09/03	89.2p	247.8	-14%	791.0p	1642.1	+563
HOLD HSBC Asian Fund	*	10/11/98	34.4p	106.3		89.46p	185.7	+75
HOLD Henderson Asia Pac Capital	*	08/08/00	342.2p	1122.6		733.4p	1522.5	+36
BUY Scot Oriental Smaller Coy	SST	11/11/03	121.9p	330.5	-16%	763.0p	1584.0	+379
China								
BUY Henderson China Opportunities	*	09/07/07	548.9p	1410.4		843.1p	1750.3	+24
India								
HOLD First State Indian Sub-Cont.	*	13/12/10	209.2p	442.0		342.27p	710.5	+61
Japan								
BUY Baillie Gifford Shin Nippon plc	BGS	11/01/94	156.0p	440.3	+3%	505.5p	1049.4	+138
BUY Fidelity Japan Values plc	FJV	10/01/06	126.0p	322.7	-16%	85.75p	178.0	-45
HOLD Invesco Perp Japan Small Coys	*	13/07/99	61.3p	182.3		81.4p	169.0	-7
Korea								
HOLD Baring Korea Trust	*	12/04/94	81.1p	209.4		273.6-289.7p	584.7	+179
International								
HOLD Aberdeen Emerging Markets	*	13/08/91	61.7p	184.0		528.92p	1098.0	+497
BUY Herald Investment Trust	HRI	12/10/04	310.8p	820.1	-20%	690.0p	1432.4	+75
HOLD Private Equity Investor plc	PEQ	11/12/01	109.4p	375.4	-27%	166.0p	344.6	-8
* United Kingdom based Unit Trust								

The average Gains/Losses of all current investments from initial recommendation is +157.0%. This is equal to an average annual rate of +10.7%, based upon the length of time each position has been held. The average annual rate of gain of ALL recommendations (both the 16 current and 48 closed out) is +11.8%.

Other Shares

An alternative investment to those recommended above includes **Aberdeen Asian Smaller Companies Trust** 2019 convertible notes at 106 pence. **Fidelity Japanese Values** subscription shares are 1.12 pence.

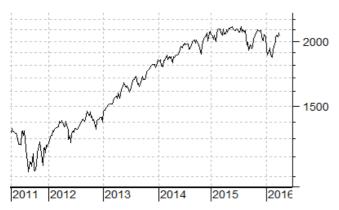
"Clean" unit prices are: HSBC Asian Fund 100.4 pence, Henderson Asia Pacific Capital 800.9 pence, Henderson China Opportunities 118.8 pence, Stewart Investors Indian Sub-Continent 170.32 pence, Invesco Perpetual Japanese Smaller Companies 245.69 pence, Baring Korea 280.1-282.5 pence and Aberdeen Emerging Markets 572.57 pence.

Investment Fund Survey

										~					
Current Advice	Investment Fund	Risk Rating	Superi- ority Rating	Market Correla- tion		12	nce 3 mth	Current Advice	Investment Fund	Risk Rating	Superi- ority Rating	Market Correla- tion		orma 12 mth	ance 3 mth
	<u>INTERN</u>	ATION	IAL					Buy	Old Mutual Global Equity Pictet Global Megatrend	Medium Medium	+7% +4%	0.92 0.89	69 46	10 4	-1 -2
	A USTRALIAN BA	SED UNIT		TS					Polar Financial Opportunities	High	-1%	0.82	27	-2	-8
			+2%		50	7	-2	Buy	Polar Global Insurance	Low	+9%	0.70	86	22	3
	BT International Commonwealth Int'l Share	Medium Very Low	+2% -0%	0.87 0.03	50 42	8	-2	,	Rathbone Global Opportunies	Low	+5%	0.78	62	14	-0
	MLC Aust - Platinum Gbl	•	-0%	0.03	23	-6	0		Royal B of S International Gth	Medium	+1%	0.93	43	5	-2
	MLC MKey Global Share	High High	+0%	0.85	23 36	-0 4	-2		SJP Global	High	+4%	0.94	51	9	0
	Perpetual Fid. Intern'l	Medium	-0%	0.92	41	7	1		SJP Global Equity	High	-1%	0.96	35	4	1
	Perpetual ICSav - Int'l	Medium	-0%	0.90	41	7	1		SJP Global Equity Income	Medium	+3%	0.94	46	10	3
	Platinum International	Medium	-0%	0.50	20	-2	-0		SJP International	Medium	-6%	0.85	52	13	0
	UNITED KINGDOM				20	-	0		SJP UK & International Income	Medium	-0%	0.87	37	3	-5
									SJP Worldwide Opportunities	Medium	+2%	0.94	49	10	2
	AXA Framlington Financial	Very High	-1%	0.92	22	-4	-9		SVM World Equity	Medium	+3%	0.94	37	5	-5
	AXA Framlington Global Opps	High	+1%	0.95	37	3	-3		Schroder Global Alpha Plus	Medium	+4%	0.88	51	8	-4
	AXA Rosenburg Global	Very High	+3%	0.67	42	6	0		Schroder Global Equity Income	Medium	+1%	0.94	43	3	1
	Aberdeen Ethical World	High	-6%	0.90	13	-4	2		Schroder Global Property Sec.	Very Low	-1%	0.40	36	8	2
Avoid	Aberdeen Global World Equity	High	-5% -7%	0.90 0.90	16 12	-1 -2	1 2		Schroder ISF Global Eq. Alpha	Medium	+1%	0.92	38	2	-4
Avoid Avoid	Aberdeen World Equity	High Medium	-14%	0.90	-7	-2 -4	4		Schroder ISF Global Eq. Yield	Medium	-1%	0.89	33	-1	1
Avoiu	Aberdeen World Equity Income Artemis Global Growth	Medium	+6%	0.79	-7	-4	-2		Scot Wid Environmental Inv	Medium	-0%	0.86	30	1	-4
	Artemis Global Income	Medium	+6%	0.94	69	5	-2		Scot Wid Global Growth	Medium	+0%	0.96	39	5	-0
	Artemis Global Select	Low	+2%	0.92	47	9	-1		Scot Wid Global Select Gth	High	-3%	0.90	26	-1	2
	Aviva International Index	Medium	+2%	0.84	45	7	0		Scot Wid Int Equity Tracker	Medium	+1%	0.93	45	7	1
	BG Global Alpha Growth	High	+2%	0.95	48	6	-4		Scot Wid Stockmarket Gth	Medium	-1%	0.96	30	3	-2
Buy	BG Global Discovery	High	+9%	0.67	72	7	-7		Stan Life Global Equity Income Stan Life Global Equity Uncon.	Medium Medium	+2% +3%	0.90 0.91	50 53	10 8	-2 -5
,	BG Global Income	Medium	-3%	0.93	26	9	1		Stan Life TM Global Equity Oncon.	Medium	+3%	0.91	53	9	-3
	BG International	High	+2%	0.95	50	7	-3		Stewart Worldwide Equity	Low	+3%	0.92	37	13	-3
	Barclays Global Core	Medium	-1%	0.95	35	8	1		Threadneedle Global Ex Alpha	High	+5%	0.75	54	8	-4
	Baring Global Growth	Medium	-0%	0.97	38	4	-2		Threadneedle Global Select	High	+3%	0.96	48	10	-2
	Blackrock Global Equity	Medium	-2%	0.93	32	3	-4		UBS Global Optimal	High	-0%	0.99	34	0	-5
	Blackrock Global Income	Low	+1%	0.85	48	15	2		Vanguard FTSE Dev World Index	Medium	+2%	0.97	53	9	1
	CF Canlife Global Equity	Medium	+2%	0.92	50	9	2		Vanguard Global Small-Cap Ind.	Medium	+3%	0.92	49	7	-0
	Capital Group Global Gth & Inc	Low	-1%	0.81	32	5	-1		Virgin Climate Change	High	+0%	0.86	29	-4	-9
	Cler Med International	Medium	-3%	0.89	27	0	2		AUSTRALIAN LISTED		_				
	Dimensional Int'l Value	High	+1%	0.94	40	3	-2			-					
	Dimensional International	Medium	+2%	0.95	48	7	0		Platinum Capital	Low	-3%	0.28	25	11	-4
	Fidelity Global Consumer Ind	Medium	+3%	0.88	52	12	-1		Templeton Global	High	-6%	0.62	18	-11	-2
	Fidelity Global Dividend	Low	+4%	0.77	63	14	1		UNITED KINGDOM BASED L	ISTED IN	VESTN	IENT I	RUST	S	
	Fidelity Global Financial	High	+3%	0.82	38	5	-6		Alliance Trust	Medium	+1%	0.87	35	6	-6
	Fidelity Global Focus	Medium	+2%	0.96	43	6	-3	Avoid	Ashmore Global Opps	Very Low	-22%	0.10	-33	-6	-11
	Fidelity Global Industrials	High	-6%	0.77	16	3	4	Avoid	Brit Empire Securities	Medium	-8%	0.90	7	-9	-2
	Fidelity Global Spec Sits	Medium	+5%	0.96	57	8 7	-3		Brunner Invest. Trust	High	-2%	0.83	21	-3	-9
	Franklin Global Growth GAM Star Worldwide Equity	High	+2% -0%	0.88	20	-1	-3 -2		Caledonia	Very High	+4%	0.69	43	6	-7
	1,	High Medium	-0% -1%	0.89 0.84	32 35	-1	-2		EP Global Opportunities	High	+0%	0.79	34	-6	-5
	Guinness Global Equity Income Guinness Global Money Managers	Very High	+4%	0.84	41	-9	-5	_	Edinburgh Investment	Low	+2%	0.51	34	5	-11
	Halifax International	Medium	+4 %	0.83	40	-5	-5 -1	Buy	Edinburgh Worldwide	Very High	+7%	0.56	55	3	-11
	Henderson Global Care Growth	Medium	+2%	0.76	52	4	-2	Avoid	Establishment IT	High	-13%	0.55	-15	-9	-12
	Invesco Perp Global Equity	Very High	+2%	0.98	39	1	-5		Foreign & Colonial	Medium Low	+1% +1%	0.81 0.82	40 38	3 2	-6 -2
	Invesco Perp Global Equity Inc	Medium	+3%	0.97	41	5	-3		Invesco Perp Sel Global JPM Overseas	High	+1%	0.85	38 32	-4	-2 -8
	Invesco Perp Global Opport.	Very High	+4%	0.95	48	6	0		Law Debenture Corp.	High	-4%	0.03	15	-4	-9
	Investec Global Dynamic	Medium	+2%	0.90	40	2	-4	Buy	Majedie Investment	Medium	-4% +9%	0.71	69	-4	-13
Avoid	Investec Global Energy	Very High	-17%	0.67	-23	-15	3	Duy	Martin Currie Portfolio	Medium	-0%	0.89	37	4	-2
	Investec Global Equity	High	+1%	0.97	39	2	-3		Monks Investment	High	+1%	0.81	34	3	-6
	Investec Global Spec Sits	Medium	+1%	0.91	40	0	-4	Avoid	Murray International	High	-15%	0.62	-13	-7	4
	JOHCM Global Select	Medium	+3%	0.75	51	-4	-1	711010	New Star	Verv Low	-6%	0.48	13	4	-5
	JPM Global Equity Income	High	+1%	0.94	43	5	-5		Pantheon International	Low	+3%	0.45	33	-1	-8
	JPM Global Financials	Very High	+1%	0.90	28	-3	-9	Avoid	Personal Assets Trust	Very Low	-7%	0.66	18	13	3
	Jupiter Ecology	Medium	-1%	0.88	40	6	-1		RIT Capital Partners	Low	+3%	0.61	54	11	-7
	Jupiter Financial Opps	Medium	+0%	0.86	31	2	-8	Avoid	Ruffer Investment Coy	Very Low	-8%	0.59	5	-3	-7
	Jupiter Fund of Invest Trusts	Medium	-0%	0.83	30	2	-8		Scottish American Inv.	High	-2%	0.71	23	13	-5
	Jupiter Global Managed	Medium	-0%	0.95	36	3	-1	Buy	Scottish Mortgage & Trt	High	+11%	0.71	80	4	-10
	Jupiter Int'l Financials	High	+2%	0.88	36	0	-8	Avoid	Secs Trust of Scotland	High	-7%	0.73	7	2	2
	Jupiter Merlin Worldwide	Medium	-2%	0.97	30	4	-2		Witan Investment Coy	Medium	+3%	0.88	45	-2	-8
	Kames Global Equity	Medium	+2%	0.95	42	5	-3								
	L & G Global 100 Index	Medium	+3%	0.89	51	7	-1		INTERNATIONA	L SM	ALLE	ER C	OS		
	L & G International Index	Medium	+3%	0.95	52	8	0								
	L & G Worldwide	High	+1%	0.55	55	22	14		United Kingdom I	based U	INIT I R	USTS			
Avoid	Lazard Global Equity Income	High	-7%	0.87	17	-3	2		Invesco Perp Global Small Cos	Medium	-2%	0.93	43	6	-1
	Legg Mason Martin Global Alpha	Medium	-1%	0.93	35	5	-2		McIlroy & Wood Smaller Coys	Medium	-2%	0.88	46	11	-1
A	Legg Mason Martin Global Equ.	Low	-2%	0.89	27	5	2	Avoid	Santander Global Emerg. Shares	Very High	-14%	0.68	4	-1	5
Avoid	M & G Global Basics	Medium	-7%	0.88	12	5	4		Stan Life Global Small Coys	Medium	-1%	0.85	52	15	1
	M & G Global Dividend	High Modium	-3%	0.89	25	4	5		Stan Life TM International	High	+3%	0.84	64	7	-3
	M & G Global Growth	Medium	-0%	0.94	34	7	-1		UNITED KINGDOM BASED L	ISTED IN	VESTM	IENT T	RUST	S	
	M & G Global Leaders	High Ven Low	-0% -4%	0.97 0.45	30 27	4 3	-4 -4		F & C Global Small Cos	Medium	+0%	0.89	43	3	-6
	Marlborough ETF Global Growth Marlborough Global	Very Low Low	-4% -1%	0.45	27 40	3	-4 -1	Buy	Oryx Int'l Growth	Low	+18%	0.89	43 142	41	-0
	NFU Mutual Global Growth	Very High	-1%	0.77	40 19	4	-1	209				0.02			
	Neptune Global Equity	Very High	-0%	0.82	27	-6	-10								
	Newton Global Equity	Medium	+1%	0.86	46	-0	-2								
				0.00		0	-								

ripi	11 11, 2010.							
Curre Advic		Risk Rating	Superi- ority Rating	Market Correla- tion	Perf 36 mth	orma 12 mth	nce 3 mth	
	UNITEL) STA	TES					
	Australian ba			TS				
	BT American Growth	High	-0%	0.86	57	11	-0	
	UNITED KINGDOM	•						
	AXA Framlington American Gth	High	-1%	0.70	52	4	-7	
	AXA Rosenburg American	Medium	+2%	0.76	67	12	-/	
	Allianz US Equity	High	-1%	0.87	57	13	1	
	Aviva US Equity Income	Medium	-1%	0.80	59	15	7	
	BG American	High	+1%	0.73	60	14	-3	
	Blackrock Nth Amer Tracker	Medium	+1%	0.79	64	12	1	
	Blackrock US Dynamic	High	-1%	0.82	60	10	-3	
	Blackrock US Equity Tracker	High	+1%	0.86	66	12	0	
	CF Canlife North American	Medium	-1%	0.68	61	18	7	
	F & C North American 1	High	+0%	0.89	69	9	2	
	Fidelity American	Medium	-2%	0.71	51	3	-1	
	Franklin US Opportunities	High	+1%	0.69	64	5	-6	
	GAM North America	Medium	-4%	0.54	39	1	-1	
	HSBC American Index	High	+0%	0.88	63	13	1	
	Halifax North American	High	+3% -1%	0.88 0.76	68 57	12 6	1 -5	
	Henderson US Growth Invesco Perp US Equity	Medium		0.76	57 56	9	-5 2	
	Investec American	Very High Medium	-1%	0.79	50	9	2	
	JPM US Select	High	+3%	0.79	72	10	-1	
	JPM United States Growth	High	+3%	0.86	63	10	-0	
	Jupiter North America	High	-2%	0.88	45	10	-0 -0	
	Kames American Equity	Medium	-1%	0.85	-5 54	9	1	
	L & G US Index	Very High	+1%	0.68	82	26	14	
	Legg Mason Martin Nth Amer	High	-0%	0.85	58	8	0	
	M & G North American Value	High	+0%	0.85	64	11	1	
	M & G Nth American Dividend	High	-3%	0.84	51	9	4	
	Neptune US Income	High	+0%	0.84	61	16	3	
	Old Mutual North American	Medium	+4%	0.73	81	12	1	
	Polar North Amwerican	Medium	+2%	0.85	64	10	0	
	SJP North American	High	+2%	0.71	71	15	1	
	SSGA North America Eq Tracker	High	+1%	0.82	65	12	1	
	Santander US Equities	Medium	+2%	0.78	70	11	-1	
	Scot Wid American	High	-0%	0.90	60	11	1	
	Scot Wid HIFML US Focus	High	-0%	0.89	60	9	1	
	Scot Wid HIFML US Strategic	Very High	+1%	0.76	64	5	-3	
	Smith & Williamson North Amer.	Medium	-3%	0.84	43	3	-2	
	Stan Life America	High	+2%	0.84	71	12	-2	
	Stan Life TM North American	High	+2%	0.79	71	11	-2	
	Threadneedle American Gth	High	+1%	0.83	63	10	-3	
	Threadneedle American Select	High	-1%	0.81	54	10	-3	
	UBS US Equity	Very High		0.79	57	3	-4	
	UBS US Growth	High	+2%	0.78	70	11	-5	
	Vanguard US Equity Index	High	+1%	0.90	67	11	1	
	UNITED KINGDOM BASED							
_	JPF American	Very High	-2%	0.74	58	11	2	
Buy	North Atlantic Small Co	Very Low	+8%	0.45	93	32	2	

United States



UNITED STATES SMALLER COS

UNITED KINGDOM BASED UNIT TRUSTS

							,
AXA Framlington UK Mid Cap	Very Low	+5%	0.33	69	16	-6	
F & C US Smaller Coys	Medium	-1%	0.77	45	8	-2	
Fidelity American Spec Sits	Low	+6%	0.57	80	14	0	
JPM US Smaller Companies	High	-3%	0.64	31	-7	-12	
Schroder US Mid Cap	Low	+3%	0.73	69	12	3	Buy
Schroder US Smaller Coys	Medium	+1%	0.81	57	6	-0	
Threadneedle Amer Small Cos	Medium	+1%	0.67	56	2	-3	Buy

						Pag	e 5
			Superi-	Market	Perf	orma	ince
Current	Investment Fund	Risk	ority	Correla-	36	12	3
Advice		Rating	Rating	tion	mth	mth	mth

UNITED KINGDOM BASED LISTED INVESTMENT TRUSTS JPM US Smaller Coys Medium +1% 0.50 60 -1 -7

UNITED KINGDOM

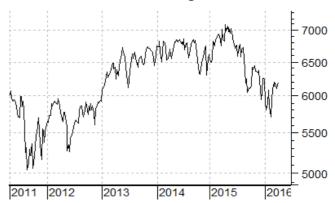
	United Kingdom	based U	nit Tri	USTS			
	AXA Framlington Blue Chip	Medium	+4%	0.71	28	3	-6
	AXA Framlington UK Growth	Medium	+4%	0.67	26	1	-7
	AXA Framlongton UK Select Opps	Low	+5%	0.53	29	4	-8
	AXA General	Medium	+4%	0.74	22	4	-7
	Aberdeen Global UK Equity	Medium	-0%	0.72	9	-6	-4
	Aberdeen Responsible UK Equity	Medium	+2%	0.73	16	-1	-2
	Aberdeen UK Equity	Medium	-0%	0.78	8	-6	-4
	Aberdeen UK Equity Income	Medium	+2%	0.80	15	-4	-5
	Aberdeen UK Mid-Cap	Low	+5%	0.40	28	3	-6
	Allianz UK Equity Income	Medium	+1%	0.64	14	-6	-8
	Allianz UK Growth	Very Low	+4%	0.43	30	1	-4
	Allianz UK Index	Medium	+4%	0.84	25	-0	-5
	Allianz UK Unconstrained	Very Low	+4%	0.39	33	1	-3
Buy	Artemis Capital	Low	+9%	0.59	43	3	-7
	Artemis UK Growth	Very Low	+6%	0.40	43	4	-9
	Artemis UK Special Sits	Very Low	+5%	0.58	35	7	-6
	Aviva UK Equity	Low	+5%	0.70	32	5	-5
	Aviva UK Equity Income	Very Low	+2%	0.64	25	2	-3
	Aviva UK Growth	Low	+4%	0.60	29	4	-8
	Aviva UK Index Tracking	Medium	+0%	0.82	15	-2	-4
	BG UK Equity Alpha	Medium	+4%	0.60	19	2	-7
	Barclays UK Alpha	Medium	+6%	0.72	37	0	-4
D	Barclays UK Alpha S2	Medium	+5%	0.70	36	-0	-4
Buy	Barclays UK Core	Medium	+10%	0.47	48	4	-2
Duni	Barclays UK Equity Income	Low	+6%	0.76	39	2	-5
Buy	Barclays UK Equity Income S2	Low	+7% +7%	0.75	39	2	-5 -2
Buy	Barclays UK Opportunities	Medium		0.71	39	3	
	Baring UK Growth Blackrock 100 UK Tracker	Medium	+2%	0.73	19	-1 -1	-6 -4
Dung		Medium Very Low	+2% +9%	0.88	21 57	-1 16	-4 -5
Buy	Blackrock Growth & Recovery Blackrock UK	Low	+9%	0.19 0.60	57 33	6	-9
Buy	Blackrock UK Absolute Alpha	Very Low	+1%	0.00	36	11	-9 -5
Buy	Blackrock UK Focus	Medium	+0 %	0.62	38	4	-5 -6
Buy	Blackrock UK Income	Medium	+0%	0.69	30 43	4 5	-0 -6
Duy	Blackrock UK Special Sits	Low	+1%	0.62	22	1	-7
Buy	Blackrock US Opportunites	Low	+4 %	0.02	58	1	-7 -5
Buy	Cavendish North American	Low	+7%	0.52	47	8	-2
Duy	Cavendish UK Select	Medium	+2%	0.54	18	-5	-5
	Cler Med FTSE 100	Medium	+3%	0.82	20	-1	-4
	Dimensional UK Core Equity	Low	+4%	0.65	30	2	-4
	Dimensional UK Value	Medium	-0%	0.56	14	-7	-4
	F & C FTSE All Share	Medium	+1%	0.83	15	-3	-4
	F & C UK Alpha	Low	+1%	0.54	21	8	-3
	F & C UK Equity Income	Low	+2%	0.82	23	4	-4
Buy	Fidelity Special Situations	Low	+9%	0.55	46	9	-5
Buy	Fidelity UK Growth	Medium	+7%	0.73	33	3	-6
	Franklin UK Managers Focus	Very Low	+2%	0.08		8	4
Buy	Franklin UK Opportunties	Medium	+7%	0.80		7	-3
	GAM UK Diversified	Low	+3%	0.54	32	-2	-1
	HSBC FTSE 100 Index	Medium	+3%	0.80	22	-1	-4
Buy	HSBC FTSE 250 Index	Low	+7%	0.56	40	4	-6
	HSBC FTSE All Share Index	Medium	+1%	0.80	17	-2	-4
Buy	HSBC UK Freestyle	Medium	+8%	0.67	41	3	-4
	HSBC UK Gth & Inc	Low	+2%	0.67	18	-2	-6
	Halifax Ethical	Medium	+3%	0.55	31	-3	2
	Halifax Special Situations	Medium	-1%	0.77	10	-4	-4
	Halifax UK All-Share Index	Medium	+5%	0.54	25	1	-4
	Halifax UK Equity Income	Medium	+4%	0.81	24	-0	-4
	Halifax UK FTSE 100 Index	Medium	+2%	0.84	20	-1	-3
	Halifax UK Growth	Medium	+3%	0.82	26	2	-4
	Henderson Global Care UK	Low	+6%	0.56	36	2	-5
D	Henderson UK Absolute Return	Very Low	+3%	0.22	52	17	-1
Buy	Henderson UK Alpha	Low	+7%	0.54	50	7	-5
	Henderson UK Equity Income	Very Low	+2%	0.39	27	-1	-5
	Henderson UK Strategic Income Henderson UK Tracker	Very Low	-0%	0.34	18	2	-7 -4
	Invesco Perp High Income	Medium	+2%	0.77	20	-1 2	
	1 0	Very Low Very Low	+4%	0.54	33	2	-8 6
Buy	Invesco Perp Income Invesco Perp Income & Growth	Low	+4% +7%	0.57 0.71	33 38	3	-6 -6
Buy	Invesco Perp UK Growth	Medium	+7%	0.71	38 37	-3	-6
Buy	Investec UK Alpha	Low	+11%	0.72	55	-3	-0 -4
Buy	JOHCM UK Dynamic	Medium	+11%	0.07	36	-1	-4
Day	JOHCM UK Equity Income	Medium	+7 %	0.70	33	-1	-4
	JOHCM UK Growth	Low	+0%	0.51	26	-11	-12
	JOHCM UK Opportunities	Low	+6%	0.73	44	12	-1
	JPM MultiManager Growth	Low	+5%	0.64	34	3	-7
Buy	JPM UK Dynamic	Low	+9%	0.70	44	4	-7
	JPM UK Strategic Equity Income	Low	+6%	0.68	34	2	-7
Buy	JPM US Equity Income	Very Low	+9%	0.40	61	12	2

Page 6

U	6		Superi-	Market	Perf	orma	nce
Current Advice	t Investment Fund	Risk Rating	ority Rating	Correla- tion	36 mth	12 mth	3 mth
	Jupiter Growth & Income	Medium	+3%	0.74	23	-4	-6
Buy	Jupiter UK Alpha Jupiter UK Growth	Low Low	+6% +9%	0.56 0.44	36 42	-2 -2	-7 -12
Juy	Jupiter UK Special Situations	Low	+3%	0.63	29	-1	-3
Buy	Kames UK Equity	Medium	+7%	0.47	35	6	-5
Buy	Kames UK Opportunities	Medium	+8%	0.65	39	3	-5
	L & G Growth	Low	+6%	0.47	34	9	-8
	L & G UK 100 Index L & G UK Alpha	Medium Very Low	+3% +1%	0.86 0.08	20 32	-1 0	-4 -1
	L & G UK Equity Income	Low	+4%	0.69	26	2	-7
Buy	L & G UK Spec Sits	Very Low	+10%	0.36	55	14	-4
Buy	Lazard UK Omega	Medium	+7%	0.72	37	-2	-5
Buy	Liontrust Special Situations	Low	+7%	0.64	39	9	-4
	Liontrust UK Growth	Medium	+5%	0.66	32	6	-4
	M & G Dividend M & G Index Tracker	Medium Medium	+6% +4%	0.80 0.84	31 25	4	-5 -5
	M & G Recovery	Medium	-4%	0.56	4	-6	-6
	M & G UK Growth	Medium	+6%	0.72	30	-0	-7
	Majedie UK Equity	Medium	+6%	0.77	35	-1	-3
Buy	Majedie UK Focus	Medium	+8%	0.68	49	-1	-4
	NFU Mutual UK Equity Inc.	Very Low	-0%	0.45	20	1	-5
	NFU Mutual UK Growth	Low	+1%	0.53	16	-2	-8
	Neptune UK Opportunities Old Mutual UK Equity	Very Low Low	+5% +5%	0.46 0.59	38 31	0 -1	-6 -6
	R & M UK Equity Income	Very Low	-0%	0.32	22	-3	-0 -5
	R&M UK Equity	Very Low	+4%	0.29	38	2	-4
	R&M UK Equity High Alpha	Very Low	+3%	0.30	33	-3	-4
Buy	R&M UK Equity Long Term Rec.	Low	+8%	0.23	49	-1	-3
	Rathbone Blue Chip	Low	+2%	0.60	26	1	-4
	Rathbone Recovery Royal B of S Equity Income	Very Low Very Low	+4% +2%	0.25 0.53	36 24	5 2	-6 -4
	Royal B of S Growth	Very Low	+2 %	0.50	41	7	-4
	Royal London FTSE 350 Tracker	Medium	+4%	0.61	27	1	-5
	Royal London UK Equity	Low	+4%	0.58	29	-1	-7
	Royal London UK Growth	Very Low	+2%	0.39	27	-4	-7
	Royal London UK Opportunities	Very Low	+5%	0.38	35	0	-8
	SJP Equity Income SJP Ethical	Low Medium	+4% -0%	0.82	27 14	1 -3	-3 2
	SJP UK & General Progressive	Low	-0% +4%	0.63 0.76	35	-3	-3
	SJP UK Growth	Medium	+5%	0.76	29	-3	-4
Buy	SJP UK High Income	Low	+8%	0.70	41	2	-8
	SSGA UK Equity Tracker	Medium	+4%	0.59	30	2	-3
Buy	SVM UK Growth	Low	+11%	0.41	53	10	-9
Buy	SVM UK Opportunities	Very Low	+10%	0.48	56	14	-5
	Santander Equity Income	Very Low	+3% +1%	0.47 0.44	27 15	2 4	-8 -7
	Santander N&P UK Growth Santander UK Equities	Low Very Low	+1%	0.44	28	4 5	-6
	Santander Stockmarket 100	Low	+3%	0.63	22	-1	-4
	Santander UK Growth	Low	+3%	0.46	25	6	-7
	Schroder Income	Medium	+5%	0.74	36	-3	-0
	Schroder Recovery Income	Medium	+3%	0.55	29	-6	2
_	Schroder Specialist Value UK	Low	+6%	0.61	39	1	1
Buy	Schroder UK Alpha Plus	Very High	+12%	0.34	34	3	-4
Buy	Schroder UK Equity Acc Schroder UK Mid 250	Medium Low	+6% +8%	0.75 0.37	35 43	0 2	-6 -7
-uy	Scot Wid HIFML UK Focus	Medium	+6%	0.81	43 35	2	-4
	Scot Wid HIFML UK High Income	Low	-4%	0.48	3	-4	-5
Buy	Scot Wid HIFML UK Strategic	Low	+11%	0.67	61	8	-3
	Scot Wid UK All Share Track	Medium	+4%	0.61	28	2	-3
	Scot Wid UK Growth	Medium	+3%	0.59	32	8	3
	Smith & Williamson UK Equ Inc Smith & Williamson UK Equ Gth	Low Low	+3% +6%	0.70 0.44	28 43	-0 -3	-5 -11
	Smith & Williamson UK Equ Gth Stan Life TM UK Equity General	Low	+6% +3%	0.44	43 27	-3 1	-11
	Stan Life UK Equity Gth	Medium	+3 %	0.64	27	0	-7
Buy	Stan Life UK Equity High Inc	Low	+8%	0.65	42	3	-7
Buy	Stan Life UK Equity High Alpha	Low	+8%	0.45	42	5	-6
Buy	Stan Life UK Equity Recovery	Very High	+7%	0.33	40	7	9
Buy	Stan Life UK Ethical Trust	Very Low	+9%	0.41	46	10	-8
Buy	Stan Life UK Opportnities Templeton Growth	Very Low High	+6% +9%	0.26 0.71	37 41	-1 -2	-9 -4
suy Buy	Threadneedle American Ex Alpha	Low	+9% +10%	0.71	41 58	13	-4 -4
- 1	Threadneedle UK	Medium	+5%	0.51	33	5	-3
	Threadneedle UK Equity Income	Low	+3%	0.27	31	0	-4
	Threadneedle UK Equity Alpha	Low	+4%	0.69	30	-2	-3
	Threadneedle UK Growth & Inc	Low	+5%	0.71	30	1	-4
D	Threadneedle UK Property	Very Low	+2%	0.03	51	16	-1
Buy	Threadneedle UK Select	Medium	+8%	0.76	43	5	-6
	UBS UK Equity Income UBS UK Opportunities	Medium Medium	+3% +3%	0.68 0.70	22 22	-3 -3	-2 -3
Buy	Unicorn Outstanding British	Very Low	+3% +8%	0.70	22 46	-3 15	-3 -5
1	Unicorn UK Income	Very Low	+3%	0.14	37	6	-7
	Vanguard FTSE UK All Share	Medium	+4%	0.87	28	1	-4
	Vanguard FTSE UK Equity Index	Medium	+6%	0.88	26	-1	-4
	Virgin UK Index Tracking	modiam			16	-2	-5

Current Advice	Investment Fund	Risk Rating	Superi- ority Rating	Market Correla- tion						
	UNITED KINGDOM BA	sed Listed In	IVESTM	ENT T	RUST	S				
Buy	3i Group	Very High	+23%	0.52	67	0	-8			
	Aurora Invest Trust	Very Low	-3%	0.02	28	21	5			
Buy	British American IT	Medium	+8%	0.18	29	2	-12			
	City Merchants High Yld	Very Low	-2%	0.30	24	-1	-4			
	Dunedin Income Growth	Medium	-5%	0.67	-4	-12	-8			
	F & C Capital & Income	Low	+1%	0.62	17	1	-7			
Buy	F & C Managed Port Gth	Low	+7%	0.42	40	2	-8			
Buy	Fidelity Special Values	Very Low	+11%	0.19	55	11	-10			
Buy	Finsbury Growth	Low	+10%	0.62	49	8	-2			
Avoid	Hansa Trust	Very Low	-7%	0.04	1	-9	-11			
	Henderson High Income	Very Low	+3%	0.49	27	-2	-8			
Buy	Independent Invest Trt	Very Low	+13%	0.01	84	37	-7			
	Invesco Income Growth	Very Low	+2%	0.47	23	-4	-9			
Buy	Invesco Perp Sel UK	Low	+10%	0.35	48	4	-8			
	JPM Claverhouse	Medium	+5%	0.51	26	-4	-12			
Buy	JPM Mid Cap	Very Low	+19%	0.09	86	24	-17			
	London & St Lawrence	Very Low	-3%	0.11	17	-5	-8			
	Lowland Investment Co	Very Low	+4%	0.15	27	5	-10			
Avoid	Manchester & London	Very Low	-10%	0.32	-24	-1	-10			
	Merchants Trust	Medium	-1%	0.60	9	-11	-10			
	Murray Income Trust	Medium	-4%	0.62	0	-8	-7			
	Schroder Income & Grwth	Medium	+2%	0.59	17	-6	-10			
	Schroder UK Growth	Medium	+2%	0.63	14	-1	-7			
	Shires Income	Very Low	-5%	0.41	0	-13	-7			
	Standard Life Eq Inc	Very Low	+5%	0.05	42	8	-12			
Buy	Strategic Equity Cap.	Very Low	+19%	0.00	121	13	-11			
	Temple Bar Inv. Trust	Medium	-2%	0.68	5	-8	-8			
	Value & Income Trust	Low	+2%	0.34	20	-7	-12			
Unit	ED KINGDOM BASED	INVESTMENT T	RUSTS	- Spl	т С	APIT	AL			
Buy	Rights & Issues	Very Low	+9%	0.00	70	17	-4			
	United Kingdom									

International Investor



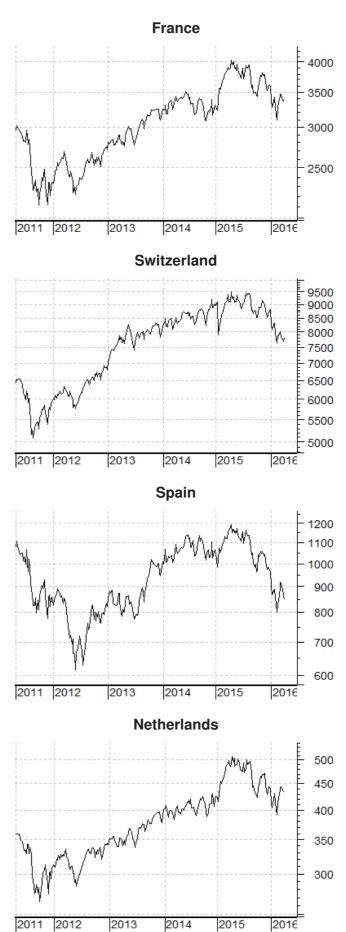
UNITED KINGDOM SMALLER COS

	United Kingdom e	BASED UN	IIT TRI	JSTS		-	
Buy	AXA Framlington UK Small Coys	Medium	+9%	0.60	78	22	-4
	Aberdeen UK Smaller Coys	Medium	+2%	0.70	43	9	-6
	Aberforth UK Small Coys	High	+6%	0.75	58	5	-8
	Allianz UK Mid-Cap	High	+4%	0.67	46	10	-7
	Artemis UK Smaller Coys	Very Low	+4%	0.52	50	19	-4
	Aviva UK Smaller Companies	Low	+5%	0.66	54	9	-8
	BG British Smaller Coys	Medium	+4%	0.63	43	6	-8
Buy	Barclays UK Lower Cap	High	+7%	0.82	69	16	-6
	Blackrock Mid Cap UK Tracker	Medium	+4%	0.53	48	7	-6
	Blackrock UK Smaller Coys	Medium	+4%	0.76	54	15	-5
	Cavendish AIM	Low	+2%	0.46	54	13	-5
	Cavendish Opportunities	High	+1%	0.72	44	11	-3
	Dimensional UK Smaller Coys	Medium	+6%	0.59	57	9	-6
Buy	F & C UK Mid-Cap	Medium	+8%	0.66	63	11	-5
Buy	F & C UK Smaller Companies	Low	+7%	0.63	66	15	-4
Buy	Fidelity UK Smaller Companies	Medium	+9%	0.81	70	13	-5
Buy	Franklin UK Mid Cap	Very High	+8%	0.81		8	-6
Buy	Franklin UK Smaller Cos	Very High	+9%	0.72		20	-7
	Halifax Smaller Companies	Medium	+1%	0.62	41	7	-6
	Henderson UK & Irish Sm Coys	Low	+1%	0.56	40	8	-4
	Henderson UK Small Coys	Medium	+6%	0.68	59	12	-5
	Invesco Perp UK Small Cos Equ.	Medium	+6%	0.71	64	17	-5
	Investec UK Smaller Cos	Low	+6%	0.46	70	16	-3
	JPM UK Smaller Companies	Medium	+5%	0.68	50	15	-7
	Jupiter UK Small Cos	Low	+4%	0.66	53	17	-1
Buy	Kames UK Smaller Companies	Low	+8%	0.25	58	15	-8
	L & G UK Small Coys	Medium	+5%	0.65	58	11	-7

Copyright © Securities Research Company Ltd

дрп	111, 2010.						
Curren Advice	Investment Fund	Risk Rating	Superi- ority Rating	Market Correla- tion	Perf 36 mth	orma 12 mth	nce 3 mth
	Lazard UK Smaller Companies	Medium	+2%	0.75	45	7	-6
Buy	Liontrust UK Small Coys	Very Low	+9%	0.34	77	, 26	-5
Duy	M & G Smaller Companies	Medium	+4%	0.58	49	20	-3
Buy	Marlborough Special Situations	Low	+8%	0.65	73	22	-4
Buy	Marlborough UK Micro Cap Gth	Very Low	+7%	0.36	72	21	-2
	Neptune UK Mid Cap	Medium	+6%	0.59	60	7	-6
Buy	Old Mutual UK Mid Cap	Medium	+10%	0.46	73	14	-9
Buy	Old Mutual UK Smaller Coys	Low	+8%	0.41	66	19	-5
Buy	R & M UK Equity Small Coys	Low	+13%	0.37	94	19	-4
	Royal London UK Mid-Cap	Low	+5%	0.42	54	7	-7
Buy	Royal London UK Smaller Coys	Low	+7%	0.38	66	10	-6
Buy	Schroder UK Smaller Coys	Low	+7%	0.57	74	20	-1
	Scot Wid HIFML UK Small Coys	High	+2%	0.70	45	10	-6
	Scot Wid UK Smaller Coys	High	+1%	0.74	40	8	-6
Buy	Stan Life UK Smaller Cos	Medium	+7%	0.58	61	24	-6
_	Threadneedle UK Mid 250	Medium	+6%	0.60	58	12	-6
Buy	Threadneedle UK Smaller Cos	Low	+8%	0.71	74	21	-3 -4
Buy	Unicorn UK Smaller Coys	Low	+7%	0.45	72	17	-4
	UNITED KINGDOM BASED L	ISTED IN	IVESTM	ENT I	RUST	ſS	
	Aberdeen Sm Coy High In	Medium	+1%	0.30	21	3	-13
	Aberforth Smaller Coys	Very High	+5%	0.51	45	1	-18
Buy	Blackrock Smaller Coys	Very High	+7%	0.45	61	15	-15
Buy	Chelverton Growth Trust	Very Low	+7%	0.07	62	28	2
	Dunedin Smaller Coys IT	High	-1%	0.37	16	6	-10
_	Henderson Opportunities	Very High	+6%	0.43	53	-5	-14
Buy	Henderson Smaller Cos	Very High	+9%	0.57	58	8	-16
Buy	Invesco Perp UK Smaller	High	+7%	0.64	59	12	-9
	JPM Smaller Coys	Medium	+6%	0.45	51	13	-12 -15
Duni	Montanaro UK Small Coys	Very High	+0%	0.54	23	5	-15 -12
Buy	SVM UK Emerging Fund Schroder UK Mid & Small	Very Low Very High	+9% +3%	0.03 0.57	69 42	13 5	-12
Buy	Std Life UK Small Coys	Medium	+3%	0.37	42 51	22	-13
Бuy	The Mercantile IT plc	Very High	+7%	0.23	51	14	-14
	The Mercannie Tripic	veryrligii	+370	0.50	51	14	-12
	EUF	<u>ROPE</u>					
	AUSTRALIAN BAS	SED UNIT	r Trus	TS			
	BT Europe Growth	Medium	+4%	0.78	34	7	-3
	Platinum Europe	Low	+2%	0.80	33	9	-2
	UNITED KINGDOM	based U	NIT TR	USTS			
	AXA Framlington European	Medium	+2%	0.80	29	3	-4

	Bi Ediopo dionai	moundim	11/0	0.70	0.		0	
	Platinum Europe	Low	+2%	0.80	33	9	-2	
	UNITED KINGDOM	BASED UN	NIT TRI	USTS				
	AXA Framlington European	Medium	+2%	0.80	29	3	-4	
	AXA Rosenburg European	High	+2%	0.93	34	-1	-3	
	Aberdeen European Growth	Medium	+1%	0.83	21	0	-2	
	Aberdeen Global European	Medium	+0%	0.82	21	-1	-3	
	Allianz Cont European	Medium	+6%	0.81	37	10	-5	
	Allianz Europe Equity Growth	Medium	+5%	0.88	41	9	-3	
	Allianz European Equity Income	Medium	+4%	0.86	41	4	0	
	Artemis European Growth	Medium	+6%	0.88	43	4	-3	
Buy	Artemis European Opportunities	High	+7%	0.53	46	8	-4	
Buy	Aviva European	Low	+9%	0.80	56	14	-3	
	BG Europe	Medium	+5%	0.87	42	12	-0	
Buy	Barclays Europe (ex-UK) Alpha	Medium	+7%	0.87	54	8	-3	
Avoid	Baring Eastern Europe	High	-15%	0.44	-25	10	10	
Buy	Baring Euro Sel.	Low	+9%	0.79	60	18	-1	
	Baring European Growth	Medium	+4%	0.88	36	1	-6	
	Blackrock Cont Euro Tracker	Medium	+4%	0.88	37	2	-4	
Buy	Blackrock Cont European Income	Low	+8%	0.86	61	10	-2	
	Blackrock Cont'l Europe	Medium	+6%	0.86	46	7	-4	
	Blackrock European Absolute	Very Low	+2%	0.38	29	13	-4	
Buy	Blackrock European Dynamic	Medium	+7%	0.85	52	8	-4	
Avoid	Blackrock Global Emerg Europe	Very High	-11%	0.56	-12	6	6	
	Blackrock Global Euro Value	Medium	+5%	0.91	40	2	-4	
	CF Canlife European	Medium	+3%	0.88	37	6	-4	
	Cavendish Asia Pacific	High	-2%	0.61	10	-2	0	
	Cavendish European	Medium	+2%	0.80	29	9	-2	
Buy	F & C European Growth	Medium	+7%	0.86	42	5	-4	
	Fidelity European	Medium	+5%	0.90	34	3	-3	
	Fidelity European Opps	Medium	+4%	0.88	42	6	-3	
	Franklin Euro Growth	Medium	-3%	0.73		2	-1	
	Franklin Euro Opportunties	Low	+1%	0.63		3	-2	
	Franklin Mutual European	Medium	-4%	0.84		-2	-4	
Buy	GAM Star Cont European	Medium	+7%	0.72	47	12	-2	
	GAM Star European Equity	Medium	+6%	0.75	43	9	-3	
	HSBC European Growth	Medium	+4%	0.81	32	4	-5	
	HSBC Eurotrack 100	Medium	+2%	0.92	30	-1	-4	
	Halifax European	Medium	+3%	0.94	39	1	-4	
Buy	Henderson European Focus	Medium	+8%	0.87	46	2	-6	
Buy	Henderson European Growth	Medium	+7%	0.82	48	8	-1	
	Henderson European Sel Opps	Medium	+6%	0.89	42	1	-5	
Buy	Invesco Perp Euro Equity Inc.	High	+8%	0.90	54	-0	-5	
Buy	Invesco Perp Euro Opp.	Low	+9%	0.64	55	13	-4	
Buy	Invesco Perp European Equity	High	+8%	0.91	59	1	-4	
	JOHCM Cont European	Medium	+6%	0.92	49	5	-4	
	JOHCM European Select Value	Medium	+6%	0.86	43	9	1	



Page 8

e			Superi-	Market	Perf	orma	ince			
Current Advice	Investment Fund	Risk	ority	Correla-	36 mth	12 mth	3 mth			
Advice		Rating	Rating	tion	mun	mun	mun			
	JPM Europe	Medium	+6%	0.91	45	4	-5			
Buy	JPM European Dynamic	Medium	+8%	0.88	53	4	-5			
Avoid	Jupiter Emerging European	High	-14%	0.48	-19	. 9	10			
Buy	Jupiter European	Low	+11%	0.71	54	13	-6			
2009	Jupiter European Income	Medium	+4%	0.87	37	6	-3			
	Kames European Equity	Medium	+4%	0.89	36	6	-5			
	L & G European	Medium	+6%	0.82	44	3	-4			
	Lazard European Growth	Medium	+4%	0.87	39	4	-4			
	Legg Mason Martin European	Medium	+4%	0.89	31	1	-6			
	Liontrust European Growth	Low	+4%	0.75	38	14	1			
	M & G European	Medium	+3%	0.87	33	4	-4			
	M & G European Index Tracker	Medium	+4%	0.94	38	1	-4			
	M & G European Strategic Val.	Medium	+3%	0.92	40	2	-4			
	M & G Pan European	Medium	-1%	0.67	20	2	-2			
	M & G Pan European Dividend	Medium	+6%	0.79	38	6	-4			
Buy	Marlborough European	Very Low	+8%	0.58	57	25	-0			
Duy	Neptune European Opps	High	+0%	0.78	22	-7	-11			
Avoid	Neptune Russia & Gtr Russia	Very High	-12%	0.39	-23	11	8			
,	Newton Continental European	Medium	+3%	0.93	38	5	-2			
	Old Mutual European Equity	Medium	+5%	0.90	37	0	-4			
Avoid	Pictet Eastern Europe	Very High	-17%	0.50	-26	2	9			
Avoid	Pictet Russian Equities	Very High	-11%	0.43	-19	14	17			
,	Royal London European Gth	Medium	+4%	0.81	33	-1	-4			
	SJP Continental European	Medium	+3%	0.83	34	-0	-6			
	SJP Greater European Prog.	Medium	+6%	0.87	45	10	-3			
	SSGA Europe Equity Tracker	Medium	+5%	0.78	42	3	-2			
Buy	SVM All Europe	Medium	+7%	0.82	43	8	-7			
Buy	SVM Continental European	Medium	+9%	0.76	62	9	-5			
Duy	Santander Europe	Medium	+6%	0.78	42	3	-5			
Buy	Schroder European	Medium	+7%	0.79	49	7	-2			
Duy	Schroder European Alpha Plus	Medium	+1%	0.79	22	3	-4			
Avoid	Schroder ISF Emerging Europe	High	-10%	0.54	-12	6	9			
/ 110.0	Schroder ISF European Equity	Medium	-0%	0.90	22	-4	-3			
	Scot Wid Euro Select Gth	Medium	+2%	0.86	29	3	-1			
	Scot Wid European Growth	Medium	+3%	0.89	34	1	-3			
Buy	Scot Wid HIFML European Focus	Low	+12%	0.67	61	14	-6			
Buy	Scot Wid HIFML European Strat.	High	+9%	0.90	56	5	-6			
,	Smith & Williamson European	Medium	+5%	0.83	46	3	-4			
	Stan Life Euro Equity Gth	Medium	+5%	0.86	34	3	-4			
	Stan Life European Equity Inc	Medium	+1%	0.83	24	3	-2			
	Stan Life European Ethical	Medium	+4%	0.82	37	5	-4			
	Stan Life TM European	Medium	+4%	0.79	36	5	-3			
	Stan Life TM Pan European	Medium	+5%	0.80	34	4	-5			
	Threadneedle Euro (Ex UK) Gth	Medium	+6%	0.90	40	6	-5			
	Threadneedle Euro Growth	Medium	+5%	0.89	38	5	-5			
Buy	Threadneedle Euro Sel Growth	Medium	+7%	0.84	38	5	-4			
,	Threadneedle Pan Euro Gth	Medium	+6%	0.49	38	2	-5			
	Vanguard FTSE Dev Europe Index	Medium	+6%	0.77	52	1	-3			
				· _			Ũ			
_	UNITED KINGDOM BASED LISTED INVESTMENT TRUSTS									
Buy	3i Infrastructure	Very Low	+9%	0.34	52	16	-1			
Avoid	Artemis Alpha	Very Low	-9%	0.29	-11	-10	-10			
Avoid	Baring Emerging Europe	Very High	-14%	0.47	-27	-1	5			

			International Investor						
Curren Advice		Risk Rating	Superi- ority Rating	Market Correla- tion	Perf 36 mth	orma 12 mth	ance 3 mth		
	Blackrock Greater Euro.	Medium	+5%	0.71	30	3	-8		
Buy Buy	European Assets	Medium	+10%	0.63	52	6	-6		
	Henderson Eurotrust	Medium	+9%	0.71	51	1	-9		
Buy	JPM European IT	Medium	+7%	0.61	39	-2	-10		
Buy	JPM European IT	Medium	+7%	0.71	46	-1	-8		
Avoid	JPM Russia	Very High	-15%	0.47	-29	7	7		
Buy	Jupiter European Opps	Medium	+14%	0.62	52	6	-14		
	The European IT	High	+3%	0.65	30	-11	-11		
	EUROPE SMALLER COS								

Baring German Growth

UNITED KINGDOM BASED UNIT TRUSTS

	Aberdeen European Small Coys	Medium	+1%	0.64	24	5	-5		
Buy	Henderson European Small Cos	Medium	+10%	0.73	68	17	-0		
Buy	Invesco Perp Euro Smaller Cos	Low	+9%	0.55	65	17	-4		
	Jupiter Euro Spec Sits	Medium	+5%	0.87	40	6	-4		
Buy	M & G European Smaller Coys	Medium	+8%	0.75	49	18	-2		
Buy	Schroder Euro Small Coys	Low	+11%	0.61	69	12	-2		
Buy	Threadneedle Euro Small Cos	Low	+9%	0.71	54	21	-1		
Buy	Threadneedle Pan Euro Sm Coys	Low	+9%	0.74	52	16	-4		
	United Kingdom based Listed Investment Trusts								
	Fidelity Euro V.	Medium	+5%	0.75	36	-3	-9		
Buy	JPM Euro Small Coys	Medium	+17%	0.49	85	24	-9		
	Montanaro European SC	Low	+5%	0.36	23	14	-8		
Buy	TR European	Medium	+14%	0.42	81	8	-7		

GERMANY

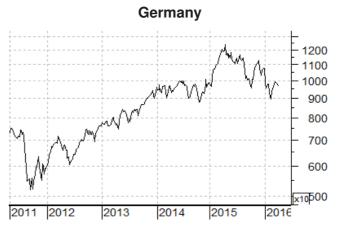
UNITED KINGDOM BASED UNIT TRUSTS

Low

+4%

0.95

49 7 -3



Next Issue:

The next issue of International Investor will be emailed in four weeks time on Monday May 9, 2016.

The print version will be delivered later that week, depending upon printing and postal delivery times.

INTERNATIONAL INVESTOR is published 12 times per year by Securities Research Company Ltd, 3/47 Boyce Ave, Mt Roskill, Auckland. Subscribe online at www.stockmarket.co.nz or email james@stockmarket.co.nz.

Readers are advised that they should not assume that every recommendation made in the future will be profitable or equal the performance of recommendations made in the past. The entire contents are copyright. Reproduction in whole or part is strictly forbidden.