Information and Advice on World Stockmarkets from Securities Research Company's . . .

# International Investor

Issue No. 274

www.stockmarket.co.nz

October 8, 2018

### Inside International Investor

Baillie Gifford Shin Nippon remains optimistic and Japanese stockmarket outlook bullish ...... 1, 2 Founder: James R Cornell (B.Com.)

### World Stockmarket Forecasts

Stockmarket		Fundamental	Technical	Monetary	Economic		Performance		Share
	Forecast	Indicators	Indicators	Indicators	Indicators	3 mths	6 mths	12 mths	Index
Australia	45%	Bullish	Neutral	Bearish	Neutral	-6.3%	-1.8%	-1.7%	6,143.25
Austria	57%	Bullish	Neutral	Bullish	Bearish		-8.4%	-0.4%	3,368.80
Belgium	49%	Bullish	Bearish	Bullish	Neutral		-10.6%	-10.5%	3,686.66
Canada	58%	Bullish	Neutral	Neutral	Neutral		+3.5%	-1.9%	15,946.17
Denmark	41%	Bullish	Bearish	Bullish	Bearish		-10.3%	-11.7%	932.37
Finland		Bullish	Bearish	Bullish	Neutral	-3.0%	-2.7%	-0.6%	9,869.64
France	53%	Bullish	Bearish	Bullish	Neutral	-2.3%	-4.6%	-1.8%	4,212.55
Germany	47%	Bullish	Bearish	Bullish	Neutral	-4.9%	-7.1%	-8.1%	12,111.90
Ireland	48%	Bullish	Bearish	Bullish	Neutral	-9.6%	-8.7%	-7.6%	6,450.73
Italy	49%	Bullish	Bearish	Bullish	Neutral	-8.7%	-16.3%	-10.8%	22,455.54
Japan	67%	Bullish	Bullish	Bullish	Neutral	+6.1%	+3.7%	+13.9%	23,783.72
Netherlands		Bullish	Bearish	Bullish	Bearish		-6.1%	-1.8%	539.51
New Zealand		Neutral	Neutral	Bullish	Bullish	-6.4%	-7.1%	-1.9%	1,752.76
Norway		Bullish	Bullish	Neutral	Bearish		+8.9%	+18.6%	1,056.95
Spain	57%	Bullish	Bearish	Bullish	Neutral	-8.3%	-10.4%	-10.3%	938.16
Sweden	71%	Bullish	Bullish	Bullish	Neutral	+2.3%	+1.7%	-5.0%	1,055.45
Switzerland	54%	Bullish	Neutral	Bullish	Bearish		+0.8%	-3.5%	9,042.08
Un. Kingdom		Bullish	Bearish	Bearish	Bullish	-5.2%	-5.2%	-2.3%	7,318.54
USA		Bearish	Bullish	Neutral	Bearish		+10.8%	+13.2%	2,885.57
Argentina	53%	Bullish	Bearish	Bearish	Bullish	-19.4%	-49.4%	-48.0%	30,168.72
Brazil	59%	Bullish	Bullish	Neutral	Neutral	+10.5%	-14.8%	-10.9%	82,321.53
Czech Rep.		Bullish	Neutral	Neutral	Bearish		-9.7%	+2.9%	1,103.38
Chile		Neutral	Bearish	Neutral	Bearish		-14.3%	-8.6%	26,792.58
China	49%	Neutral	Bearish	Bullish	Bullish	-0.7%	-17.3%	-18.4%	2,821.35
Greece	35%	Neutral	Bearish	Neutral	Bearish	-13.5%	-22.8%	-13.1%	658.97
Egypt	32%	Bullish	Bearish	Bearish	Bullish	-12.6%	-19.9%	+0.6%	14,104.90
Hong Kong	38%	Bullish	Bearish	Neutral	Bearish		-10.8%	-7.0%	26,572.57
Hungary	41%	Bearish	Bearish	Bullish	Bearish		-12.2%	-8.0%	36,945.25
India	32%	Bearish	Bearish	Neutral	Bearish		-10.4%	-4.6%	34,376.99
India Indonesia	30%	Bullish	Bearish	Bearish	Neutral	-4.7%	-15.6%	-13.5%	5,731.93
Israel	58%	Neutral	Bullish	Neutral	Bearish	+8.4%	+10.1%	+10.0%	1,480.26
Korea	47%	Bullish	Bearish	Neutral	Neutral	-1.8%	-11.8%	-4.1%	2,267.52
Malaysia	50%	Bullish	Neutral	Neutral	Neutral	+4.0%	-9.7%	+3.0%	1,777.15
Mexico	45%	Bullish	Bullish	Bearish	Bearish	-0.8%	-2.7%	-5.9%	48,052.85
Philippines	30%	Neutral	Bearish	Bearish	Neutral	-3.1%	-14.5%	-19.6%	7,078.20
Poland	42%	Neutral	Bearish	Neutral	Bearish	+2.6%	-10.2%	-10.8%	58,415.84
Portugal		Bullish	Bearish	Bullish	Bullish		-4.1%	+2.0%	3,081.13
Russia	55%	Bullish	Bearish	Bullish	Bearish		-18.0%	-10.4%	1,159.33
Singapore		Bullish	Bearish	Neutral	Neutral	-1.3%	-11.3%	-3.8%	3,209.79
Sth Africa		Bullish	Bearish	Neutral	Bullish	-13.5%	-20.9%	-11.4%	54,409.47
Taiwan		Bullish	Bearish	Bullish	Bearish		-7.7%	-1.8%	10,517.12
Thailand	44%	Bullish	Neutral	Neutral	Bearish				1,720.52
Turkey		Bullish	Bearish	Bearish	Neutral		-45.5%	-46.3%	
Venezuela		Bearish	Bullish	Neutral					364,524.40
One Year Forecasts	predict the pro								

**One Year Forecasts** predict the probability that a stock-market will rise over the next year. Investors should seek to invest in markets with forecasts of 60-100%, while avoiding markets with forecasts of 0-40%. Bullish = Favourable. Bearish = Unfavourable.

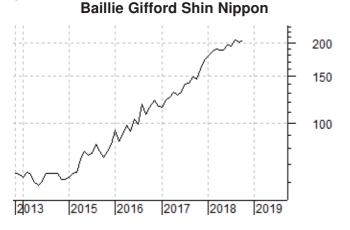
# Recommended International Investment Funds

#### Fund Reports

**Baillie Gifford Shin Nippon plc** lifted net assets 12.2% over the half year to 31 July, outperforming its smaller company Japanese benchmark index which rose just 2.1%. The share price was up 10.5%.

Disruptive online businesses performed well. A small investment in **Brainpad** "more than doubled", **Raksul**, an IPO during the period, rose 105.7%, with long term holdings, **Infomart** up 91.9% and **MonotaRO** up 72.6% for the period.

The Fund Manager believes "the operating environment" for "the most dynamic and innovative smaller businesses has improved immensely in recent years" and "this augers well for Shin Nippon" with the "opportunity to identify and invest in such exciting, high growth businesses".



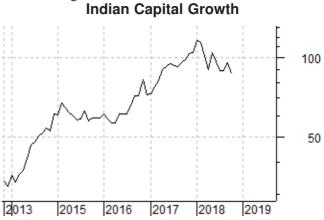
**India Capital Growth Fund**'s net asset value fell 14.9% over the half year to 30 June . . . slightly better than the benchmark index which fell 16.8%.

The discount to net assets widened from 8.3% to 18.0%, resulting in the share price falling 24.0%.

The Fund Manager believes that "regulatory changes and more effective legislation in 2017 and early 2018" will "pave the way for a period of sustainable growth" in India, especially for midcap Indian companies.

The directors are perhaps a little too concerned with *marketing* the company (which may help to narrow the discount) rather than just managing the investment portfolio and letting the market value the shares as it may. Frostrow Capital has been employed to market the shares to Wealth Managers and IFAs. Maitland PR has been employed as a Public Relations adviser, seeking "higher levels of coverage" of the company "in both trade and national media". The company's website is "undergoing a major upgrade" with a "friendlier user interface" and "regular updates" in "both written and video format".

These PR costs are not too excessive - about 0.1-0.2% of net assets per annum - but the only *sustainable* way to narrow the discount is to consistently turn in a good portfolio performance. So the *ideal* level of expenditure of both time and money on PR is <u>nil!</u> Directors and Managers should spend less time (i.e. no time) trying to manage the share price and <u>all</u> of their time running the business.

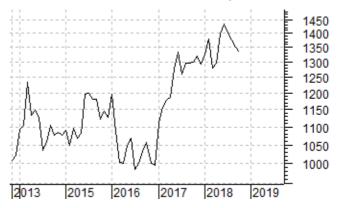


#### **Share Repurchases and Sales**

**Fidelity European Values plc** made five on-market share repurchases over the last four weeks to acquire 953,285 shares for £2.2 million.

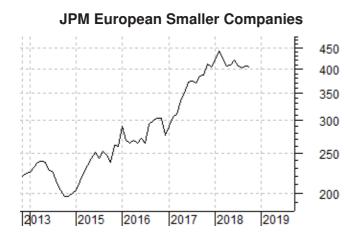
**Aberforth Smaller Companies plc** made three trades to repurchase 254,000 shares and return just under £3.4 million to investors.

### **Aberforth Smaller Companies**



**Fidelity Japan Trust plc** made four trades to acquire 170,500 shares for £260,885.

**Baillie Gifford Shin Nippon plc** continues to issue and sell new shares on-market at a 6-8% premium to net asset value. Over the last four weeks it sold 3,200,000 new shares in 11 on-market trades to raise over £6.4 million.





Curren Advice	•	EPIC Code	Initial Re Date		dation Price NZ Cents	Prem/ Disc to Net Assets	<u>Recent</u> Bid-Offer or Last Sale	Price NZ Cents	Gain or Loss %
	European								
HOLD	Fidelity European Values plc	FEV	13/05/03	46.4p	129.1	-10%	229.5p	467.2	+262
BUY	JPM European Smaller Cos	JESC	15/01/02	45.3p	153.2	-14%	391.0p	796.0	+420
	United States								
BUY	iShares S&P500 Utilities	IUSU	13/08/18	422.3p	819.4		414.75p	844.4	+3
BUY	iShares US Property Yield	IUSP	13/08/18	2227.5p	4322.7		2098.25p	4271.7	-1
	United Kingdom								
BUY	Aberforth Smaller Cos Trt plc	ASL	15/07/03	375.5p	1042.0	-14%	1312.0p	2671.0	+156
	Asian Regional		/ /						
HOLD	Aberdeen Asian Small Coys	AAS	09/09/03	89.2p	247.8	-17%	970.0p	1974.8	+697
HOLD	HSBC Asian Fund	*	10/11/98	34.4p	106.3		125.6p	255.7	+141
HOLD	Janus Hend Asia Pac Capital	*	08/08/00	342.2p	1122.6		1062.0p	2162.1	+93
HOLD	Scot Oriental Smaller Coy	SST	11/11/03	121.9p	330.5	-16%	896.0p	1824.1	+452
	India								
BUY	India Capital Growth plc	IGC	07/11/16	80.5p	137.6	-11%	80.5p	163.9	+19
HOLD	Stewart Ivory Indian Sub-Cont	*	13/12/10	209.2p	442.0		455.81p	928.0	+110
	Japan								
HOLD	Baillie Gifford Shin Nippon plc	BGS	11/01/94	31.2p	88.1	+6%	203.0p	413.3	+369
BUY	Fidelity Japan Trust plc	FJV	10/01/06	126.0p	322.7	-10%	161.0p	327.8	+2
HOLD	Invesco Perp Japan Small Coys	*	13/07/99	61.3p	182.3		136.24p	277.4	+52
	Korea								
HOLD	Baring Korea Trust	*	12/04/94	81.1p	209.4		354.6p	721.9	+245
	International								
BUY	Herald Investment Trust	HRI	12/10/04	310.8p	820.1	-16%	1275.0p	2595.7	+216
* United	Kingdom based Unit Trust								

The average Gains/Losses of all current investments from initial recommendation is +202.2%. This is equal to an average annual rate of +14.6%, based upon the length of time each position has been held. The average annual rate of gain of ALL recommendations (both the 16 current and 51 closed out) is +13.7%.

### **Other Shares**

"Clean" unit prices are: HSBC Asian Fund 146.2 pence, Janus Henderson Asia Pacific Capital 1185 pence, Stewart Investors Indian Sub-Continent 230.78 pence, Invesco Perpetual Japanese Smaller Companies 419.5 pence and Baring Korea 354.6 pence.

# Investment Fund Survey

Current Advice	Investment Fund	Risk Rating	Superi- ority Rating	Market Correla- tion		orma 12 mth	ance 3 mth	Current Advice	Investment Fund	Risk Rating	Superi- ority Rating	Market Correla- tion	Perf 36 mth	orma 12 mth	ance 3 mth
	INTERN	ΑΤΙΟΙ	VAL						Jupiter Global Managed	Medium	+0% +3%	0.90 0.83	33 34	20 23	10 6
	AUSTRALIAN BAS			то					Jupiter Int'l Financials Jupiter Merlin Worldwide	High Medium	-2%	0.83	34 24	18	4
					~~~		-		Kames Global Equity	High	+5%	0.60	45	24	3
	BT International	Low	+1%	0.86	28	17	5		L & G Global 100 Index	Medium	+3%	0.88	46	24	8
Avoid	Commonwealth Int'l Share	Very Low	+2% -9%	0.10 0.59	30 -3	21 -5	8 -1		L & G Global Equity Index	Medium	+1%	0.95		20	6
Avoid	MLC Aust - Platinum Gbl MLC MKey Global Share	Very High High	-9% -4%	0.59	-3 14	-5 17	-1		L & G International Index	Medium	+3%	0.93	37	21	6
	Perpetual Fid. Intern'l	Low	+1%	0.87	28	13	2		L & G Worldwide	High	+3%	0.62	35	12	1
	Perpetual ICSav - Int'l	Low	+1%	0.78	28	13	2		Lazard Global Equity Income	Medium	-3%	0.86	25	13	5
Avoid	Platinum International	Low	-8%	0.31	-1	-4	-10		Legg Mason Martin Global Equ.	Medium	-2%	0.92	21	14	4
	UNITED KINGDOM								Liontrust Global Income	Low	-6%	0.77	40	8	-0
	AXA Framlington Financial	Very High		0.87	30	14	6		M & G Global Dividend M & G Global Recovery	Medium Very High	+2% -3%	0.82 0.85	43	21 15	6 3
	AXA Framington Global Opps	Medium	-0% +1%	0.87	38	23	6		M & G Global Select	High	+0%	0.83		21	5
	AXA Rosenburg Global	High	+4%	0.69	51	20	6		Majedie Global Focus	High	-1%	0.83		17	4
	Aberdeen Capital	High	-3%	0.92		13	2		Marlborough ETF Global Growth	Low	-4%	0.71	3	7	1
	Aberdeen Ethical World	Medium	-2%	0.90	30	15	3		Marlborough Global	Medium	+0%	0.85	26	16	3
	Aberdeen Global World Equity	Medium	-2%	0.88	26	12	3		NFU Mutual Global Growth	High	-2%	0.80		6	-1
	Aberdeen World Equity	Medium	-1%	0.88		12	3		Neptune Global Equity	High	+1%	0.85	28	23	3
	Aberdeen World Equity Income	Medium	-5%	0.72		3	2		Neptune Global Income	Medium	-5%	0.83	11	19	6
	Allianz Best Style Global Eq	Medium	-0%	0.41		16	5		Neptune Global Small Coys	Very High		0.74	30	40	7
	Aptus Global Financial	Low	+6% -3%	0.30		10	2 4		Newton Global Equity Newton Global Income	Medium Very Low	-1% +2%	0.82 0.74	35	21 18	7 6
	Architas MA Blended Growth Ardevora Global Equity	Medium High	-3% +3%	0.82 0.81		16 23	4 5		Newton Global Opportunities	Low	+2%	0.74	31	21	7
	Ardevora Global Long Only	High	+3%	0.81		23	4		Old Mutual Global Equity	Medium	+0 %	0.89	47	22	5
	Artemis Global Equity Income	High	-3%	0.84		15	3		Old Mutual World Equity	Medium	+5%	0.93	47	23	6
	Artemis Global Growth	High	+1%	0.90	30	17	5		Omnis Developed Markets	High	-4%	0.86		10	3
	Artemis Global Income	High	-3%	0.86	13	14	3		PUTM International Growth	Medium	-2%	0.92		11	2
	Artemis Global Select	Medium	+2%	0.91	35	22	6		Polar Global Insurance	Low	+5%	0.53	45	19	11
Buy	Aubrey Global Conviction	Very High	+9%	0.49		26	0		Rathbone Global Opportunies	Medium	+5%	0.76	47	32	7
	Aviva Global Equity Income	High	-2%	0.93		20	5		Royal B of S International Gth	Medium	-2%	0.92	22	19	6
	Aviva International Index	Medium	+2%	0.96	40	20	6		Royal London GMAP Dynamic	High	-3%	0.91		18	4
	BG Global Alpha Growth	High	+4%	0.89	51	22	4		SJP Global	Medium	+1%	0.91	33	17	5
Buy	BG Global Discovery	High	+10%	0.59	68	48 13	10 4		SJP Global Equity	Medium Low	+0% -2%	0.95	31 25	15 14	3 7
Buy	BG Global Income BG Global Select	High High	-3% +9%	0.93 0.82		30	4 5		SJP Global Equity Income SJP International	High	-2% +4%	0.86 0.42	25 47	39	/ 19
Duy	BG International	High	+5%	0.88	54	23	3		SJP UK & International Income	Medium	-4%	0.72	4	10	-2
	BNY Mellon Long Term Global	Medium	+3%	0.84	04	27	8		SJP Worldwide Opportunities	Medium	+1%	0.93	31	19	7
	Barclays Global Core	Medium	+0%	0.85	35	18	6		SVM World Equity	Medium	+0%	0.82	28	17	4
	Blackrock Global Equity	Medium	-3%	0.87	20	10	6		Schroder Global Alpha Plus	High	+1%	0.95	29	15	4
	Blackrock Global Income	Medium	-2%	0.79	23	10	6		Schroder Global Equity	Medium	+2%	0.94		23	6
	Capital Global Equity	Medium	+1%	0.90		21	4		Schroder Global Equity Income	Medium	+2%	0.79	37	18	2
	Capital Group Global Gth & Inc	Medium	+3%	0.87	42	21	6		Schroder MM International	Medium	-0%	0.93	25	12	4
	Capital World Dividend Grow.	Low	-3%	0.86		13	4		Schroder QEP Global Active	Medium	+0%	0.93	32	16	5
	Dimensional Int'l Value	High	+2%	0.89	36	17	6		Schroder QEP Global Core	Medium	+0%	0.93		21	7
	Dimensional International	Medium	+3%	0.70	40	20	5 1		Scot Wid Environmental Inv Scot Wid Global Growth	High	-5% +0%	0.78 0.95	14 37	17 19	2 5
	EdenTree International F & C Responsible Glb Equity	Low Medium	-1% +3%	0.85 0.92	44	11 25	8		Scot Wid Global Select Gth	Medium Medium	-3%	0.95	26	19	3
	Fidelity Allocator World	Medium	+3 %	0.92	33	19	5		Scot Wid Int Equity Tracker	Medium	+2%	0.85	39	19	5
	Fidelity Global Consumer Ind	Low	+3%	0.63	00	26	2		Scot Wid MM International	Medium	+1%	0.96	34	17	5
	Fidelity Global Dividend	Low	-0%	0.79	25	16	6		Scot Wid Stockmarket Gth	Medium	-2%	0.95	17	13	2
	Fidelity Global Enhanced Inc	Very Low	-4%	0.32	-3	-10	-17		Stan Life Global Equity Uncon.	Medium	-3%	0.88	14	9	0
	Fidelity Global Financial	High	+2%	0.78		14	6		Stewart Worldwide Equity	Low	+1%	0.77	30	12	1
	Fidelity Global Focus	Medium	+2%	0.90	37	22	1		Stewart Worldwide Leaders	Low	+2%	0.76	31	15	2
	Fidelity Global Industrials	Medium	+2%	0.62		23	7		Stewart Worldwide Sust.	Medium	+4%	0.75	36	16	3
	Fidelity Global Spec Sits	Medium	+5%	0.94	44	21	7		Stonehage Global Equities	Very High		0.89		11	4
	Fidelity Index World	Medium	+3%	0.90	44	26	6	Duni	Stonehage Global Equities II	High	-6%	0.88		10	3
	Fidelity Open World First State Global List Infra	Medium Very Low	+1% -4%	0.97 0.47		16 3	4 -2	Buy	T Rowe Price Gbl Focused T Rowe Price Global Growth	Medium Medium	+8% +5%	0.75 0.83		31 23	4 2
	GAM Star Worldwide Equity	High	-4%	0.47	17	6	-2		Threadneedle Global Ex Alpha	High	+3%	0.83	38	23	5
	GS Global Equity Partners	Medium	+0%	0.88	.,	19	5		Threadneedle Global Select	High	+3%	0.95	43	23	5
	GS Strategic Gbl Equity	Medium	+0%	0.96		17	4		UBS Global Optimal	High	+0%	0.94	35	20	4
	Guinness Global Equity Income	Medium	-2%	0.80		19	6		Vanguard FTSE Dev World Index	Medium	+3%	0.92	43	22	7
	Guinness Global Innovators	Very High	+4%	0.79	46	15	1		Vanguard Global Small-Cap Ind.	Medium	+3%	0.85	42	20	3
	Halifax International	Medium	+2%	0.95	35	19	5	Avoid	Veritas Global Equity Income	Medium	-14%	0.31		-5	7
	Hermes Gbl Equity	Medium	+3%	0.89		18	6	Avoid	Veritas Global Focus	Low	-16%	0.11		-14	8
	Hermes Gbl Equity F	Medium	+3%	0.91		21	6		Virgin Climate Change	High	-5%	0.66	5	13	2
	Invesco Perp Global Equity Inc	High	+1%	0.41	25	13	3		Virgin Global Share	High	-3%	0.72		11	1
	Invesco Perp Global Equity	High	+1%	0.49	28	12	1		WAY Green Portfolio	Medium	-3%	0.65		19	10
	Invesco Perp Global Opport. Investec Global Dynamic	High	+2%	0.34 0.92	34 28	9 21	-3 5		Winton Global Equity	High	-2%	0.87		16	5
	Investec Global Energy	High High	+0% -6%	0.92	20 14	18	3		Australian Listed	INVEST	MENT I	RUSTS			
	Investec Global Equity	High	+0%	0.96	28	19	5		Platinum Capital	Medium	-4%	0.28	-1	6	-11
	Investec Global Spec Sits	High	+5%	0.79	46	18	4		Templeton Global	Medium	-6%	0.52	10	6	-1
	Investec Goobal Strategic	High	+6%	0.93		20	4		UNITED KINGDOM BASED L	isted II	NVESTN	ient T	RUST	S	
	JGF-Jupiter Global Financials	Medium	-2%	0.56	17	23	6		Alliance Trust	High	+2%	0.89	37	15	4
	JOHCM Global Opportunities	Very Low	-3%	0.66		15	6		Brit Empire Securities	High	+1%	0.81	38	18	2
	JOHCM Global Select	Low	+4%	0.72		23	1		Brunner Invest. Trust	High	+1%	0.69	27	16	1
	JPM Global Equity Income	High	+2%	0.82	35	15	5		Caledonia	High	-6%	0.55	6	8	-1
	JPM Global Unconstrained	High	-1%	0.86		16	3		EP Global Opportunities	Very High		0.73	22	12	5
Avoid	Janus Hend Global Equity Inc.	High	-11%	0.76		10	4	Avoid	Edinburgh Investment	Medium	-12%	0.52	-20	5	0
	Janus Hend Global Financials	Medium	-4%	0.65	13	18	5	Buy	Edinburgh Worldwide	Very High		0.54	88	62	11
	Janus Hend MM Global Select	High	-2%	0.92	07	16	4		Foreign & Colonial	High	+3%	0.91	41	27	5
	Jupiter Ecology Jupiter Financial Opps	Medium High	-0% +1%	0.87 0.85	27 31	8 24	3 5		Invesco Perp Sel Global	Medium	-3%	0.86	12	11	3
	Jupiter Fund of Invest Trusts	High High	+1% -0%	0.85	31 19	24 17	5 1	Avoid	Law Debenture Corp. Majedie Investment	High Medium	-6% -7%	0.71	0	10 4	3 -2
	Jupiter Global Equity Inc	Medium	-0%	0.85	28	14	7	Avolu	Majedie Investment Martin Currie Portfolio	Medium Medium	-7% +0%	0.36 0.83	-10 30	4 19	-2 7
	,				20					MouldIII	+U /0	0.00	00	13	,

October 8, 2018

			Superi-	warket		orma	nce
Current	Investment Fund	Risk	ority	Correla-	36	12	3
Advice		Rating	Rating	tion	mth	mth	mth
		-	-				
Buy	Monks Investment	Very High	+12%	0.74	79	27	0
	Murray International	Medium	-6%	0.58	11	-6	-0
	New Star	Low	+2%	0.29	27	11	-2
	Pantheon International	Very Low	+4%	0.32	37	23	7
Avoid	Personal Assets Trust	Very Low	-7%	0.68	-3	5	1
	RIT Capital Partners	Low	-2%	0.55	12	12	-0
	Scottish American Inv.	Medium	+1%	0.70	27	13	6
Buy	Scottish Mortgage & Trt	High	+13%	0.62	82	38	4
	Secs Trust of Scotland	Medium	-5%	0.80	16	11	4
	Witan Investment Coy	High	+1%	0.90	23	15	3

Market Barfarmana

### **INTERNATIONAL SMALLER COS**

UNITED KINGDOM BASED UNIT TRUSTS

UNITED MINUDOW BASED UNIT TRUSTS								
	Allianz Global Small Cap	Medium	-3%	0.88	22	21	3	
	GS Global Small Cap Core Eq	High	+0%	0.86		23	4	
	Hermes Gbl Small Cap Equity	Medium	+1%	0.79		25	3	
	Invesco Perp Global Small Cos	Medium	-0%	0.91	34	12	1	
	McIlroy & Wood Smaller Coys	Medium	+0%	0.88		28	6	
	Santander Global Emerg. Shares	High	-3%	0.62	30	6	1	
	Stan Life Global Small Coys	Medium	+6%	0.83	66	30	6	
	Stan Life TM International	High	-3%	0.87	36	19	5	
	UNITED KINGDOM BASED	Listed In	VESTM	ent Tr	RUST	S		
	F & C Global Small Cos	High	-2%	0.83	28	17	3	
	Oryx Int'l Growth	Very Low	+2%	0.33	17	26	3	

### **UNITED STATES**

	ONTLL	JIAI	L3					
	AUSTRALIAN BA	sed Unit	TRUST	ſS				
	BT American Growth	Low	+0%	0.82	42	26	8	
					74	20	0	
	UNITED KINGDOM							
	7IM US Equity	Medium	-0%	0.86		23	7	
	AXA Framlington American Gth	High	+3%	0.72	50	43	12	
	AXA Rosenburg American	Medium	-2%	0.74	33	26	7	
	Aberdeen Global Nth Amer	Medium	-2%	0.81	41	25	7	
	Aberdeen Northern America	Medium	+1%	0.81	43	25	7	
Avoid	Aberdeen UK Enhanced Equity	Medium	-8%	0.54	11	15	-0	
	Allianz Best Styles US Equity	High	+2% -0%	0.83 0.84	43	26 23	8 8	
Auraid	Allianz US Equity	High					2	
Avoid	Artemis US Absolute Ret. Aviva US Equity Income II	Very Low Medium	-10% -1%	0.21 0.63	-10 47	8 19	2	
	Aviva US Equity Income	Medium	-1%	0.83	38	19	7	
Buy	BG American	Medium	+13%	0.72	101	58	9	
Duy	Blackrock US Dynamic	High	+1%	0.79	51	28	9	
	Blackrock US Opportunites	Medium	-3%	0.67	27	22	5	
	F & C North American 1	Medium	+0%	0.76	46	25	8	
	Fidelity American	Medium	-2%	0.79	31	23	6	
	Fidelity Index US	Medium	+2%	0.81	55	32	8	
	Franklin US Opportunities	Medium	+2%	0.66	44	35	6	
	GS US Equity Portfolio	Medium	+0%	0.89		27	9	
	GS US Focused Growth	Low	+6%	0.62		41	7	
	HSBC American Index	Medium	+5%	0.63	71	27	8	
	Halifax North American	Medium	+2%	0.77	45	26	7	
	Hermes US All Cap Equity	Medium	-0%	0.88		27	8	
	Invesco Perp US Equity	High	-2%	0.67	39	20	6	
	Investec American	Medium	+5%	0.60	63	33	6	
	JPM America Equity	Medium	+3%	0.88		29	8	
	JPM US Equity Income	Medium	-0%	0.81	43	23	8	
	JPM US Select	High	+1%	0.87	50	28	9	
	Janus Hend US Growth	High	-5%	0.61	17	33	9	
	Jupiter North America	Medium	-2%	0.84		18	7	
	L & G US Index	High	+6%	0.61	71	28	8	
	Legg Mason Martin Nth Amer	Medium	+0%	0.80	45	32	8	
	M & G North American Value	Medium	+1%	0.75	45	22	5	
	M & G Nth American Dividend	Medium	+0%	0.65	48	28	6	
	MFS Meridian US Conc Gth	Medium	-0%	0.49		28	10	
	Neptune US Income	Medium	+0%	0.83	50	27	8	
	Neptune US Opportunities	High	+0%	0.75	39	34	8	
	Old Mutual North American	High	+3%	0.81	54	26	6	
	Omnis US Equity	Low	+1%	0.78		24	8	
	SJP North American	Medium	+1%	0.69	46	20	4	
	SSGA North America Eq Tracker	High	+1%	0.78	50	25	7	
	Santander US Equities	Medium	+2%	0.79	47	27	7	
	Scot Wid American	Medium	+0%	0.77	45	25	7	
	Smith & Williamson North Amer.	Low	+5%	0.70	~~	27	7	
	Stan Life America	High	-5%	0.77	28	13	3	
Durin	Stan Life TM North American	High	-2%	0.80	36	21	6	
Buy	T Rowe Price US Blue Chip	Medium	+9%	0.72		41	8	
Buy	T Rowe Price US Large Cap	Medium	+8%	0.71		41	8	
	T Rowe Price US Large Cap Val	Medium	-2%	0.72	50	17	5	
	Threadneedle American Ex Alpha Threadneedle American Gth	Medium	+4% +1%	0.82 0.74	52 50	30 29	8 9	
	Threadneedle American Gth Threadneedle American Select	High	+1% +1%	0.74	50 48	29 27	9 8	
		High	+1%		48 37	27	8	
	UBS US Equity UBS US Growth	High	-1% +3%	0.77 0.72	37 59	20 41	4	
	Vanguard US Equity Index	High Medium	+3%	0.72	59 51	28	9	
	Winton US Equity Index	High	+1%	0.91	51	28	9 6	
				_			0	
	UNITED KINGDOM BASED	LISTED IN						
	JPF American	High	-2%	0.78	46	31	11	
	North Atlantic Small Co	Medium	-3%	0.54	21	23	4	



Page 5

Threadneedle Amer Small Cos	Low	-1%	0.70	33	22
UNITED KINGDOM BASED	LISTED	INVESTME	ent Ti	RUST	s

Jupiter US Small & MidCap Coys

Schroder US Mid Cap

Schroder US Smaller Covs

JPM US Smaller Coys Medium +2% 0.52 58 35 12

Medium

Very Low

Medium

-3%

-1%

-2%

0.68

0.65

0.68

37 31 6

35 18 6

39 21 5

4

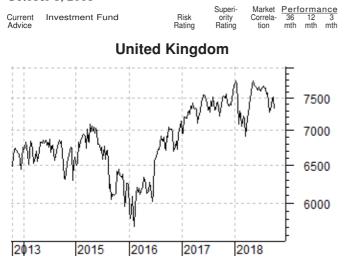
### UNITED KINGDOM

UNITED KINGDOM BASED UNIT TRUSTS 7IM UK Equity Value Medium 0.86 -1% 13 0 AXA Framlington Blue Chip Medium +1% 0.83 2 9 -1 AXA Framlington UK Growth +1% 0.75 12 Medium 3 -1 AXA Framlongton UK Select Opps -0% 0.58 -4 9 -2 Low Aberdeen Global UK Equity I ow +2% 074 10 -1 Aberdeen Property Share +2% 0.27 -5 -2 Verv Low 15 Aberdeen Responsible UK Equity +5% 0.70 23 17 Low 1 Aberdeen UK Equity Low +4% 0.75 13 -1 Aberdeen UK Equity Income 5 Medium +0% 0.78 11 0 Aberdeen UK Mid-Cap Buy Low +7% 0.57 16 1 Allianz UK Equity Income Low +1% 0.71 9 -4 Allianz UK Opportunities 21 -1 0.54 +6% 15 Low Architas MM UK Equity 0.72 13 0 Very Low +3% Buy Ardevora UK Equity Very Low +8% 0.34 14 7 -6 -2 Ardevora UK Income -2% Low 0.55 Artemis Capital Medium +5% 9 12 -0 0.64 Artemis Income Low -1% 0 77 7 -1 Artemis UK Select +5% 0.49 11 -0 Low Artemis UK Special Sits -0% -3 Low 0.72 8 Buy Artemis US Equity Very Low +13% 0.38 50 31 8 Artemis US Extended Alpha Verv Low +13% 0.33 55 27 8 Buy Buy Artemis US Select 0.36 51 33 8 Very Low +14% Aviva UK Equity Low +4% 0.83 11 -1 Aviva UK Equity Income +2% Low 0.82 12 -1 Aviva UK Growth 15 -0 Low +6% 0.56 16 Aviva UK Index Tracking Medium -1% 0.94 9 0 Aviva UK Opportunities 7 Medium +1% 0.76 15 1 BG UK Equity Alpha Buy Low +13% 0.50 26 Barclays UK Alpha Low +2% 0.66 10 12 -1 Barclays UK Alpha S2 +2% Low 0.68 10 11 -1 Barclays UK Core 0.74 0 +4% 16 13 Low Barclays UK Equity Income Barclays UK Equity Income S2 Very Low +3% 0.66 7 12 -1 Very Low 7 12 +2% 0.66 -1 Barclays UK Opportunities 21 Very Low +5% 0.62 15 1 Buy Blackrock Growth & Recovery Very Low +13% 0.20 21 0 17 Blackrock UK +7% 21 Buy Very Low 0.08 -1 Blackrock UK Absolute Alpha Very Low -4% 0.27 -15 4 -1 Blackrock UK Equity Medium +4% 0.79 17 17 0 Blackrock UK Focus Medium +1% 0.64 1 19 -1 Blackrock UK Income Medium +3% 0.77 5 12 0 Buy Blackrock UK Special Sits Low +7% 0.65 21 17 -1 Dimensional UK Core Equity Medium +3% 15 15 0.87 -0 Dimensional UK Value Medium +4% 0.74 14 14 -0 EdenTree UK Equity Growth Very Low +5% 0.47 15 1 F & C FTSE All Share Medium +0% 0.90 9 -0 F & C Responsible UK Equity Medium +5% 0.70 16 17 1 F & C Responsible UK Income Low -2% 0.63 -8 7 -0 F & C UK Alpha Low +1% 0.59 6 13 -1 F & C UK Equity Income Medium +1% 0.75 0 8 -2 Fidelity Index UK Low +5% 0.14 17 17 -0 Fidelity Special Situations Low +6% 0.66 16 14 1 Fidelity UK Opportunities +6% 0.59 13 10 -3 Low

### Page 6

Page	0		Cumori	Markat	Der							Markat			
Current Advice	Investment Fund	Risk Rating	Superi- ority Rating	Market Correla- tion	36 mth	forma 12 mth	3 mth	Current Advice	Investment Fund	Risk Rating	Superi- ority Rating	Market Correla- tion		12	3 mth
	Fidelity UK Select	Medium	+3%	0.68	6	13	-1		Royal London FTSE 350 Tracker	Medium	+3%	0.85	15	14	0
	Franklin UK Equity Income	Medium	+3%	0.84	13	12	0		Royal London UK Equity	Medium	+2%	0.83	10	16	0
	Franklin UK Managers Focus Franklin UK Opportunties	Low Medium	+5% +2%	0.43 0.81	9 6	14 12	-2 -0		Royal London UK FTSE4GOOD Royal London UK Growth Trust	Medium Medium	+1% +1%	0.92 0.81		13 12	0 -1
	Franklin UK Rising Dividends	Low	+4%	0.70	14	10	-0		Royal London UK Opportunities	Medium	+0%	0.72	-0	12	-1
Buy	GS US Core Equity	Very Low	+13%	0.41		28	8	Duni	SJP Equity Income	Very Low	+1%	0.72	7	15	-0
Buy	HL MM Income & Growth HL MM Special Situations	Low Very Low	+1% +7%	0.79 0.69		11 15	0 3	Buy	SJP Ethical SJP UK & General Progressive	Very Low Low	+8% +3%	0.11 0.87	29 4	34 12	3 -1
20)	HSBC FTSE 100 Index	Medium	+2%	0.91	14	14	-0		SJP UK Growth	Medium	+2%	0.82	8	10	-2
	HSBC FTSE 250 Index	Low	+4%	0.60		13	-1		SJP UK High Income	Medium	-3%	0.69	-13	3	-2
	HSBC FTSE All Share Index HSBC UK Freestyle	Medium Low	+3% -1%	0.92 0.64	-9	14 9	-0 0		SJP UK Income SSGA UK Equity Tracker	Medium Low	-2% +4%	0.65 0.76	-6 16	11 13	-2 0
	HSBC UK Gth & Inc	Low	-0%	0.87	0	10	0		SVM UK Growth	Very Low	+6%	0.39	10	17	-0
Buy	Halifax Ethical	Very Low	+7%	0.45	30	15	3	Buy	SVM UK Opportunities	Very Low	+7%	0.50	18	16	-1
	Halifax Special Situations Halifax UK All-Share Index	Low Medium	+2% +4%	0.70 0.89	9 10	12 13	-2 -0		Santander Equity Income Santander N&P UK Growth	Medium Low	-4% -1%	0.85 0.65		8 11	-2 -2
	Halifax UK Equity Income	Medium	+3%	0.86	11	14	-0		Santander Stockmarket 100	Medium	+2%	0.91	13	13	-0
	Halifax UK FTSE 100 Index	Medium	+2%	0.90	11	13	-0		Santander UK Equities	Low	+2%	0.73	5 5	13	-0
	Halifax UK Growth Invesco Perp High Income	Medium Low	+2% -3%	0.84 0.76	11	13 8	-1 1		Santander UK Growth Schroder Core UK	Low Medium	+2% +1%	0.63 0.86	5	14 11	0 -2
	Invesco Perp Income	Low	-4%	0.75		7	1	Buy	Schroder Income	Low	+7%	0.85		20	1
	Invesco Perp Income & Growth Invesco Perp UK Growth	Low	+1%	0.70	-0 4	10 10	-1 -5		Schroder MM UK Growth	Low	+1%	0.78	5	10	-1 1
	Investec UK Alpha	High High	+3% +3%	0.53 0.46	4 5	11	-5 0		Schroder Recovery Income Schroder UK Alpha Income	Low Medium	+5% -1%	0.80 0.58	-5	15 2	-4
	Investec UK Equity Income	Low	+2%	0.72		12	0		Schroder UK Alpha Plus	Medium	+4%	0.84	8	14	0
	Investec UK Spec Sits	Low	+2% -0%	0.83 0.59		9 7	-1 1		Schroder UK Equity Acc Schroder UK Mid 250	Medium	+3% +4%	0.83 0.39	6 3	11 10	-1 -3
	Investec UK Total Return JOHCM UK Dynamic	Very Low Medium	-0% +6%	0.59	22	15	-1		Schroder UK Opportunities	Low Low	+4%	0.39	3	10	-3
	JOHCM UK Equity Income	Medium	+5%	0.76	17	14	-2		Scot Mut UK All Share Index	Medium	+3%	0.90		13	-0
	JOHCM UK Growth JOHCM UK Opportunities	Medium Very Low	+4% +2%	0.78 0.78	4	12 10	-2 1		Scot Wid MM UK Equity Focus Scot Wid MM UK Equity Gth	Medium Medium	+3% -0%	0.83 0.80	13 2	15 11	1 -1
Buy	JPM MultiManager Growth	Very Low	+10%	0.61	4	18	2		Scot Wid MM UK Equity Guil	Low	+1%	0.80	7	11	0
	JPM UK Dynamic	Medium	+6%	0.71	12	18	0		Scot Wid Opportunities	Very Low	+5%	0.64	20	15	3
	JPM UK Equity Core JPM UK Equity Growth	Medium Medium	+4% +5%	0.90 0.78		13 15	0 -1		Scot Wid UK All Share Track Scot Wid UK Equity Income	Low Medium	+4% +2%	0.78 0.82	16 13	13 13	0 1
	JPM UK Higher Income	Medium	+3%	0.78	3	13	-1		Scot Wid UK Growth	Medium	+2%	0.60	12	13	0
-	JPM UK Strategic Equity Income	Medium	+4%	0.71	.7	11	-1		Scot Wid UK Select Gth	Medium	+2%	0.63	11	12	-0
Buy	Janus Hend UK Alpha Janus Hend UK Equity Income	Low Very Low	+7% -3%	0.59 0.63	17	14 4	1 -2	Avoid	Scot Wid UK Tracker Smith & Williamson UK Equ Inc	Low Medium	+2% -8%	0.81 0.83	14	12 -2	0 -3
	Janus Hend UK Index	Medium	+3%	0.93		13	-0	Avoia	Smith & Williamson UK Equ file	Low	+4%	0.67		12	-1
	Janus Hend UK Tracker	Medium	+2%	0.91	13	13	-0		Stan Life TM UK Equity General	Low	+2%	0.77	9	13	1
	Jupiter Growth & Income Jupiter Income Trust	Medium Medium	+1% +3%	0.65 0.90	4	3 14	-0 1		Stan Life UK Equity Gth Stan Life UK Equity High Inc	Low High	+1% +6%	0.66 0.74	7 18	15 13	1 1
	Jupiter Responsible Income	Medium	-2%	0.78	-3	7	0		Stan Life UK Equity High Alpha	Low	+4%	0.44	9	16	-0
	Jupiter UK Alpha	Medium	-1%	0.67	-5	7	-1	Buy	Stan Life UK Equity Recovery	Medium	+10%	0.32	43	9	-0
Buy	Jupiter UK Growth Jupiter UK Special Situations	Low Medium	-2% +8%	0.45 0.59	-13 30	9 12	-2 -0	Buy	Stan Life UK Ethical Trust Stan Life UK Opportnities	Very Low Very Low	+6% +7%	0.30 0.18	13 16	15 19	2 1
20)	Kames UK Equity	Medium	+3%	0.59	5	11	-1	Day	Std Life TM UK Equity General	Low	+3%	0.83		13	1
Duri	Kames UK Opportunities	Low	+2%	0.62	3	12	-2		Stonehage Core UK Equity	Low	-0%	0.67		6	-2
,	L & G Growth L & G UK 100 Index	Medium Medium	+8% +5%	0.49 0.82	25 22	19 14	-1 0	Buy	Stonehage UK Equity Income T Bailey Growth	Very Low Very Low	-2% +9%	0.74 0.35		13 17	2 4
	L & G UK Alpha	Very Low	+0%	0.24	-4	-3	-7	,	Templeton Growth	Low	+5%	0.60	26	15	4
	L & G UK Equity Income	Medium	+1%	0.82	-2	8	-2 -0		Threadneedle UK	Low	+1%	0.77		9	-2 -1
	L & G UK Index L & G UK Select Equity	Medium Medium	+3% +4%	0.91 0.83	13	14 10	-0 -2		Threadneedle UK Equity Income Threadneedle UK Equity Alpha	Low Low	+2% -3%	0.61 0.67		8 7	0
	L & G UK Spec Sits	Low	+3%	0.57	7	7	-3		Threadneedle UK Growth & Inc	Medium	-0%	0.70		9	-2
	Lazard UK Omega Liontrust FTSE 100 Tracker	Medium Medium	+5% -1%	0.69 0.88	15	14 9	-0 -0		Threadneedle UK Property Threadneedle UK Select	Very Low Low	-3% -3%	0.00 0.45	-15 -17	8 8	1 -2
	Liontrust Macro Equity Income	Low	-1%	0.88	-4	9	-0	Buy	UBS S&P 500 Index	Low	-3% +11%	0.45	-17	8 27	-2
	Liontrust Macro UK Growth	Very Low	-0%	0.61		11	0		UBS UK Equity Income	High	+6%	0.78	26	11	-1
	Liontrust Special Situations Liontrust UK Growth	Low Low	+5% +3%	0.77 0.81		20 14	3 1		UBS UK Opportunities Unicorn Outstanding British	Medium Very Low	+5% +4%	0.77 0.37	24 15	13 19	-1 3
	M & G Dividend	Medium	+0%	0.75	2	9	2		Unicorn UK Ethical Income	Very Low	+4 %	0.37	15	7	-0
	M & G Index Tracker	Low	+3%	0.57	12	12	-0	Buy	Unicorn UK Growth	Low	+13%	0.47		19	2
	M & G Recovery M & G UK Select	Medium Low	+2% +3%	0.69 0.71	11	13 12	0 0		Unicorn UK Income Vanguard FTSE UK All Share	Very Low Medium	-0% +3%	0.31 0.91	-2 14	-1 13	-3 -0
	MFS Meridian UK Equity	Very Low	+1%	0.67	8	11	-1		Vanguard FTSE UK Equity Index	Medium	+2%	0.91	4	12	-0
	Majedie UK Equity	Medium	+3%	0.83	9	10	-2		Virgin UK Index Tracking	Medium	+0%	0.93		9	-1
	Majedie UK Focus Majedie UK Income	Medium Low	+4% +3%	0.67 0.69	10	15 17	-2 -1	_	UNITED KINGDOM BASED						_
Buy	Man GLG UK Income	Low	+8%	0.64		16	1	Buy	3i Group Aurora Invest Trust	Very High Very Low	+17% +5%	0.35 0.35	65 14	11 12	8 -0
Buy	Man GLG UK Select Man GLG Undervalued Assets	Low Low	+1% +9%	0.81 0.65		15 16	-1 -1		British American IT	Very Low Very Low	+5%	0.35	-17	36	-0 30
Бuy	Marlborough Multi Cap Income	Very Low	+9%	0.65		12	-1		Dunedin Income Growth	Low	-5%	0.66	-5	7	1
	NFU Mutual UK Equity Inc.	Very Low	-3%	0.70		7	-2	Buy	F & C Capital & Income Fidelity Special Values	Low Very Low	+3% +7%	0.63 0.13	6 16	9 20	0 1
	NFU Mutual UK Growth Neptune Income	Very Low Low	+4% +3%	0.63 0.68	15	14 15	0 1	Duy	Finsbury Growth	Very Low	+6%	0.42	20	19	1
	Neptune Quarterly Income	Low	-2%	0.55	-3	13	1		Hansa Trust	Very Low	+4%	0.21	8	17	1
	Neptune UK Opportunities	Low	-0%	0.64	-2	6	-1	Buy	Independent Invest Trt Invesco Income Growth	Very Low Low	+24% -6%	0.03 0.60	61 -19	21 -2	-15 -6
	Newton UK Income Newton UK Opportunities	Medium Low	+0% +5%	0.72 0.60	13	13 13	1 -0		Invesco Perp Sel UK	Low	-2%	0.60	-11	4	-4
	Old Mutual UK Alpha	Medium	+3%	0.00	11	13	0		JPM Claverhouse	Low	+3%	0.50	11	20	1
Buy	Old Mutual UK Dynamic Equity	Low	+10%	0.48		13	-0		JPM Mid Cap Lowland Investment Co	Very Low Very Low	+6% -1%	0.08 0.30	-1 -4	14 7	-5 1
	Old Mutual UK Equity Old Mutual UK Equity Income	Medium Medium	+1% +1%	0.87 0.89		5 9	-2 -1	Buy	Manchester & London	Medium	+23%	0.36	81	44	2
Avoid	Old Mutual UK Opportunities	Very Low	-9%	0.03	-28	0	-1		Merchants Trust	Low	-1%	0.52	-1	12	-3 1
Buy	Old Mutual US Dividend	Very Low	+8%	0.35		21	6		Murray Income Trust Schroder Income & Grwth	Low Low	-3% -2%	0.64 0.54	-3 -5	7 10	-1 2
	Omnis UK Equity PUTM Opportunity	Low Low	-1% +5%	0.89 0.83		10 11	-0 1		Shires Income	Low	-1%	0.45	-8	1	-10
	PUTM UK Equity	Medium	+1%	0.87		11	-0		Standard Life Eq Inc	Very Low Very Low	-1% -3%	0.14 0.15	-12 -18	11 8	-0 5
	R & M UK Equity Income	Medium	-1%	0.85		7 9	-1 -2		Strategic Equity Cap. Temple Bar Inv. Trust	Low	-3% -1%	0.15	-18	8 3	-3
Buy	R&M UK Dynamic Equity R&M UK Equity High Alpha	Medium Medium	+5% +8%	0.76 0.85		9 13	-2 -0		Value & Income Trust	Very Low	-2%	0.17	-7	6	-1
Buy	R&M UK Equity Long Term Rec.	Medium	+8%	0.80		10	-1		ted Kingdom based Inve						
	Royal B of S Equity Income Royal B of S Growth	Medium Medium	-2% +4%	0.75 0.78	8	7 10	-2 -1	Buy	Rights & Issues	Very Low	+16%	0.13	60	15	3
	noyar b or o citowin	MCUIUIII	++70	0.70	0	10	-1								

International Investor



### UNITED KINGDOM SMALLER COS

	United Kingdom					-	
Buy	AXA Framlington UK Small Covs	1 BASED UI Medium	NII I RI +7%	0.68	22	16	-0
Duy	Aberdeen UK Smaller Coys	High	+1 %	0.00	15	12	-0 -4
	Aberforth UK Small Coys	Medium	+4 %	0.58	9	11	-4
	Allianz UK Mid-Cap	Very High	+3%	0.65	14	17	-0
Buy	Artemis UK Smaller Coys	Medium	+8%	0.69	28	16	-2
Buy	Artemis US Smaller Coys	Medium	+14%	0.31	67	41	12
	BG British Smaller Coys	High	+0%	0.73	6	16	3
	Barclays UK Lower Cap	Low	+4%	0.43	14	9	-2
Buy	Blackrock UK Smaller Coys	Medium	+9%	0.67	35	22	0
	Dimensional UK Smaller Coys	High	+0%	0.80	6	12	-1
	F & C UK Mid-Cap	Medium	+1%	0.63	10	15	-1
	F & C UK Smaller Companies	Medium	+6%	0.72	23	21	2
	Fidelity UK Smaller Companies	Medium	+3%	0.73	17	14	-1
	Franklin UK Mid Cap	Medium	+2%	0.62	8	15	-2
	Franklin UK Smaller Cos	Medium	+6%	0.47	15	19	-1
	Halifax Smaller Companies	High	+4%	0.71	15	14	-4
Buy	Hermes US SMID Equity	Very Low	+7% +7%	0.19 0.70	27	24 16	6 1
Buy	Invesco Perp UK Small Cos Equ.	Medium					2
Buy	Investec UK Smaller Cos JOHCM US Small & Mid Cap	High Very Low	+2% +13%	0.62 0.22	11	19 29	2
Duy	JPM UK Smaller Companies	Medium	+13%	0.22	10	29 20	-0
	Janus Hend UK & Irish Sm Cos	Medium	+4%	0.65	10	20	-0 -3
	Janus Hend UK Small Coys	Very High	+2%	0.83	21	18	-3
Buy	Jupiter UK Small Cos	Medium	+16%	0.60	58	26	-1
Duy	Kames UK Smaller Companies	Medium	+5%	0.58	13	18	-1
	L & G UK Small Coys	High	+4%	0.50	12	10	-3
	Lazard UK Smaller Companies	High	+1%	0.73		11	0
Buy	Liontrust UK Small Coys	Low	+9%	0.60	39	28	7
	M & G Smaller Companies	Medium	+4%	0.62	11	12	1
Buy	Marlborough Nano Cap Gth	Low	+11%	0.59	43	28	3
Buy	Marlborough Special Situations	Medium	+7%	0.64	29	19	1
Buy	Marlborough UK Micro Cap Gth	Medium	+10%	0.66	35	20	3
	Neptune UK Mid Cap	High	-3%	0.62	-6	3	-1
Buy	Old Mutual UK Mid Cap	Very High	+7%	0.67	23	13	-1
Buy	Old Mutual UK Smaller Coys	Medium	+12%	0.44	45	18	4
	R & M UK Equity Small Coys	Medium	+5%	0.64	_	15	2
	Royal London UK Mid-Cap	High	+1%	0.68	7	13	-1
	Royal London UK Smaller Coys	High Medium	+2% +1%	0.67 0.39	12 8	15 2	1 -6
	Schroder Small Cap Discovery Schroder UK Dynamic Sm Coys	Medium	+1%	0.39	21	2 15	-6 3
Buy	Schroder UK Smaller Coys	Medium	+3%	0.52	21	13	0
Duy	Scot Wid UK Smaller Coys	High	+1%	0.81	16	12	-3
Buy	Stan Life UK Smaller Cos	Low	+9%	0.49	32	25	1
Buy	T Rowe Price US Small Coys	Very Low	+11%	0.20	52	28	6
	Threadneedle UK Mid 250	High	+2%	0.65	3	10	-1
	Threadneedle UK Smaller Cos	Very High	+6%	0.63	-	11	-4
	Unicorn UK Smaller Coys	High	+3%	0.59		8	-2
	UNITED KINGDOM BASED			_	RUST	S	
	Aberforth Smaller Covs	Very High	-1%	0.56	-2	9	-4
Buy	Blackrock Smaller Coys	Medium	+11%	0.33	30	22	-6
Buy	Chelverton Growth Trust	Very High	+8%	0.09	3	-14	-4
Buy	Dunedin Smaller Coys IT	Very High	+7%	0.45	21	28	-0
	Henderson Opportunities	Very High	-0%	0.46	-8	21	-0
	Henderson Smaller Cos	Very High	+6%	0.47	17	23	-5
	Invesco Perp UK Smaller	Medium	+5%	0.54	17	12	4
Buy	JPM Smaller Coys	Very High	+7%	0.47	10	29	0
-	Montanaro UK Small Coys	Medium	-1%	0.35	-3	15	10
Buy	SVM UK Emerging Fund	Very Low	+18%	0.02	70	65	29
	Schroder UK Mid & Small	Medium	-1%	0.38	-4	9	-3
Buy	Std Life UK Small Coys	Very Low	+10%	0.17	26	20	4
	The Mercantile IT plc	Medium	+3%	0.52	4	13	-2
	<u>EU</u>	ROPE					

Australian e	based Unit	TRUS	ΓS				I
BT Europe Growth	Very Low	+0%	0.41	17	14	5	
Platinum Europe	Very Low	+2%	0.32	21	7	-2	

Current Advice	Investment Fund	Risk Rating	ority Rating	Correla- tion	36 mth	12 mth	3 mth
	UNITED KINGDOM	based U	NIT TR	USTS			
	7IM European	High	+3%	0.86		8	4
	AXA Framlington European	High	+2%	0.91	18	7	3
	AXA Rosenburg European	Medium	+5%	0.73	29	4	3
Buy	Aberdeen Eastern European Aberdeen European Growth	Low Low	-1% +7%	0.36 0.69	14 39	-5 23	-3 5
Buy	Aberdeen Global European	Low	+7%	0.67	38	23	5
Luj	Allianz Cont European	Medium	+6%	0.71	31	14	2
	Allianz Europe Equity Gth	Medium	+3%	0.61		12	2
	Allianz Europe Equity Growth	Medium	+2%	0.66		11	1
	Allianz European Equity Income	High	+1%	0.83	9	6	3
	Artemis European Growth Artemis European Opportunities	High Medium	+4% +6%	0.78 0.81	21 27	3 12	-0 3
	Artemis Pan Euro Absolute Ret.	Low	-5%	0.81	-6	8	4
	Aviva European	Medium	+5%	0.84	22	9	2
Buy	BG Europe	Medium	+8%	0.75	43	11	4
	Barclays Europe (ex-UK) Alpha	Low	-1%	0.77	6	6	4
	Baring Eastern Europe	Low	+5%	0.29	44	2	0
	Baring European Growth Blackrock Cont European Income	Medium Medium	+6% +3%	0.68 0.86	16	9 8	2
	Blackrock Cont'l Europe	Medium	+3 %	0.80	10	15	4
Avoid	Blackrock European Absolute	Very Low	-7%	0.08	-14	10	2
Buy	Blackrock European Dynamic	Medium	+8%	0.80	33	14	4
	Capital European Gth & Inc	Low	+0%	0.87		9	2
	EdenTree European	Medium	-0%	0.82		3	2
<b>.</b>	F & C European Growth	Medium	+5%	0.76	26	11	-0
Buy	Fidelity Euro Dynamic Gth Fidelity European	Medium	+7%	0.72	10	22	5
	Fidelity European Opps	Medium Medium	+2% +4%	0.70 0.86	19 20	18 9	6
	Fidelity Index Europe	High	+4%	0.86	20 30	9 14	4
	Franklin Euro Opportunties	Medium	+2%	0.80	17	7	2
	GAM Star Cont European	Medium	+3%	0.75	20	5	-1
Buy	GS Europe CORE Equity	High	+7%	0.42		15	2
	Guinness Eurpoean Eq Inc	Medium	+3%	0.71	25	7	4
	HSBC European Growth	High	+1%	0.91		4	3
	HSBC Eurotrack 100 Halifax European	High High	+4% +4%	0.92 0.90	26	10 9	4
	Invesco Perp Euro Equity Inc.	High	+4 %	0.88	20	6	4
	Invesco Perp Euro Opp.	Medium	-1%	0.79	4	5	2
	Invesco Perp European Equity	High	+4%	0.65	26	7	5
Buy	JGF-Jupiter European Gth	Medium	+9%	0.59		27	7
	JGF-Jupiter New Europe	Very Low	+1%	0.31		5	3
	JOHCM Cont European	High	+2%	0.89		8	4
	JOHCM European Select Value JPM Emerging Europe	Medium Very Low	-1% +1%	0.81 0.25		5 1	4
	JPM Europe	High	+5%	0.23	25	10	4
	JPM European Dynamic	High	+5%	0.83	24	.0	4
	Janus Hend European Focus	Medium	+3%	0.84	18	9	З
	Janus Hend European Growth	Medium	+6%	0.79	30	8	З
	Janus Hend European Sel Opps	Medium	+5%	0.71	28	9	4
Buy	Jupiter Emerging European Jupiter European	Low Medium	+5% +10%	0.35 0.60	39 40	7 30	3
Suy	Jupiter European Income	Medium	+10%	0.80	40 17	6	2
Buy	L & G European	Medium	+7%	0.68	34	10	1
- ,	L & G European Index	Medium	+4%	0.92		9	4
Buy	Lazard European Growth	High	+7%	0.70	31	9	4
	Legg Mason Martin European	Medium	+1%	0.63	11	5	2
	Liontrust European Growth	Medium	+3%	0.83	~~~	13	5
	M & G European M & G European Index Tracker	Medium High	+4% +3%	0.81 0.92	22 23	10 9	1
	M & G European Strategic Val.	Medium	+3%	0.88	23	11	2
	M & G Pan European Select	Medium	+1%	0.45	12	11	3
	M & G Pan European Dividend	Medium	-0%	0.73	5	5	2
	MFS Meridian Cont European	Low	+3%	0.49	21	17	4
	MFS Meridian European Research	Low	-1%	0.38		15	2
	MFS Meridian US Value	Very Low	-1%	0.26		11	7
Dung	Man GLG Cont European Gth	Low Low	+6% +7%	0.62 0.66		15 6	1 -C
Buy	Marlborough European Marlborough US Multi-Cap	Very Low	+7 %	0.00		28	-0
	Neptune European Opps	Very Low	+6%	0.73	28	4	5
Buy	Neptune Russia & Gtr Russia	Low	+13%	0.26	72	16	4
	New Capital Dynamic European	Very Low	-5%	0.24		11	З
	Newton Continental European	Medium	+3%	0.82		13	2
	Old Mutual European Equity	Medium	-2%	0.75		2	1
	Old Mutual European Equity	High	-1%	0.80		-0	2
	PUTM European Pictet Emerging Europe	Medium Very Low	+1% +1%	0.91 0.12		8 -8	-2
Buy	Pictet Russian Equities	Low	+11%	0.12		12	5
1	Royal London European Gth	High	+3%	0.90	21	7	3
Buy	Royal London European Gth	Medium	+7%	0.70		21	5
	Royal London European Opps	High	+3%	0.89	19	7	З
	SJP Continental European	Very High	+5%	0.88	22	10	3
	SJP Greater European Prog.	Medium	+3%	0.87	12	9	2
	SSGA Europe Equity Tracker SVM All Europe	Medium Medium	+4% +3%	0.84 0.61	28 13	10 10	6
	SVM All Europe SVM Continental European	Medium	+3%	0.81	13	9	3
	Santander Europe	Medium	+3%	0.82	22	9	4
	Schroder European Alpha Inc	Medium	+5%	0.79	25	5	-1
							0
	Schroder European Alpha Plus	Medium	+6%	0.84	30	6	0
Buy	Scot Wid Euro Select Gth	Medium	+7%	0.84	39	23	7
Buy							

Superiority

Risk

Current Investment Fund

Page 8



International Investor

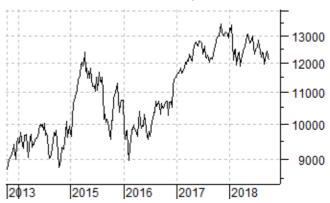
Market <u>Performance</u> Correla 36 12 3 Superi ority Rating tion mth mth mth



Risk

Ratino

#### Germany



### Next Issue:

The next issue of International Investor will be emailed in five weeks time on Monday November 12, 2018. The print version will be delivered later that week, depending upon printing and postal delivery times.

INTERNATIONAL INVESTOR is published 12 times per year by Securities Research Company Ltd, 3/47 Boyce Ave, Mt Roskill, Auckland. Subscribe online at www.stockmarket.co.nz or email james@stockmarket.co.nz.

Readers are advised that they should not assume that every recommendation made in the future will be profitable or equal the performance of recommendations made in the past. The entire contents are copyright. Reproduction in whole or part is strictly forbidden.