Information and Insight on World Stockmarkets from Securities Research Company's . . .

# International Investor

Issue No. 310

www.stockmarket.co.nz

October 11, 2021

#### Inside International Investor

Investment Fund Survey: ...... 4 - 8 International, United States, United Kingdom, Europe and Germany

Founder: James R Cornell (B.Com.)

### World Stockmarket Forecasts

Stockmarket	One-Year Forecast	Fundamental Indicators	Technical Indicators	Monetary Indicators	Economic Indicators	Historical 3 mths	Performance 6 mths	<u>e (in US\$)</u> 12 mths	Share Index
Australia	59%	Bullish	Bullish	Bullish	Bearish	-1.5%	+0.0%	+21.4%	7,322.70
Austria		Bearish	Bullish	Neutral	Neutral	+4.7%	+12.3%	+63.0%	3,689.19
Belgium	40%	Bearish	Bullish	Neutral	Bearish	-3.3%	+2.1%	+19.7%	4,145.07
Canada		Bearish	Bullish	Neutral	Bearish	+0.8%	+6.9%	+29.6%	20,416.31
Denmark	39%	Bearish	Bullish	Neutral	Bearish	-1.8%	+10.2%	+18.3%	1,704.36
Finland		Neutral	Neutral	Neutral	Bearish	-3.8%	+3.8%	+18.3%	12,462.83
France		Neutral	Bullish	Neutral	Bearish	-2.0%	+2.5%	+28.0%	5,039.87
Germany		Neutral	Neutral	Neutral	Bearish	-5.4%	-3.1%	+14.0%	15,206.13
Ireland	45%	Bearish	Bullish	Neutral	Bearish	-0.2%	+0.7%	+23.2%	8,420.67
Italy	55%	Bullish	Bullish	Neutral	Bearish	+1.3%	+4.0%	+30.3%	28,548.38
Japan	29%	Bearish	Bearish	Neutral	Bearish	-1.4%	-8.2%	+11.8%	28,048.94
Netherlands	49%	Bearish	Bullish	Neutral	Bearish	+2.9%	+5.1%	+33.2%	772.05
New Zealand		Neutral	Bullish	Neutral	Bearish	-0.5%	+1.8%	+18.0%	1,951.13
Norway	69%	Neutral	Bullish	Bullish	Bearish	+7.6%	+10.2%	+43.5%	1,277.61
Spain	43%	Neutral	Neutral	Neutral	Bearish	-0.5%	+0.4%	+26.5%	885.92
Sweden	48%	Neutral	Neutral	Bullish	Bearish	-4.0%	-2.4%	+24.3%	1,631.79
Spain Sweden Switzerland Un. Kingdom _	46%	Neutral	Neutral	Neutral	Bearish	-3.1%	+4.3%	+11.8%	11,764.99
Un. Kingdom	58%	Bullish	Bullish	Bullish	Bearish	-1.9%	+1.8%	+23.2%	7,095.55
USA	56%	Bearish	Bullish	Bullish	Bearish	+0.5%	+6.4%	+26.3%	4,391.36
USA Argentina	55%	Bearish	Bullish	Bullish	Bearish	+20.6%	+48.2%	+32.0%	77,553.31
Brazil	42%	Bullish	Bearish	Neutral	Bearish	-14.2%	-3.2%	+16.1%	
Czech Rep.	58%	Bullish	Bullish	Bearish	Bearish	+16.7%	+23.4%	+62.7%	1,366.34
Chile	33%	Bullish	Bearish	Bearish	Bearish	-11.6%	-28.8%	+7.2%	20,692.59
China	63%	Bearish	Bullish	Bullish	Neutral	+2.5%	+5.8%	+14.1%	3,592.17
Greece		Neutral	Bullish	Bullish	Bearish	-0.4%	-2.8%	+34.1%	892.60
Egypt	44%	Neutral	Bearish	Neutral	Bullish	+3.4%	+2.3%	-6.9%	10,536.39
Hong Kong	35%	Neutral	Bearish	Bullish	Bearish	-9.1%	-13.5%	+2.5%	24,837.85
Hungary	65%	Bullish	Bullish	Neutral	Bearish	+7.7%	+18.9%	+54.8%	53,955.85
India	61%	Bearish	Bullish	Bullish	Bearish	+13.8%	+20.2%	+44.1%	60,059.06
Indonesia		Bearish	Bullish	Bullish	Bearish	+9.5%	+9.2%	+32.6%	6,481.77
Israel		Bearish	Bullish	Neutral	Bearish	+8.7%	+11.3%	+38.2%	1,858.71
Korea		Bearish	Bearish	Neutral	Bearish	-12.0%	-11.9%	+18.2%	2,956.30
Malaysia	59%	Bullish	Bearish	Bullish	Bearish	+3.2%	-3.9%	+1.2%	1,563.90
Mexico	55%	Neutral	Bullish	Neutral	Bearish	-1.5%	+4.0%	+35.4%	51,136.62
Philippines	53%	Bearish	Neutral	Bullish	Bearish	-0.1%	+1.4%	+11.4%	6,906.86
Poland		Neutral	Bullish	Bullish	Bearish	+5.1%	+18.2%	+41.3%	73,327.72
Portugal		Neutral	Bullish	Neutral	Bearish	+1.3%	+4.4%	+24.1%	4,024.79
Russia	59%	Bullish	Bullish	Bearish	Bearish	+17.9%	+40.5%	+71.0%	1,860.96
Singapore	55%	Neutral	Bullish	Bullish	Bearish	+0.1%	-2.4%	+24.1%	324.26
Sth Africa		Bullish	Neutral	Neutral	Bearish	-6.7%	-6.1%	+29.6%	58,839.09
Taiwan		Neutral	Neutral	Bullish	Bearish	-6.1%	-0.2%	+31.6%	16,640.43
Thailand		Neutral	Bullish	Bullish	Bearish	+1.4%	-2.9%	+18.4%	1,639.41
Turkey		Bullish	Bearish	Bearish	Bearish	-1.9%	-8.8%	+5.2%	1,398.00
Venezuela		Bullish	Bearish	Neutral	Bullish	-6.2%	+2.2%	+15.4%	5,890.93
One Veer Fereesets									

**One Year Forecasts** predict the probability that a stock-market will rise over the next year. Investors should seek to invest in markets with forecasts of 60-100%, while avoiding markets with forecasts of 0-40%. Bullish = Favourable. Bearish = Unfavourable.

### Recommended International Investment Funds

#### Share Repurchases and Sales

**Aberforth Smaller Companies Trust** made three onmarket share repurchases over the last four weeks, acquiring a total of 145,000 shares for £2,251,184.

Scottish Oriental Smaller Companies made six trades to buy-back 172,334 shares for  $\pounds 1,926,464$ .

**Baillie Gifford Shin Nippon** issued and sold 200,000 shares, in two trades, at a slight premium to net assets, raising a further £534,250 for investment.

**Templeton Emerging Markets** repurchased 175,000 shares on-market in one trade, returning £313,828 to investors.

#### Fund Reports

**India Capital Growth Fund Ltd** lifted net assets 25.1% over the half year to 30 June 2021 (i.e. 28.2% before the provision for capital gains taxes), significantly outperforming its benchmark index which was up just 2.9%. The share price rose 31.7%.

The fund, like all foreign investors in Indian shares, is subject to short term and long term capital gains taxes. The fund makes the appropriate tax provisions, but the tax is only payable when net gains are realised.

The manager states "participating in Indian equities is a true test of nerves" but "this is a thrilling time for investors to be exposed to the world's largest democracy".

"First" India has moved "away from a patronagebased system of doing business to a rules-based system".

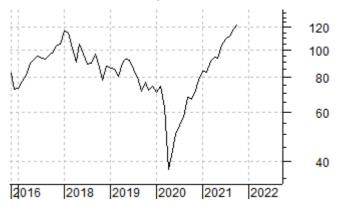
"Second is the fast tracking of digitalisation". A "biometric identity scheme, the opening of one bank account per household, sufficient fibre optic capacity nationwide, smartphones at \$50, the cheapest mobile data globally and the *United Payments Interface* (in total, the *stack*), to <u>enable a rapid shift to digital adoption</u> <u>across multiple industries</u>".

"India is seven to eight years behind China in terms of internet users, e-commerce and digital adoption, but expects to catch up at a higher rate".

"India has the right dynamics to enjoy multi-decadal growth in the new economy" with a "large addressable market, the entrepreneurial and talent availability (25% of the world's tech engineers) and now the funding". This year "digital start ups" have raised US\$27,000 million through Initial Public Offerings. This offers new "opportunities to invest in the new economy" in a country with "a young and vibrant population", "as India becomes a realistic alternative to China and a meaningful investment opportunity".

"Third" is development of financial markets. US\$1000 million per month is being contributed to equity mutual funds through *systematic investment plans*. Financial assets make up only 20% of Indian savings (i.e. 80% is in physical assets), compared with 44% in China and 80% in the United Kingdom, "implying that Indian equities can expect to see ongoing inflows for many years". India bonds will likely be included in global bond indices, allowing the Government to sell sovereign bonds to international investors. At present Government bonds are only issued domestically, causing a "crowding out impact" on financial markets.

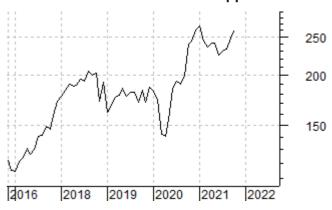
#### **India Capital Growth**



**Baillie Gifford Shin Nippon**'s net asset value *fell* 1.3% over the half year to 31 July 2021, despite a 1.7% rise in it benchmark index. The share price fell 4.1%.

Share prices of many high growth internet stocks in the portfolio weakened during the period although the businesses "continue to deliver rapid growth".





#### **Dividend**

**CQS Natural Resources Growth and Income plc** will pay a quarterly dividend of 1.26 pence on 29 October (ex-dividend 28 October).

#### **India Capital Growth Redemption Facility**

This is all rather complex, so let us start with our recommendation and readers may prefer to skip the details: <u>Do nothing. Hold India Capital Growth shares</u>.

Under a two yearly "Redemption Facility", shareholders as at 30 September 2021 can request that some or all of their shares be redeemed on 31 December 2021. The company will redeem shares at a 6% discount to net asset value.

The company is <u>not</u> making this easy for shareholders. It is not simply a matter of making a "Yes/No" election to participate. Details of the redemption request procedure are set out in Article 132 which is published on the company website. Shareholders will have until about mid-December to try to understand the complex redemption procedure and, if they wish, make a redemption request.

Fortunately there is likely to be little or no value in redeeming shares this way. The shares will be redeemed at a 6% discount to (an uncertain) net asset value on 31 December 2021, but the shares trade on-market at just an 8% discount to current net asset value. If an investor wants to exit this fund, then it is quicker and easier and more certain to simply sell the shares on-market. There is no arbitrage opportunity where shareholders could request redemption of existing shares while purchasing new shares on-market at a significantly larger discount.

Given the complexity of the redemption procedure and with the shares trading at just a moderate discount to net asset value, we anticipate only a very small percentage of shares will be redeemed.

Current Advice Investment Fund	EPIC Code	Initial Re Date		Price	Prem/ Disc to Net Assets	<u>Recent</u> Bid-Offer or Last Sale	Price NZ Cents	Gain or Loss %
United States				Conto	7100010	Last Galo	Conto	70
HOLD iShares S&P500 Utilities	IUSU	13/08/18	422.3p	819.4		527.0p	1035.2	+26
United Kingdom						·		
BUY Aberforth Smaller Cos Trt plc	ASL	15/07/03	375.5p	1042.0	-13%	1468.0p	2883.5	+177
Gold & Commodoties								
BUY VanEck V. Gold Miners	GDGB	14/01/19	1731.0p	3253.8		2386.0p	4686.7	+44
BUY VanEck V. Junior Gold Miners	GJGB	14/01/19	2011.0p	3780.1		2547.0p	5002.9	+32
BUY CQS Natural Resources G&I	CYN	11/01/21	136.8p	256.1	-16%	155.5p	305.4	+19
Asian Regional								
HOLD Aberdeen Std Asia Focus	AAS	09/09/03	89.2p	247.8	-8%	1440.0p	2828.5	+1041
HOLD Scot Oriental Smaller Coy	SST	11/11/03	121.9p	330.5	-11%	1145.0p	2249.1	+580
India								
HOLD India Capital Growth plc	IGC	07/11/16	80.5p	137.6	-8%	126.25p	248.0	+80
Japan								
HOLD Baillie Gifford Shin Nippon plc	BGS	11/01/94	31.2p	88.1	-1%	225.5p	442.9	+403
HOLD Fidelity Japan Trust plc	FJV	10/01/06	126.0p	322.7	-3%	240.0p	471.4	+46
International								
HOLD Herald Investment Trust	HRI	12/10/04	310.8p	820.1	-14%	2290.0p	4498.1	+448
BUY iShares Oil & Gas Exp & Prod	SPOG	08/04/19	1287.0p	2491.8		1384.5p	2719.5	+9
BUY Templeton Emerging Markets	TEM	11/01/21	199.2p	373.0	-11%	178.8p	351.2	-6
* United Kingdom based Unit Trust								

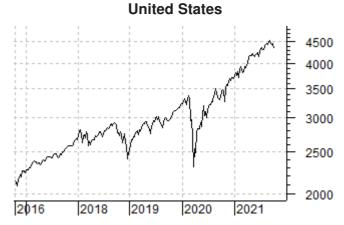
The average Gains/Losses of all current investments from initial recommendation is +223.2%. This is equal to an average annual rate of +22.1%, based upon the length of time each position has been held. The average annual rate of gain of ALL recommendations (both the 13 current and 59 closed out) is +14.0%.

## Investment Fund Survey

			-DU			U				<i>y</i>					
Current Advice	Investment Fund	Risk Rating	Superi- ority Rating	Market Correla- tion		orma 12 mth	nce 3 mth	Current Advice	Investment Fund	Risk Rating	Superi- ority Rating	Market Correla- tion		orma 12 mth	nce 3 mth
Auvice		0	÷	lion	mun	mun	mun	Auvice							
	INTERI								Jupiter Global Managed Jupiter Merlin Worldwide	Low Low	+2% -2%	0.90 0.91	45 28	29 21	6 2
	AUSTRALIAN B	ased Uni	t Trus	TS					L & G Global 100 Index	Medium	+5%	0.91	20 50	27	2 5
	BT International	Medium	-6%	0.85	14	21	0		L & G Global Equity Index	Medium	+1%	0.95	40	27	3
	Commonwealth Int'l Share	Very Low	+4%	0.30	38	27	10		L & G International Index	Medium	+2%	0.95	42	27	4
Avoid	MLC Aust - Platinum Gbl	Medium	-11%	0.72	-3	10	-2		L & G Worldwide	Medium	-4%	0.93	22	25	3
	MLC MKey Global Share	Medium	-2%	0.91	34	31	2		Lazard Global Equity Income	High	-2%	0.91	31	37	2
	Perpetual Fid. Intern'l	High	-2%	0.83	30	34	-2		Liontrust Global Equity	Low	+6%	0.72	60	24	5
Auraid	Perpetual ICSav - Int'l	Medium	-6%	0.39	-6	-3	-29	Buy	Liontrust Global Small Coys	Medium	+9%	0.44	68	36	8
Avoid	Platinum International UNITED KINGDOM		-9% הייד דה	0.69	-1	16	-6		M & G Global Dividend	High	-1%	0.92	28	31	3
Auraid					0	10	0		M & G Global Select	Medium	+2%	0.88	49	33	6
Avoid	ASI World Income Equity	Medium High	-8% +1%	0.83 0.85	9 46	19 18	-3 -4		Marlborough Global	Medium	-2%	0.92	29	24	2
	AXA Framlington Financial AXA Framlington Global Opps	High Medium	+1%	0.85	40 56	18	-4 5	_	Polar Global Insurance	Medium	-4%	0.72	18	19	2
	AXA Rosenburg Global	Medium	-1%	0.94	29	28	2	Buy	Rathbone Global Opportunies	Low	+7%	0.73	61	27	6
	Aberdeen Std World Equity	Low	+1%	0.89	37	24	4		Royal London GMAP Dynamic	Medium	-4%	0.96	21	27	1
	Allianz Best Style Global Eq	Medium	-2%	0.95	32	30	2		SJP Global SJP Global Equity	High Medium	-5% -3%	0.84 0.89	15 20	25 18	-1 1
	Aptus Global Financial	Very High	-5%	0.69	9	52	3		SJP Global Equity SJP International	Very Low	+0%	0.69	20	10	0
	Artemis Global Growth	High	-3%	0.89	25	34	1	Avoid	SJP UK & International Income	High	-11%	0.84	3	24	0
Avoid	Artemis Global Income	High	-9%	0.90	2	31	-1	711010	SVM World Equity	High	+4%	0.87	51	43	2
	Artemis Global Select	Low	+3%	0.87	48	26	6	Avoid	Schroder Global Equity Income	Very High		0.74	9	40	-1
	Aviva International Index	Medium	+2%	0.95	42	28	3		Schroder Global Equity	Medium	+4%	0.91	55	29	5
	BG Global Alpha Growth	Medium	+6%	0.86	64	28	1		Schroder MM International	Medium	+1%	0.89	36	26	-0
Buy	BG Global Discovery	High	+11%	0.49	66	16	-7		Schroder QEP Global Active	Medium	-4%	0.89	19	32	-1
-	BG Global Income	Medium	-1%	0.86	35	19	2		Schroder QEP Global Core	Medium	+0%	0.95	38	32	4
Buy	BG International	Medium	+7%	0.84	66	27	1		Scot Wid Global Growth	Medium	-5%	0.62	6	4	-16
	BMO Responsibe Glb Equity	Medium	+5%	0.90	55	26 24	5 6		Scot Wid Global Select Gth	Low	+2%	0.92	49	27	2
	BNY Mellon Long Term Global Barclays Global Core	Low Medium	+3% +5%	0.91 0.91	46 50	24 26	-0		Scot Wid Int Equity Tracker	Medium	+1%	0.95	37	24	3
	Blackrock Global Income	Medium	-3%	0.89	27	20	-0		Stewart Worldwide Leaders	Very Low	+3%	0.67	43	28	9
	Capital Global Equity	Medium	+1%	0.95	34	20	2	Pund	Stewart Worldwide Sust. T Rowe Price Gbl Focused	Very Low Medium	+5% +10%	0.64 0.85	51 84	29 29	10 3
	Capital World Dividend Grow.	Low	-2%	0.91	26	19	-1	Buy Buy	T Rowe Price Global Growth	Medium	+10%	0.86	04 77	29 29	3
Avoid	Dimensional Int'l Value	Very High	-7%	0.83	12	33	-0	Duy	Threadneedle Global Ex Alpha	Medium	+4%	0.86	51	20	0
	Dimensional International	Medium	+0%	0.95	37	32	2		Threadneedle Global Select	Low	+4%	0.89	52	23	3
	EdenTree Resp & Sust Global	Medium	-2%	0.92	32	32	4		UBS Global Optimal	High	-0%	0.95	35	29	1
	Fidelity Allocator World	Medium	+1%	0.96	36	27	2		Vanguard FTSE Dev World Index	Medium	+2%	0.91	43	27	4
	Fidelity Global Consumer Ind	Low	+5%	0.82	48	15	-2		Vanguard Global Small-Cap Ind.	High	-1%	0.90	32	38	1
Avoid	Fidelity Global Dividend	Low	-8%	0.72	-0	11	-0	Avoid	Veritas Global Equity Income	Medium	-11%	0.81	1	16	1
Avoid	Fidelity Global Enhanced Inc	Low	-10%	0.87	8	7	-1		Veritas Global Focus	Medium	-1%	0.88	35	21	3
	Fidelity Global Financial	Very High		0.79	35	47	3		Virgin Climate Change	High	-3%	0.90	25	22	-1
	Fidelity Global Focus Fidelity Global Industrials	Medium Very High	+6% -3%	0.79 0.86	55 18	23 29	-1 -2		Virgin Global Share	Medium	-6%	0.90	12	19	-1
	Fidelity Global Spec Sits	High	-3% +1%	0.88	40	29 27	-2	Avoid	WAY Green Portfolio	Low	-7%	0.79	5	20	0
	Fidelity Index World	Medium	+3%	0.95	42	28	4		an Listed Investment Trusts Platinum Capital	Llinda	170/	0.50	-27		10
	Fidelity Open World	Medium	-3%	0.88	23	28	3	Avoid Avoid	Templeton Global	High High	-17% -8%	0.53 0.74	-27	11 31	-10 -0
	First Sentier Global List Inf.	Low	-4%	0.70	23	11	-0	7000	UNITED KINGDOM BASED	-					0
	GAM Star Worldwide Equity	Medium	-5%	0.89	14	10	-3		Alliance Trust	High	-2%	0.92	32	29	2
	GS Global Equity Partners	Medium	+4%	0.90	57	32	6		Brunner Invest. Trust	High	-2%	0.73	32	42	8
	Guinness Global Equity Income	Medium	-5%	0.82	16	18	1	Avoid	EP Global Opportunities	Medium	-13%	0.67	-13	8	-2
Buy	Guinness Global Innovators	Medium	+7%	0.78	74	30	5	Avoid	Edinburgh Investment	Very High		0.79	-11	41	-2
	Halifax International	Medium	-2%	0.93	27	26	2	Buy	Edinburgh Worldwide	Very High	+11%	0.06	29	15	-9
	Invesco Global Equity (UK)	High	-4%	0.93	22	32	3		Foreign & Colonial	High	-3%	0.87	20	32	4
	Invesco Global Equity Inc (UK) JOHCM Global Opportunities	High Medium	-5% -6%	0.90 0.86	20 10	31 13	1 -2		Law Debenture Corp.	Very High	-1%	0.63	24	59	0
	JOHCM Global Select	Low	-0% +5%	0.88	60	31	-2	Avoid	Majedie Investment	Very High	-15%	0.56	-18	22	-3
	JPM Global Equity Income	Medium	+1%	0.93	42	28	2		Martin Currie Portfolio	Medium	+5%	0.73	54	24	2
Buy	JPM Global Unconstrained	Low	+8%	0.83	74	31	6		Monks Investment	High	+6%	0.84	70	31	4
Avoid	Janus Hend Global Equity Inc.	Medium	-9%	0.91	3	15	-1	Avoid	Murray International	High	-11%	0.69	-4	17	-9
	Janus Hend Global Financials	High	-2%	0.85	35	30	3		New Star Personal Assets Trust	Very Low Very Low	+2% -3%	0.46 0.63	28 22	28 10	6 2
	Jupiter Ecology	Medium	+3%	0.87	52	36	7		RIT Capital Partners	Low	-3% +1%	0.63	22 25	43	2
	Jupiter Financial Opps	Medium	+0%	0.79	39	22	5		Scottish American Inv.	Medium	-0%	0.87	33	43 19	2
	Jupiter Fund of Invest Trusts	High	+2%	0.85	49	39	6	Buy	Scottish Mortgage & Trt	Medium	+23%	0.52	164	52	11
	Jupiter Global Equity Inc	Medium	-4%	0.89	19	19	2		Secs Trust of Scotland	Medium	-5%	0.70	21	14	1
	Jupiter Global Financial Innov	High	+2%	0.69	50	33	11		Witan Investment Coy	High	-6%	0.80	11	36	2

Curren Advice		Risk Rating	Superi- ority Rating	Market Correla- tion	Perf 36 mth	orma 12 mth	nce 3 mth
	<b>INTERNATIONA</b>				<u>0S</u>		
	United Kingdom	based L	Init Tr	USTS			
	ASI Global Smaller Companies	Low	+1%	0.78	45	36	10
	Allianz Global Small Cap	Medium	-1%	0.90	33	32	1
	GS Global Small Cap Core Eq	Medium	-5%	0.91	28	42	6
	Invesco Global Small Coys (UK)	Medium	-2%	0.94	41	42	1
	McIlroy & Wood Smaller Coys	Medium	-1%	0.91	32	32	4
	UNITED KINGDOM BASED I	_isted Ii	VESTM	ent T	RUST	S	
Avoid	BMO Global Small Cos	Very High	-8%	0.90	16	45	4
Buy	Oryx Int'l Growth	High	+18%	0.60	129	89	5
		CTA-	TEC				
	<u>UNITED</u> Australian bas			TS			
Avoid	BT American Growth	Very Low	-7%	0.48	3	19	-0
Avoiu		,			5	15	-0
					40	00	~
	ASI America Equity Unconstrain	Medium	+0% +2%	0.90 0.90	46 52	26 27	5 6
Avoid	ASI American Equity	Medium Medium	-8%	0.90	52	27	-0
Buy	ASI UK Equity Enhanced Index AXA Framlington American Gth	Medium	-0%	0.73	74	20 34	-0
Duy	AXA Rosenburg American	Medium	-1%	0.73	38	29	4
	Allianz Best Styles US Equity	Medium	+2%	0.89	00	27	5
	Allianz US Equity	Low	+3%	0.83	50	31	3
	Artemis US Absolute Ret.	Very Low	-6%	0.23	-1	1	0
	Aviva US Equity Income	Medium	-2%	0.43	18	24	0
	Aviva US Equity Income II	Medium	-4%	0.86	18	24	0
Buy	BG American	Medium	+24%	0.42	149	37	-0
,	BMO North American	Low	+0%	0.84	42	30	5
	Blackrock US Dynamic	Medium	+2%	0.90	45	31	2
	Blackrock US Opportunites	High	-1%	0.76	34	45	1
	Fidelity American	Low	+1%	0.84	49	29	8
	Fidelity Index US	Medium	+3%	0.93	52	30	5
	GS US Equity Portfolio	Medium	+1%	0.92	47	29	6
Buy	GS US Focused Growth	Low	+9%	0.57	76	29	9
	HSBC American Index	Medium	+3%	0.92	52	29	5
	Halifax North American	Low	+1%	0.84	42	28	5
	Invesco US Equity (UK)	Medium	-3%	0.90	29	27	4
	JPM US Equity Income	Medium	-2%	0.86	31	27	2
	JPM US Select	Medium	+4%	0.88	59	29	6
Buy	Janus Hend US Growth	Low	+8%	0.72	74	31	8
	Jupiter North America	Medium	-4%	0.87	28	25	5
	L & G US Index	Medium	+3%	0.89	53	29	5
	Liontrust US Income	Low	-2%	0.85	27	23	4
	Liontrust US Opportunities	Medium	+6%	0.80	60	34	4
	M & G North American Value M & G Nth American Dividend	Medium Medium	-4% +0%	0.49 0.65	16 44	32 26	0 3
	MFS Meridian US Conc Gth	Medium	+0%	0.85	44 66	20 34	4
	SJP North American	Medium	-1%	0.03	41	27	4
	Scot Wid American	Low	+1%	0.83	42	28	5
	T Rowe Price US Blue Chip	Low	+6%	0.71	68	25	7
Buy	T Rowe Price US Large Cap	Medium	+8%	0.74	73	28	6
,	T Rowe Price US Large Cap Val	Medium	-3%	0.74	27	38	3
	Threadneedle American Ex Alpha	Medium	+4%	0.85	61	33	3
	Threadneedle American Gth	Medium	+4%	0.90	55	31	4
	Threadneedle American Select	Medium	+5%	0.66	60	31	-5
	UBS US Equity	High	+1%	0.89	53	37	5
Buy	UBS US Growth	Medium	+7%	0.71	73	29	6
-	Vanguard US Equity Index	Medium	+2%	0.88	51	31	4
	UNITED KINGDOM BASED I	_isted Ii	VESTM	ent T	RUST	S	
	JPF American	High	+2%	0.86	46	39	4
Buy	North Atlantic Small Co	Medium	+9%	0.37	63	81	9





#### UNITED STATES SMALLER COS

#### UNITED KINGDOM BASED UNIT TRUSTS

	AXA Framlington UK Mid Cap	Very Low	+2%	0.66	36	40	5				
	BMO US Smaller Coys	Medium	+3%	0.91	30	54	1				
	Fidelity American Spec Sits	Low	-1%	0.87	17	33	1				
	GS US Small Cap CORE Equity	Low	+1%	0.93	21	45	-2				
Buy	JPM US Smaller Companies	Low	+10%	0.60	53	24	-1				
	Schroder US Mid Cap	Low	+2%	0.91	31	36	0				
	Schroder US Smaller Coys	Medium	+2%	0.91	32	43	-1				
Buy	Threadneedle Amer Small Cos	Low	+11%	0.89	62	54	-0				

#### UNITED KINGDOM

UNITED KINGDOM BASED UNIT TRUSTS

	UNITED KINGDOM BASED UNIT I RUSTS											
Buy	ASI UK Equity	Low	+8%	0.68	26	26	3					
Buy	ASI UK Income Equity	Low	+8%	0.84	22	26	2					
Buy	ASI UK Mid Cap Equity	Low	+16%	0.39	54	38	9					
Buy	ASI UK Real Estate	Low	+12%	0.58	46	39	7					
Buy	ASI UK Responsible Equity	Low	+13%	0.71	39	37	5					
Buy	AXA Framlongton UK Select Opps	Low	+10%	0.63	35	30	3					
Buy	Aberdeen Std UK Equity	Very Low	+7%	0.60	22	21	3					
Buy	Aegon UK Equity	Medium	+8%	0.83	18	32	5					
Buy	Aegon UK Opportunities	Low	+11%	0.63	32	33	6					
Buy	Allianz UK Equity Income	Very High	+8%	0.88	10	47	2					
Buy	Allianz UK Opportunities	Very High	+15%	0.83	29	61	6					
	Ardevora UK Equity	Very Low	+1%	0.19	13	14	2					
	Artemis Income	Medium	+1%	0.88	-1	26	1					
Buy	Artemis UK Select	Very High	+19%	0.66	36	65	4					
Buy	Artemis UK Special Sits	Very High	+13%	0.86	26	51	1					
Buy	Artemis US Extended Alpha	Very Low	+13%	0.54	51	26	4					
Buy	Artemis US Select	Very Low	+14%	0.45	52	25	3					
Buy	Aviva UK Equity Income	High	+8%	0.86	16	37	3					
	Aviva UK Index Tracking	Medium	+1%	0.93	-3	25	0					
Buy	BG UK Equity Alpha	Low	+9%	0.49	18	10	1					
	BMO FTSE All Share	Medium	+0%	0.94	-3	27	1					
Buy	BMO Responsible UK Equity	Medium	+9%	0.81	22	34	4					
	BMO Responsible UK Income	Medium	+1%	0.85	1	24	1					
	BMO UK Equity Income	High	+2%	0.89	-6	24	-1					
	Barclays UK Alpha	Medium	+6%	0.84	8	38	3					
	Barclays UK Equity Income	High	+5%	0.85	1	39	-2					
Buy	Blackrock Growth & Recovery	Medium	+17%	0.43	40	52	5					
Buy	Blackrock UK	Very Low	+9%	0.47	24	23	3					
	Blackrock UK Absolute Alpha	Very Low	-4%	0.33	6	3	1					
Buy	Blackrock UK Equity	Low	+7%	0.80	16	24	1					
	Blackrock UK Income	Medium	+5%	0.93	10	22	0					
Buy	Blackrock UK Special Sits	Medium	+11%	0.76	24	43	4					
	Dimensional UK Core Equity	Medium	+6%	0.94	10	36	1					
Buy	Dimensional UK Value	Very High	+7%	0.87	0	51	-1					
Buy	EdenTree Resp & Sust UK Equity	High	+11%	0.82	20	46	4					

#### Page 6

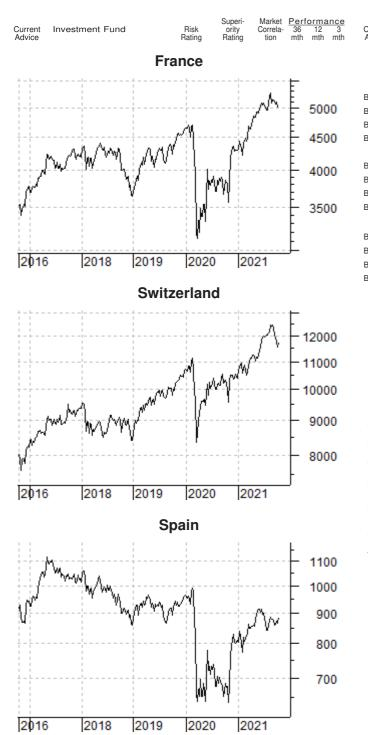
#### International Investor

Current Advice	Investment Fund	Risk Rating	Superi- ority Rating	Market Correla- tion	Perf 36 mth	<u>orma</u> 12 mth	nce 3 mth	Current Advice	Investment Fund	Risk Rating	Superi- ority Rating	Market Correla- tion	Perfo 36 mth	12	nce 3 mth
	Fidelity Index UK	Medium	+6%	0.96	8	31	1	Buy	Schroder UK Alpha Plus	High	+10%	0.90	14	32	1
Buy	Fidelity Special Situations	Very High	+10%	0.86	10	51	3		Schroder UK Equity Acc	Very High	+4%	0.88	-3	40	0
Buy	Fidelity UK Opportunities	Medium	+13%	0.77	28	50	3	Buy	Schroder UK Mid 250	High	+14%	0.67	21	53	4
Buy	Fidelity UK Select	Low	+7%	0.78	20	29	2		Schroder UK Opportunities	Very High	+4%	0.89	-1	39	0
Buy	GS US Core Equity	Very Low	+12%	0.51	42	29	6		Scot Wid UK All Share Track	Medium	+4%	0.88	8	30	1
	HL MM Income & Growth	Medium	+2%	0.89	-5	33	1		Scot Wid UK Equity Income	Medium	+0%	0.86	-3	26	0
Buy	HL MM Special Situations	Very Low	+7%	0.74	16	28	4		Scot Wid UK Growth	Low	+0%	0.84	-3	24	-1
	HSBC FTSE 100 Index	Medium	+3%	0.96	4	27	-0	Buy	Scot Wid UK Select Gth	Medium	+9%	0.78	18	28	1
Buy	HSBC FTSE 250 Index	Medium	+11%	0.72	23	45	5	Buy	T Bailey Growth	Very Low	+12%	0.51	40	30	4
	HSBC FTSE All Share Index	Medium	+4%	0.94	8	31	0		Threadneedle UK	High	+3%	0.89	-5	27	-4
	HSBC UK Gth & Inc	High	+2%	0.92	-2	33	0		Threadneedle UK Equity Income	High	+4%	0.84	2	29	2
Buy	Halifax Ethical	Very Low	+11%	0.76	37	28	3		Threadneedle UK Equity Alpha	Medium	+2%	0.75	0	33	1
	Halifax Special Situations	High	+5%	0.87	3	38	-0		Threadneedle UK Growth & Inc	High	+3%	0.88	1	32	1
	Halifax UK All-Share Index	Medium	+4%	0.96	5	29	0	Avoid	Threadneedle UK Property	Very Low	-12%	0.00	-19	-7	-0
	Halifax UK Equity Income	Medium	+2%	0.96	-4	26	-1		Threadneedle UK Select	Medium	+0%	0.89	-6	25	-4
	Halifax UK FTSE 100 Index	Medium	+2%	0.97	1	25	-1	Buy	UBS S&P 500 Index	Very Low	+14%	0.49	52	28	5
	Halifax UK Growth	Medium	+2%	0.94	-3	23	-1	,	UBS UK Equity Income	Very High	+5%	0.89	-9	51	1
	Invesco Income & Growth (UK)	Medium	+5%	0.84	11	31	4		Unicorn Outstanding British	Very Low	+2%	0.47	4	23	3
	Invesco UK Companies (UK)	Medium	+5%	0.41	3	29	4		Unicorn UK Ethical Income	Medium	+6%	0.77	13	35	4
Buy	JOHCM UK Dynamic	Very High	+8%	0.86	3	53	1	Buy	Unicorn UK Growth	Medium	+15%	0.62	28	51	9
Buy	JOHCM UK Equity Income	Very High	+10%	0.84	5	62	1	,	Unicorn UK Income	Medium	+4%	0.77	6	30	3
Buy	JOHCM UK Growth	Very High	+13%	0.81	19	56	1		Vanguard FTSE UK All Share	Medium	+4%	0.92	8	29	0
20)	JOHCM UK Opportunities	Low	+4%	0.86	14	20	-0		Virgin UK Index Tracking	Medium	+0%	0.89	-3	25	-2
Buy	JPM MultiManager Growth	Very Low	+13%	0.61	42	30	3		UNITED KINGDOM BASED			_			-
Duy	JPM UK Dynamic	High	+5%	0.87	1	38	1	Duri		-					0
	JPM UK Equity Core	Medium	+5%	0.95	9	32	1	Buy	Aurora Invest Trust	Very High	+9%	0.66	-4	36	-8
Buy	JPM UK Equity Growth	Low	+9%	0.33	21	29	2		BMO Capital & Income	Very High	+6%	0.84	-0	38	2
Buy	Janus Hend UK Alpha	High	+11%	0.75	17	52	5	Buy	British American IT	Very High	+7%	0.23	-63	86	6
Duy	Janus Hend UK Equity Income	Very High	+11%	0.75	-14	36	-1	Buy	Dunedin Income Growth	Medium	+9%	0.71	25	34	2
	Jupiter Growth & Income	Very High	+1%	0.92	-14	40	2	Buy	Fidelity Special Values	Very High	+14%	0.77	6	73	-1
	Jupiter Income Trust	High	+4 %	0.82	-0 -6	37	-4		Finsbury Growth	Very Low	+2%	0.61	8	10	-2
		-		0.87	12	32	1		Independent Invest Trt	Very High	+5%	0.54	-14	37	3
	Jupiter Responsible Income	Medium	+6% -3%	0.87	-21	32 24	2	_	JPM Claverhouse	High	+5%	0.79	-3	40	1
Dung	Jupiter UK Growth	High			-21		-3	Buy	JPM Mid Cap	High	+16%	0.49	24	75	3
Buy	Jupiter UK Special Situations	High	+7%	0.88		41			Lowland Investment Co	Very High	+6%	0.76	-12	48	-2
Buy	L & G Growth	Medium	+14%	0.52	33	31	8		Manchester & London	Very Low	+2%	0.02	10	-8	-5
	L & G UK 100 Index	Medium	+4%	0.97	4	26	-0	Buy	Merchants Trust	Very High	+10%	0.81	3	60	1
	L & G UK Equity Income	Very High	+5%	0.88	-1	42	1		Murray Income Trust	Medium	+6%	0.73	16	27	0
	L & G UK Index	Medium	+4%	0.95	8	30	1	Buy	Schroder Income & Grwth	Very High	+7%	0.82	3	33	-1
Buy	L & G UK Select Equity	Medium	+10%	0.70	19	36	5		Shires Income	High	+6%	0.79	10	34	-1
	L & G UK Spec Sits	Very High	+6%	0.87	-2	50	2	Buy	Strategic Equity Cap.	High	+17%	0.64	30	63	0
	Lazard UK Omega	High	+5%	0.90	5	34	-1		Value & Income Trust	Very High	+4%	0.48	-18		-3
_	Liontrust Income	Medium	+6%	0.90	11	24	0	UNIT	red Kingdom based Inves	stment T	RUSTS	- Spl	IT C	APIT	۹L
Buy	Liontrust Special Situations	Low	+8%	0.68	19	28	5	Buy	Rights & Issues	Very Low	+9%	0.34	13	45	5
	Liontrust UK Growth	Low	+3%	0.83	6	25	4								
	M & G Dividend	Medium	+5%	0.91	5	36	1		United	Kingad	om				
	M & G Index Tracker	Medium	+4%	0.93	7	30	0	1 - L -					-		
	M & G Recovery	Very High	+5%	0.81	-9	33	-4		à Nua				Ē		
Buy	M & G UK Select	Medium	+8%	0.81	20	25	2		᠂ᡊᢑᢛᡟᠫ᠋᠆᠋᠋᠆ᢆ᠆ᡫ᠆᠆ᠵᠵ᠊ᢣᡃ᠌				÷	750	0
	MFS Meridian UK Equity	Low	+3%	0.88	12	25	0	- : X	¥™™`N/ ጚ∷√¥VI	MM (*)		.www.	ŧ		
	Man GLG Undervalued Assets	Very High	+6%	0.86	-1	47	0	i#-	h <sub>u</sub> ;+h <sub>u</sub> ;+			Nanth -	÷	700	0
Buy	Marlborough Multi Cap Income	Medium	+7%	0.76	13	36	5	м	¥'		$-h\ell$		Ē		
	PUTM UK Equity	Medium	-0%	0.81	-10	21	-0						Ē.	650	0
	Royal London UK Equity Inc	Medium	+1%	0.86	-4	30	0			- M			ŧ		
	Royal London UK Equity	Medium	+5%	0.93	10	30	2	+			\uaf∹		÷	600	0
	Royal London UK FTSE4GOOD	Medium	+3%	0.95	7	27	-1			- 1P <sup>r</sup> -	יין ויי		E		
Buy	Royal London UK Growth Trust	Low	+7%	0.76	14	35	5						E	550	0
Buy	Royal London UK Opportunities	High	+12%	0.79	20	45	4						Ł	550	0
Buy	SJP Equity Income	Very High	+7%	0.76	-0	41	-3			1			Ł		
	SJP UK & General Progressive	Medium	+2%	0.80	0	17	-0	100	- loo 40						
	SJP UK Income	High	+4%	0.89	-3	29	0	201	6 2018 2019	2020	20	21			
Buy	SVM UK Growth	Medium	+14%	0.48	33	41	10								
Buy	SVM UK Opportunities	Very High	+15%	0.85	26	54	3		<u>UNITED KINGDC</u>	NVI SIVI	ALL	<u>=K (</u>	.05	2	
Buy	Santander Equity Income	Medium	+10%	0.66		28	-1		UNITED KINGDOM	BASED U	NIT TR	USTS			
Buy	Santander UK Growth	Medium	+11%	0.81	22	33	2		AXA Framlington UK Small Coys	Medium	+6%	0.71	48	60	4
-	Schroder Income	Very High	+6%	0.83	-2	50	0		Aberforth UK Small Coys	High	+2%	0.56	19	80	3
Buy	Schroder Recovery Income	Very High	+9%	0.79	5	58	0		Aegon UK Smaller Companies	Low	+4%	0.68	40	52	9
	Schroder UK Alpha Income	High	+2%	0.90	-3	29	-1		•	-					-
		0			-	-									

#### October 11, 2021.

Current Advice	Investment Fund	Risk Rating	Superi- ority Rating	Market Correla- tion	Perfe 36 mth	ormaı 12 mth	nce 3 mth	Current Advice	Investment Fund	Risk Rating	Superi- ority Rating	Market Correla- tion	Perfo 36 mth	orma 12 mth	nce 3 mth
	Allianz UK Mid-Cap	Medium	+0%	0.63	20	48	6		EdenTree European	High	+2%	0.88	16	29	-1
	Artemis UK Smaller Coys	Medium	-0%	0.53	20	67	5		Fidelity Euro Dynamic Gth	Low	+6%	0.75	40	12	3
Buy	Artemis US Smaller Coys	Low	+9%	0.63	53	41	4		Fidelity European	Low	+6%	0.86	35	22	2
	BG British Smaller Coys	Medium	+5%	0.64	32	42	4		Fidelity Index Europe	Medium	+6%	0.94	29	26	1
	BMO UK Mid-Cap	Medium	-5%	0.58	3	44	1	Buy	GAM Star Cont European	Low	+8%	0.77	46	32	5
	BMO UK Smaller Companies	Medium	+0%	0.59	23	48	4		HSBC European Growth	Very High	+2%	0.93	15	28	-4
	Blackrock UK Smaller Coys	Medium	+5%	0.64	39	57	6		HSBC Eurotrack 100	Medium	+5%	0.94	30	26	1
-	Dimensional UK Smaller Coys	Medium	-0%	0.63	25	52	5		Halifax European	Medium	+4%	0.95	22	24	0
Buy	Fidelity UK Smaller Companies	Medium	+7%	0.65	47	79	7		Invesco Euro Equity Inc (UK)	High	+2%	0.89	11	26	-0
	Halifax Smaller Companies	Medium	-2% +5%	0.61 0.63	16 45	46 58	4 7		Invesco Perp European Equity	Very High	+0% +6%	0.92 0.62	9 36	32 24	-0 7
Buy	Invesco UK Small Coys (UK) JPM UK Smaller Companies	Low Medium	+5%	0.66	45 54	53	6		JGF-Jupiter European Gth JOHCM Cont European	Very Low High	+0%	0.62	30 19	24 26	1
Duy	Janus Hend UK Small Coys	Medium	+5%	0.69	42	60	5		JOHCM European Select Value	High	-1%	0.88	1	25	-3
	Jupiter UK Small Cos	Medium	+4%	0.54	33	55	4		JPM Emerging Europe	Medium	+4%	0.78	35	29	5
	L & G UK Small Coys	Low	+1%	0.61	31	50	8		JPM Europe	Medium	+4%	0.93	26	28	1
	Lazard UK Smaller Companies	Medium	+2%	0.64	29	65	6		JPM European Dynamic	Medium	+5%	0.92	27	37	2
Buy	Liontrust UK Small Coys	Very Low	+7%	0.55	51	45	8		Janus Hend European Focus	Medium	+6%	0.93	35	25	-1
	M & G Smaller Companies	Medium	+4%	0.64	44	61	9		Janus Hend European Growth	Medium	+4%	0.91	24	24	3
Buy	Marlborough Nano Cap Gth	Medium	+11%	0.60	52	66	-1		Janus Hend European Sel Opps	Medium	+5%	0.92	34	25	0
	Marlborough Special Situations	Low	+6%	0.67	43	52	6		Jupiter Emerging European	Very High	+2%	0.80	27	37	5
Buy	Marlborough UK Micro Cap Gth	Low	+10%	0.57	61	64	7		Jupiter European	Very Low	+5%	0.64	34	24	7
Duri	Royal London UK Mid-Cap	Low	-0%	0.64	29	41	6	Duri	Jupiter European Income	Medium	+0%	0.91	12	20	2
Buy	Royal London UK Smaller Coys	Low Very Low	+7%	0.67	53 40	55 25	5 3	Buy	L & G European	Very Low Medium	+11%	0.29	43	21 26	3 1
	Schroder Small Cap Discovery Schroder UK Dynamic Sm Coys	Medium	+4% +5%	0.50 0.63	40 37	35 65	4		L & G European Index Lazard European Growth	Medium	+6% +5%	0.81 0.93	28 23	20 22	-0
	Schroder UK Smaller Coys	Medium	+6%	0.70	40	59	2	Buy	Liontrust European Growth	High	+10%	0.89	36	47	1
	Scot Wid UK Smaller Coys	Low	-1%	0.57	18	45	4	Buy	Liontrust Russia & Gtr Russia	Medium	+9%	0.72	58	32	9
Buy	T Rowe Price US Small Coys	Very Low	+11%	0.38	62	34	2		M & G European	Medium	+2%	0.88	15	26	1
	Threadneedle UK Mid 250	Medium	+0%	0.69	27	41	6		M & G European Index Tracker	Medium	+4%	0.93	27	25	1
	Threadneedle UK Smaller Cos	Low	+5%	0.63	48	50	5	Buy	MFS Meridian Cont European	Medium	+7%	0.85	43	29	3
	Unicorn UK Smaller Coys	Low	+4%	0.46	37	51	7		MFS Meridian European Research	Medium	+5%	0.85	34	26	2
	UNITED KINGDOM BASED L	ISTED IN	IVESTN	ient T	RUST	S			MFS Meridian US Value	Medium	+6%	0.80	29	35	2
	Aberforth Smaller Coys	Very High	+2%	0.43	14	89	-1	Buy	Man GLG Cont European Gth	Very Low	+8%	0.51	44	20	4
	Blackrock Smaller Coys	High	+5%	0.67	47	84	6	Buy	Marlborough European	High	+17%	0.76	65	53	1
-	Chelverton Growth Trust	Very Low	-2%	0.06	10	110	38	Buy	Marlborough US Multi-Cap New Capital Dynamic European	Very Low Medium	+7% +1%	0.27 0.82	42 17	13 25	1 2
Buy	Henderson Opportunities	Very High	+7%	0.54	29	65 70	1		PUTM European	Medium	+1%	0.82	16	25 18	-0
Buy	Henderson Smaller Cos JPM Smaller Coys	High Low	+6% +18%	0.61 0.20	39 84	78 55	0 7	Buy	Pictet Russian Equities	High	+9%	0.61	52	36	6
Duy	Montanaro UK Small Coys	High	+10%	0.20	40	56	8	,	Royal London European Gth	Medium	+5%	0.91	31	26	2
	SVM UK Emerging Fund	Very Low	+0%	0.19	-8	65	12		Royal London European Gth	Low	+4%	0.87	24	25	2
	Schroder UK Mid & Small	Very High	+4%	0.66	40	74	5		SJP Continental European	Medium	+1%	0.77	16	17	1
	Std Life UK Small Coys	Medium	+5%	0.56	44	44	7		SJP Greater European Prog.	Low	-1%	0.72	8	8	-1
	The Mercantile IT plc	Very High	-0%	0.75	30	66	4	Buy	SVM All Europe	Very High	+8%	0.91	31	45	3
								Buy	SVM Continental European	High	+15%	0.78	67	40	8
		<u>ROPE</u>							Schroder European Alpha Inc	High	-3%	0.88	-2	27	4
	AUSTRALIAN BAS	SED UNIT	TRUS	TS					Schroder European Alpha Plus Scot Wid Euro Select Gth	High Medium	+1% +6%	0.86 0.81	9 29	33 24	3 3
	BT Europe Growth	Medium	-4%	0.89	-3	19	-2		Scot Wid European Growth	Medium	+0 %	0.92	23	24	1
	Platinum Europe	Very High	-4%	0.80	-6	25	-5		T Rowe Price Cont Euro Equity	Low	+6%	0.88	39	24	1
	United Kingdom B	BASED U						Buy	Threadneedle Euro Growth	Medium	+7%	0.88	36	24	0
Buy	ASI Eastern European	High	+9%	0.79	57	38	8	Buy	Threadneedle Euro Sel Growth	Low	+9%	0.78	48	25	3
Buy	ASI Europe Equity	Low	+8%	0.73	43	24	5	Buy	Threadneedle Pan Euro Focus	Very Low	+10%	0.62	52	18	1
Buy	ASI Europe Ethical Equity Ret ASI Europe Growth Equity Ret	Medium Medium	+8% +5%	0.84 0.89	44 34	28 27	5 4		Vanguard FTSE Dev Europe Index	Medium	+4%	0.91	28	24	1
	ASI Europe Income Equity Ret	Medium	+3%	0.89	34 24	21	4		Vanguard SRI European Stock	Medium	+3%	0.94	24	26	1
Buy	Aberdeen Std European	Very Low	+4%	0.91	24 42	21	5		UNITED KINGDOM BASED L	ISTED IN		ient Ti	RUST	S	
Buy	Allianz Cont European	Low	+14%	0.70	65	34	6		3i Infrastructure	Very Low	+5%	0.31	31	12	6
Avoid	Allianz European Equity Income	Medium	-7%	0.93	-14	11	-3	Buy	Artemis Alpha	Very High	+12%	0.80	37	61	-0
	Artemis European Opportunities	Medium	+2%	0.86	19	23	3	Dung	Baring Emerging Europe	Very High	-1%	0.74	9	28	2
Buy	BG Europe	Very Low	+18%	0.53	82	29	5	Buy	Blackrock Greater Euro.	Medium High	+20%	0.78	95 26	55 41	9
	Baring Eastern Europe	Very High	+3%	0.77	31	34	5	Buy Buy	European Assets Henderson Eurotrust	High Medium	+7% +7%	0.69 0.70	26 33	41 20	8 0
	Baring European Growth	High	+2%	0.56	13	31	4	Duy	JPM European IT	Very High	-1%	0.82	-4	30	-0
_	Blackrock Cont European Income	Low	+5%	0.86	31	18	1	Buy	JPM Russia	Very High	+8%	0.69	57	35	11
Buy	Blackrock Cont'l Europe	Low	+17%	0.71	79 20	42	8	-							
Buy	Blackrock European Absolute Blackrock European Dynamic	Very Low Low	+0% +15%	0.00 0.78	20 71	4 43	4 6								
Duy	Capital European Gth & Inc	Medium	+15%	0.78	16	43 27	3								
					-		-								

(Continued on Page 8)

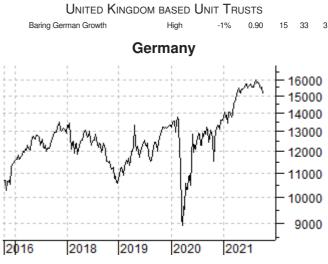


Current Advice	Investment Fund	Risk Rating	Superi- ority Rating	Market Correla- tion	36	3

#### EUROPE SMALLER COS UNITED KINGDOM BASED UNIT TRUSTS

UNITED KINGDOM BASED UNIT TRUSTS											
Buy	ASI European Smaller Coys	Medium	+13%	0.65	55	38	8				
Buy	Invesco Perp Euro Smaller Cos	High	+9%	0.84	29	46	2				
Buy	JPM Europe Smaller Companies	High	+10%	0.81	41	35	7				
Buy	Janus Hend European Small Cos	High	+16%	0.84	58	43	2				
	Jupiter Euro Spec Sits	Low	+5%	0.77	32	24	6				
Buy	Lazard European Smaller Coys	High	+9%	0.82	38	48	6				
Buy	Schroder Euro Small Coys	High	+8%	0.80	30	41	5				
Buy	T Rowe Price European Small Co	Low	+11%	0.57	41	34	6				
Buy	Threadneedle Euro Small Cos	Low	+10%	0.64	47	31	7				
	UNITED KINGDOM BASED L	isted In	VESTM	ent T	RUST	S					
Buy	Fidelity Euro V.	Medium	+7%	0.84	35	25	3				
Buy	JPM Euro Small Coys	Very High	+9%	0.72	31	39	9				
Buy	Montanaro European SC	High	+26%	0.42	118	53	23				
Buy	TR European	Very High	+16%	0.82	45	56	-3				

#### <u>GERMANY</u>



### Next Issue:

The next issue of *International Investor* will be emailed in four weeks time on <u>Monday November 8, 2021</u>. The print version will be delivered later that week, depending upon printing and postal delivery times.

INTERNATIONAL INVESTOR is published 12 times per year by Securities Research Company Ltd, 3/47 Boyce Ave, Mt Roskill, Auckland. Subscribe online at <a href="http://www.stockmarket.co.nz">www.stockmarket.co.nz</a> or email james@stockmarket.co.nz.

Readers are advised that they should not assume that every recommendation made in the future will be profitable or equal the performance of recommendations made in the past. The entire contents are copyright. Reproduction in whole or part is strictly forbidden.